

J. Plasma Phys. (2025), vol. 91, E28 © The Author(s), 2025. Published by Cambridge University Press

This is an Open Access article, distributed under the terms of the Creative Commons Attribution licence (http://creativecommons.org/licenses/by/4.0/), which permits unrestricted re-use, distribution and reproduction, provided the original article is properly cited.

doi:10.1017/S0022377824001739

Collisionless zonal-flow dynamics in quasisymmetric stellarators

Hongxuan Zhu¹⁰¹,†, Z. Lin² and A. Bhattacharjee¹

(Received 5 August 2024; revised 15 December 2024; accepted 18 December 2024)

The linear collisionless plasma response to a zonal-density perturbation in quasisymmetric stellarators is studied, including the geodesic-acoustic-mode oscillations and the Rosenbluth–Hinton residual flow. While the geodesic-acoustic-mode oscillations in quasiaxisymmetric configurations are similar to tokamaks, they become non-existent in quasi-helically symmetric configurations when the effective safety factor in helical-angle coordinates is small. Compared with concentric-circular tokamaks, the Rosenbluth–Hinton residual is also found to be multiplied by a geometric factor $\mathcal C$ that arises from the flux-surface-averaged classical polarization. Using the near-axis-expansion framework, we derive an analytic expression for $\mathcal C$, which varies significantly among different configurations. These analytic results are compared with numerical simulation results from the global gyrokinetic particle-in-cell code GTC, and good agreement with the theoretical Rosenbluth–Hinton residual level is achieved when the quasisymmetry error is small enough.

Key words: fusion plasma, plasma waves, plasma confinement

1. Introduction

In axisymmetric magnetic confinement fusion devices, zonal flows are poloidal $E \times B$ flows which are toroidally symmetric but vary in the radial direction (E is the electric field and B is the magnetic field). Electrostatic zonal flows (Lin et al. 1998; Dimits et al. 2000; Diamond et al. 2005) (and their electromagnetic counterparts called 'zonal structures'; Zonca et al. 2015; Dong et al. 2019; Zocco et al. 2023) have been widely studied due to their role in regulating drift-wave turbulent transport. Since the poloidal direction is not a symmetry direction in tokamaks, poloidal flows are expected to generate geodesic-acoustic-mode (GAM) oscillations (Winsor, Johnson & Dawson 1968), which are subject to collisionless Landau damping (Conway, Smolyakov & Ido 2021). However, Rosenbluth and Hinton (RH) found that the zero-frequency branch of the zonal flow, where the divergence of the poloidal flow is balanced by the divergence of the parallel flow, does not experience collisionless Landau damping, so it can continuously grow

† Email address for correspondence: hongxuan@princeton.edu

¹Department of Astrophysical Sciences, Princeton University, Princeton, NJ 08544, USA

²Department of Physics and Astronomy, University of California, Irvine, CA 92697, USA

while being driven by external source terms (Rosenbluth & Hinton 1998). Supposing the source term is axisymmetric, the zero-frequency zonal-flow response is shielded by neoclassical polarization and reduced by a factor $1/(1+1.6q^2\epsilon^{-1/2})$, where q is the safety factor and ϵ is the inverse aspect ratio. This factor is known as the RH residual-flow level, which is important because the residual zonal flow can fully suppress turbulence near the linear instability threshold, which is known as the Dimits shift (Dimits *et al.* 2000). The RH residual flow has also been widely simulated to test the validity and accuracy of gyrokinetic simulations (Ye *et al.* 2016; Moritaka *et al.* 2019).

Collisionless zonal-flow dynamics has also been studied in stellarators in the context of existing experimental devices such as LHD, W7-X, HSX and TJ-II (Sugama & Watanabe 2006b; Mishchenko, Helander & Könies 2008; Helander et al. 2011; Xanthopoulos et al. 2011; Sánchez et al. 2013; Monreal et al. 2016, 2017; Nicolau et al. 2021; Smoniewski et al. 2021). It was found that, after the initial GAM oscillations, zonal flows also experience slowly damped oscillations due to radially unconfined trapped particles. The RH level has been derived using both the gyrokinetic and the drift-kinetic formulation, which is written as a velocity-space integral. However, due to the complicated stellarator geometry, numerical calculation is usually required to evaluate the RH residual level.

In quasisymmetric (QS) stellarators (Boozer 1983; Nührenberg & Zille 1988; Rodriguez, Helander & Bhattacharjee 2020), the magnitude of the magnetic-field vector **B**, which lies on flux surfaces, can be expressed as $|\mathbf{B}| = B(\psi, M\theta - N\varphi)$, where ψ is the flux-surface label (defined as the toroidal magnetic flux divided by 2π in this paper), θ and φ are the poloidal and toroidal angles in Boozer coordinates (Boozer 1982) and M and N are constant integers. This includes both quasi-axisymmetric (QA) devices where $M \neq 0$ and N = 0, and quasi-helically (QH) symmetric devices where $M \neq 0$ and $N \neq 0$. (The quasi-poloidally symmetric devices with M=0 are not considered in this paper.) Since the drift-kinetic gyrocentre motion in QS stellarators is isomorphic to tokamaks in Boozer coordinates, the collisionless zonal-flow dynamics is expected to be also very similar. However, zonal flows in stellarators can still have geometry-specific properties. For example, a recent study pointed out that, due to the small effective safety factor, a higher level of RH residual flow can be achieved in OH stellarators (Plunk & Helander 2024) than tokamaks. With the progress in stellarator optimization, QS configurations with great accuracy have been designed (Landreman & Paul 2022), so the collisional neoclassical transport can be lowered to a level similar to tokamaks, and turbulent transport will be the dominant mechanism controlling confinement times (Guttenfelder et al. 2008; Beurskens et al. 2021). Since zonal flows often play a crucial role in regulating turbulent transport, we aim to make analytic progress in understanding zonal flows in QS stellarators, which is made easier due to the isomorphism in gyrocentre motion with tokamaks, when expressed in Boozer coordinates.

Here, we explore the collisionless zonal-flow dynamics in QS stellarators, including the GAM oscillation frequency and the RH residual-flow level. The effects from gyroaveraging are not considered in this study, assuming the radial wavelength of zonal flows is much larger than the ion gyroradius. We also assume the adiabatic-electron model since electrons have zero bounce-averaged radial drift in QS stellarators (Mishchenko *et al.* 2008), but note that effects from kinetic electrons can be important for non-QS stellarators (Monreal *et al.* 2016; Nicolau *et al.* 2021). It is found that, while the GAM oscillations in QA stellarators are similar to tokamaks, they become non-existent in QH stellarators when the effective safety factor in helical-angle coordinates is small. Compared with concentric-circular tokamaks, the RH residual is also found to be multiplied by a geometric factor C that arises from the flux-surface-averaged classical polarization $\langle n_i m_i | \nabla \psi |^2 / B^2 \rangle$, where n_i is the ion density and m_i is the ion mass. An analytical expression of C is

obtained using the near-axis-expansion (NAE) framework (Garren & Boozer 1991a,b; Landreman, Sengupta & Plunk 2019; Landreman & Sengupta 2019; Jorge, Sengupta & Landreman 2020; Rodriguez, Sengupta & Bhattacharjee 2022; Rodríguez, Sengupta & Bhattacharjee 2023), which varies significantly among different configurations. Note that similar modification in the RH level has been found in tokamaks, which is mainly due to the flux-surface elongation (Xiao & Catto 2006). However, the elongation is limited by the vertical stability, so that typically $\mathcal{C} \lesssim 2.5$ (Humphreys *et al.* 2009; Lee *et al.* 2015). Here, a larger \mathcal{C} (and the RH level) can be achieved for QA stellarators, provided that they are not subject to the vertical stability. Meanwhile, we found that $\mathcal{C} < 1$ for QH stellarators, but the RH level is still enhanced due to the small effective safety factor (Plunk & Helander 2024).

These analytic results are compared with numerical results from the global gyrokinetic particle-in-cell code GTC. We simulate zonal flows in first-order and second-order NAE configurations, as well as the 'precise QA' and 'precise QH' configurations reported in Landreman & Paul (2022). While the GAM physics is reasonably predicted by the theory, we found that, for the RH residual level, good agreement between analytical and numerical results is achieved only when the amplitude of the QS-breaking magnetic-field component is small enough. As the next step of this research, we will study how the geometric factor $\mathcal C$ affects the nonlinear interactions between zonal flows and turbulence in QS stellarators.

The rest of the paper is organized as follows. In § 2, we present our results on the RH level and the GAM frequency. In § 3, we present numerical simulation results. Conclusions and discussions are given in § 4.

2. Theory of collisionless zonal-flow dynamics

2.1. Calculation of Rosenbluth-Hinton residual flow in Boozer coordinates

Consider the time evolution of a zonal electrostatic potential $\Phi(\psi,t)$ and its associated radial electric field $E_r = -\partial_\psi \Phi | \nabla \psi |$. The RH residual flow can be understood from the conservation of toroidal angular momentum, where 'toroidal' refers to the symmetric direction of the magnetic field (Sengupta & Hassam 2018). In an electrostatic gyrokinetic plasma, toroidal angular momentum consists of the $E \times B$ -flow part $\mathcal{L}_{E\times B}$ and the parallel-flow part \mathcal{L}_{\parallel} (Scott & Smirnov 2010; Brizard & Tronko 2011; Stoltzfus-Dueck & Scott 2017; Zhu *et al.* 2024). The $E \times B$ part is defined as $\mathcal{L}_{E\times B} = -\iota \langle P \cdot \nabla \psi \rangle$, where ι is the rotational transform, $\langle \cdots \rangle$ is the flux-surface average and the classical polarization P is obtained from $\nabla \cdot P = e(Z_i \delta n_i - \delta n_e)$. We have assumed a single gyrocentre ion species with mass m_i , charge number Z_i , density $n_i = n_{i0} + \delta n_i$ and temperature $T_i = T_{i0}$, while electrons are assumed adiabatic so their density perturbation can be written as $\delta n_e = n_{e0}e(\Phi - \langle \Phi \rangle)/T_e$, where e is the elementary charge. Neglecting effects from gyroaveraging, we obtain $P = -n_{i0}m_i\nabla_\perp \Phi/eB^2$ from quasineutrality (see (2.26a,b) below), so that

$$\mathcal{L}_{E \times B} = \iota \Lambda_0 \partial_{\psi} \Phi, \quad \Lambda_0 = n_{i0} m_i \langle |\nabla \psi|^2 / B^2 \rangle.$$
 (2.1*a,b*)

The parallel-flow part is defined as $\mathcal{L}_{\parallel} = \int dv f_i m_i v_{\parallel} \hat{\boldsymbol{b}} \cdot \partial r / \partial \varphi$, where v_{\parallel} is the parallel velocity, $\hat{\boldsymbol{b}} = \boldsymbol{B}/B$, $f_i(\boldsymbol{r}, \boldsymbol{v}, t)$ is the gyrocentre ion distribution and we have neglected the electron contribution. Assuming Φ evolves in time slowly compared with the trapped-ion motion, \mathcal{L}_{\parallel} can be solved as the neoclassical plasma response to E_r (Rosenbluth & Hinton 1998; Xiao & Catto 2006; Mishchenko *et al.* 2008). We obtain

$$\mathcal{L}_{\parallel} = \iota \Lambda_1 \partial_{\nu} \Phi, \tag{2.2}$$

where Λ_1 is given by (2.7) below. Assuming that a zonal-density perturbation is applied to the plasma at t=0 such that E_r is established without parallel flow, then the plasma response will lead to GAM oscillations as well as the generation of parallel flow. For the linear zonal-flow dynamics where the perturbation is small, radial momentum transport (which is nonlinear) can be neglected, so that the toroidal angular momentum is conserved at each flux surface, $\Lambda_0 \partial_\psi \Phi(\psi, t=0) = (\Lambda_1 + \Lambda_0) \partial_\psi \Phi(\psi, t=\infty)$, from which we obtain the RH residual level as

$$\frac{E_r(t=\infty)}{E_r(t=0)} = \frac{1}{1 + \Lambda_1/\Lambda_0}.$$
 (2.3)

Therefore, to evaluate the RH residual level in QS stellarator configurations, we need to quantitatively calculate Λ_1 and Λ_0 .

A general expression for Λ_1 has been derived by Mishchenko *et al.* (2008) using the Boozer-coordinate representation, where the magnetic field can be written as

$$\mathbf{B} = \nabla \psi \times \nabla \theta + \iota \nabla \varphi \times \nabla \psi = G \nabla \varphi + I \nabla \theta + \delta \nabla \psi, \tag{2.4}$$

where G, I and δ are the covariant components of B. To study both QA and QH configurations, we use a helical angle $\vartheta = \theta - N\varphi$ as the independent coordinate, where N is the toroidal mode number of B, so that the magnetic-field strength depends on ϑ but not φ . Then

$$B = \nabla \psi \times \nabla \vartheta + \iota_N \nabla \varphi \times \nabla \psi = G_N \nabla \varphi + I \nabla \vartheta + \delta \nabla \psi, \tag{2.5}$$

where $\iota_N=\iota-N$ and $G_N=G+NI$. Therefore, for QH configurations with $|N|\gg |\iota|$, the effective rotational transform $|\iota_N|$ can be much larger than $|\iota|$ in helical-angle coordinates. We describe charged-particle gyrocentre orbits using their energy $\mathcal E$ and pitch-angle variable $\lambda=\mu/\mathcal E$, where μ is the magnetic moment. In QS stellarators, gyrocentre orbits include passing orbits $\mathcal E>\mu B_{\max}$ and trapped orbits where $\mathcal E\leq \mu B_{\max}$, and we can define the flux-surface average $\langle \cdot \cdot \cdot \rangle$ and the bounce average $\overline{\cdot \cdot \cdot}$ as

$$\langle f \rangle = \frac{\int d\vartheta \, d\varphi \sqrt{g} f}{\int d\vartheta \, d\varphi \sqrt{g}}, \quad \bar{f} = \frac{\int d\vartheta \, d\varphi f B \sqrt{g} / v_{\parallel}}{\int d\vartheta \, d\varphi B \sqrt{g} / v_{\parallel}}, \quad \sqrt{g} = \frac{G_N + \iota_N I}{B^2}, \quad (2.6a-c)$$

where $v_{\parallel} = \pm \sqrt{2(\mathcal{E} - \mu B)/m_i}$ is the parallel velocity and $\sqrt{g} = (\nabla \psi \times \nabla \vartheta \cdot \nabla \varphi)^{-1}$ is the Jacobian. For the bounce average, the integration is from $\vartheta = 0$ to $\vartheta = 2\pi$ for passing particles, and back and forth between bounce points for trapped particles. Then, Mishchenko *et al.* (2008) obtained

$$\Lambda_{1} = 4\pi \int d\nu d\lambda \frac{Z_{i}^{2} e^{2} f_{i0}^{2}}{T_{i0}} v^{3} \left[\left\langle \frac{B}{|v_{\parallel}|} \tilde{G}^{2} \right\rangle - \left\langle \frac{B}{|v_{\parallel}|} \right\rangle^{-1} \left\langle \frac{B}{|v_{\parallel}|} \tilde{G} \right\rangle^{2} \right]. \tag{2.7}$$

Here, $v = \sqrt{2\mathcal{E}/m_i}$, $\rho_i = \sqrt{T_i m_i}/Z_i eB$ is the gyroradius at thermal velocity, f_{i0} is the Maxwellian distribution function and the integration is only over the passing-orbit velocity space. Also, \tilde{G} is the solution of

$$v_{\parallel}\hat{\boldsymbol{b}}\cdot\nabla\tilde{G} = \boldsymbol{v}_{\mathrm{d}}\cdot\nabla\psi, \quad \boldsymbol{v}_{\mathrm{d}} = \rho_{\parallel}\nabla\times(v_{\parallel}\hat{\boldsymbol{b}}), \quad \rho_{\parallel} = m_{\mathrm{i}}v_{\parallel}/Z_{\mathrm{i}}eB.$$
 (2.8*a-c*)

Note that we have simplified (2.7) compared with Mishchenko *et al.* (2008) assuming that the bounce-averaged radial drift velocity is zero, $\overline{v_d \cdot \nabla \psi} = 0$.

We can further carry out the calculation of Λ_1 for QS magnetic fields where B does not depend on φ , so that

$$v_{\parallel} \hat{\boldsymbol{b}} \cdot \nabla = \frac{\iota_{N} v_{\parallel}}{B \sqrt{g}} \partial_{\vartheta}, \quad \boldsymbol{v}_{d} \cdot \nabla \psi = \frac{G_{N} v_{\parallel}}{B \sqrt{g}} \partial_{\vartheta} \rho_{\parallel}, \tag{2.9a,b}$$

so that $\tilde{G} = G_N \rho_{\parallel} / \iota_N$. Using the relation $\langle B / | v_{\parallel} | \rangle^{-1} = \overline{|v_{\parallel}|/B}$ for passing orbits, we obtain

$$\Lambda_1 = 4\pi G_N^2 q_N^2 \int d\mathcal{E} d\lambda \, \mathcal{E} \partial_{\mathcal{E}} f_{i0} \left\langle \overline{\left(\frac{|v_{\parallel}|}{B}\right)} - \left(\frac{|v_{\parallel}|}{B}\right) \right\rangle, \tag{2.10}$$

where $q_N = \iota_N^{-1}$ is the effective safety factor. Since the particle motion in QS stellarators is isomorphic to tokamaks in Boozer coordinates (Boozer 1983), the velocity-space integration can be calculated following the existing literature (Rosenbluth & Hinton 1998; Xiao & Catto 2006). Writing the magnetic-field strength as $B = B_0[1 + \epsilon \cos \vartheta + O(\epsilon^2)]$, where $\epsilon \ll 1$ is a small parameter, Λ_1 is given by

$$\Lambda_1 = \frac{m_i n_{i0} q_N^2 G_N^2}{B_0^2} \left[1.6 \epsilon^{3/2} + O(\epsilon^2) \right]. \tag{2.11}$$

The evaluation of Λ_0 , however, depends on the geometry. In a large-aspect-ratio concentric-circular tokamak with major radius R_0 , $G = B_0 R_0$ and $\psi \approx B_0 r^2/2$, where $r = \epsilon R_0$ is the radius of the flux surface, we have $\Lambda_0 = n_{i0} m_i r^2$ and $\Lambda_1/\Lambda_0 = 1.6 q^2 \epsilon^{-1/2} + O(\epsilon^0)$, which is the well-known RH result in tokamaks. In QS stellarators, however, $|\nabla \psi|$ varies significantly on a flux surface, so that the evaluation of Λ_0 is non-trivial and depends on the geometry. In the following, we use the NAE framework to derive an analytic expression for Λ_0 .

2.2. Calculation of Λ_0 from the near-axis expansion theory

The NAE framework provides a systematic approach to constructing QS stellarator configurations. Given a prescribed set of parameters, QS configurations can be generated using NAE expansions up to second order in ϵ (more details on the accuracy of the model can be found in § 3 below). However, since the RH residual is predicted accurately to the lowest order in ϵ , we focus on parameters required to construct first-order QS configurations. Also, only vacuum fields are considered in the following because I does affect B to first order in ϵ . Then, five quantities appear in the calculation of Λ_0 and the RH residual, including three from the axis shape $r_0(\varphi)$, and another two quantities $\bar{\eta}$ and $\sigma(\varphi)$, which determine the flux-surface shaping and rotational transform. In particular, $\sigma(0) = 0$ for first-order configurations that possess stellarator symmetry (provided the axis also possesses such symmetry), and $\sigma(0) \neq 0$ for those which do not. Here, stellarator symmetry refers to a property of B that $(B_R, B_z, B_{\phi}) \rightarrow (-B_R, B_z, B_{\phi})$ under $(R, z, \phi) \rightarrow (R, -z, -\phi)$ with respect to a reference point (chosen to be $z = \phi = 0$) in cylindrical coordinates. Correspondingly, if $(R(\phi), z(\phi))$ is a field line then $(R(-\phi), -z(-\phi))$ is also a field line, including the axis (Dewar & Hudson 1998).

Given a magnetic axis $\mathbf{r}_0(\varphi)$, we can calculate its arc length $l(\varphi) = \int |\mathrm{d}\mathbf{r}_0/\mathrm{d}\varphi|\mathrm{d}\varphi$, curvature $\kappa(\varphi)$ and torsion $\tau(\varphi)$. We can also define orthonormal vectors along the axis, which are the tangent vector $\hat{\mathbf{t}}(\varphi)$, the normal vector $\hat{\mathbf{n}}(\varphi)$ and the binormal vector $\hat{\mathbf{b}}(\varphi)$. These quantities are obtained through the following relations (Mercier 1964;

Landreman & Sengupta 2019):

$$\hat{t} = \frac{\mathrm{d}r_0}{\mathrm{d}l}, \quad \kappa \hat{n} = \frac{\mathrm{d}\hat{t}}{\mathrm{d}l}, \quad \hat{\mathbf{b}} = \hat{t} \times \hat{n}, \quad \tau \hat{n} = -\frac{\mathrm{d}\hat{\mathbf{b}}}{\mathrm{d}l},$$
 (2.12*a*-*d*)

where $d/dl = (dl/d\varphi)^{-1}d/d\varphi$. Specifically, we obtain \hat{t} from the first equation (which by definition satisfies $|\hat{t}| = 1$), κ and \hat{n} from the second equation assuming $\kappa > 0$ and $|\hat{n}| = 1$, \hat{b} from the third equation and τ from the last equation. This procedure can be carried out when κ does not vanish anywhere, which applies to the QA and QH configurations (Landreman & Sengupta 2018). For first-order vacuum QS configurations, the magnetic fields are given by

$$B = G_0 \nabla \varphi, \quad G_0 = B_0 R_0, \quad R_0 = l(\varphi = 2\pi)/2\pi,$$
 (2.13*a-c*)

where B_0 is the value of the magnetic field on the axis and $2\pi R_0$ measures the total length of the axis. Also, the Boozer toroidal angle φ is defined such that $\mathrm{d}l/\mathrm{d}\varphi$ is a constant, namely,

$$\varphi = l/R_0. \tag{2.14}$$

The corresponding equilibria are represented as

$$\mathbf{r}(\psi, \vartheta, \varphi) = \mathbf{r}_0(\varphi) + \epsilon \left[\frac{1}{\kappa} \cos \vartheta \, \hat{\mathbf{n}}(\varphi) + \frac{\kappa}{\bar{\eta}^2} (\sin \vartheta + \sigma \cos \vartheta) \, \hat{\mathbf{b}}(\varphi) \right] + O(\epsilon^2). \tag{2.15}$$

Here, $\epsilon = \bar{\eta}\sqrt{2\psi/B_0}$, where $\bar{\eta}$ is a constant in the model that describes the variation of B along the flux surface; $\sigma = \sigma(\varphi)$ is the solution of the Riccati equation

$$\frac{\mathrm{d}\sigma}{\mathrm{d}\varphi} + (\iota_0 - N)\left(1 + \sigma^2 + \frac{\bar{\eta}^4}{\kappa^4}\right) + \frac{2G_0\bar{\eta}^2\tau}{B_0\kappa^2} = 0,\tag{2.16}$$

where the on-axis rotational transform ι_0 is found together with the solution $\sigma(\varphi)$ that satisfies the periodic boundary condition in φ . From (2.15), flux surfaces with constant ψ are rotating ellipses, which are characterized by their elongation $\tan \zeta$ and tilt angle Θ with respect to \hat{n} . These two quantities can be obtained from (Rodríguez 2023)

$$\sin(2\zeta) = \frac{2\bar{\eta}^2/\kappa^2}{1 + \sigma^2 + \bar{\eta}^4/\kappa^4}, \quad \tan(2\Theta) = \frac{-2\sigma\bar{\eta}^2/\kappa^2}{1 + \sigma^2 - \bar{\eta}^4/\kappa^4}.$$
 (2.17*a,b*)

(Note that Θ is a geometric poloidal angle measured in configuration space, which is not the same as ϑ .) Therefore, the flux-surface shape is determined by both $\bar{\eta}$ and $\sigma(\varphi)$, and $\sigma(0) = 0$ for configurations that also possess stellarator symmetry.

Given a NAE configuration described above, we calculate Λ_0 as follows. Using the relation

$$\nabla \psi = \frac{1}{\sqrt{g}} \frac{\partial \mathbf{r}}{\partial \vartheta} \times \frac{\partial \mathbf{r}}{\partial \varphi},\tag{2.18}$$

and

$$\frac{\partial \mathbf{r}}{\partial \vartheta} = -\frac{\epsilon}{\kappa} \sin \vartheta \,\hat{\mathbf{n}} + \frac{\epsilon \kappa}{\bar{\eta}^2} (\cos \vartheta - \sigma \sin \vartheta) \hat{\mathbf{b}} + O(\epsilon^2), \quad \frac{\partial \mathbf{r}}{\partial \varphi} = R_0 \hat{\mathbf{t}} + O(\epsilon), \quad (2.19a,b)$$

we have (to the lowest order in ϵ) (Jorge & Landreman 2021)

$$\frac{|\nabla \psi|^2}{B^2} = \frac{1}{B^2} \left| \frac{1}{\sqrt{g}} \frac{\partial \mathbf{r}}{\partial \vartheta} \times \frac{\partial \mathbf{r}}{\partial \varphi} \right|^2 = \frac{\epsilon^2}{\bar{\eta}^2} \left[\frac{\bar{\eta}^2}{\kappa^2} \sin^2 \vartheta + \frac{\kappa^2}{\bar{\eta}^2} (\cos \vartheta - \sigma \sin \vartheta)^2 \right], \quad (2.20)$$

and obtain

$$\Lambda_0 = m_i n_i \left\langle \frac{|\nabla \psi|^2}{B^2} \right\rangle = \frac{m_i n_i \epsilon^2}{\bar{\eta}^2} \int \frac{1}{2} \left[\frac{\bar{\eta}^2}{\kappa^2} + \frac{\kappa^2}{\bar{\eta}^2} (1 + \sigma^2) \right] \frac{\mathrm{d}\varphi}{2\pi}. \tag{2.21}$$

The RH residual is then calculated as

$$\frac{1}{1 + \Lambda_1/\Lambda_0} = \frac{1}{1 + 1.6q_N^2 \epsilon^{-1/2}/\mathcal{C} + O(\epsilon^0)}.$$
 (2.22)

Compared with concentric-circular tokamaks with the same ϵ and q, the RH residual in QS stellarators is modified by a geometric factor C, which is given by

$$C = \frac{1}{(\bar{\eta}R_0)^2} \int_0^{2\pi} \frac{1}{2} \left[\frac{\bar{\eta}^2}{\kappa^2} + \frac{\kappa^2}{\bar{\eta}^2} (1 + \sigma^2) \right] \frac{\mathrm{d}\varphi}{2\pi}.$$
 (2.23)

The expected result $\mathcal{C}=1$ for concentric-circular tokamaks can be recovered with $\bar{\eta}=\kappa=R_0^{-1}$ and $\sigma=0$. (Note that, for tokamaks, a non-zero on-axis current density should be included in the first-order NAE equations in order to have non-zero rotational transform.) For stellarator configurations with $\bar{\eta}\neq\kappa$ and $\sigma\neq0$, we have $\bar{\eta}^2/\kappa^2+\kappa^2(1+\sigma^2)/\bar{\eta}^2>2\sqrt{1+\sigma^2}>2$ so that the integral is always larger than one, leading to possible enhancement of the RH residual. The denominator $(\bar{\eta}R_0)^2$, however, depends on the configuration. Although $\bar{\eta}$ is a free parameter in the NAE theory, it is often chosen to maximize ι_0 while approximately minimizing the flux-surface elongation at the same time (Rodríguez *et al.* 2023). For the precise QA configuration studied in § 3, we found that $(\bar{\eta}R_0)^2<1$ and $\mathcal{C}>1$, leading to enhanced RH residual. For precise QH configuration, $(\bar{\eta}R_0)^2>1$ and $\mathcal{C}<1$, but the RH residual is still much larger due to the small effective safety factor $|q_N|=|\iota_0-N|^{-1}$ (Plunk & Helander 2024). Also note that $\sigma(0)$ is often chosen to be zero so that the configuration possesses stellarator symmetry. From (2.23), it appears that non-stellarator symmetric configurations with non-zero $\sigma(0)$ could lead to larger $(1+\sigma^2)$ and hence larger RH residual. However, (2.16) indicates that (ι_0-N) scales inversely with $(1+\sigma^2)$ at large σ due to the periodic boundary condition in φ , so that the residual level does not necessarily increase with increasing $\sigma(0)$.

2.3. Geodesic acoustic modes in quasisymmetric stellarators

For numerical verification of the RH residual flow in a gyrokinetic code, one often initiates the simulation with a radially sinusoidal ion gyrocentre density perturbation and observe the time evolution of the corresponding radial electric field E_r . For these simulations, E_r exhibits damped GAM oscillations at the beginning and reaches the stationary RH residual at the end. Since GAM oscillations are always present, it is also of interest to understand the GAM frequencies and damping rates. In tokamaks, the elongation is found to affect both the RH residual level (Xiao & Catto 2006) and the GAM frequency (Gao 2010). Here, for QS stellarators, we expect the geometric factor C to play a similar role. In the drift-kinetic regime, a comprehensive analytic derivation of the GAM frequency in circular tokamak geometry has been given by Sugama & Watanabe (2006a, 2008), Gao et al. (2008) and Dorf et al. (2013). Here, we present an outline of the derivation from Sugama

& Watanabe (2006a), which is slightly modified due to the QS stellarator geometry, as well as simplified assuming $\Phi = \langle \Phi \rangle$ for reasons discussed below. Under the radially local approximation, we write the ion gyrocentre distribution function as $f_{i0} + \text{Re}(\delta f \exp(ik_{\psi}\psi))$ and the potential as $\text{Re}(\Phi \exp(ik_{\psi}\psi))$, where k_{ψ} is the wavenumber in ψ . Neglecting the gyroaveraging operator, the linearized gyrokinetic equation for ions is written as

$$\left(\frac{\partial}{\partial t} + v_{\parallel} \hat{\boldsymbol{b}} \cdot \nabla + i\omega_{d}\right) \delta f = -(v_{\parallel} \hat{\boldsymbol{b}} \cdot \nabla + i\omega_{d}) f_{i0} \frac{e\boldsymbol{\Phi}}{T_{i0}}, \tag{2.24}$$

where $\omega_{\rm d}=k_{\psi} v_{\rm d}\cdot \nabla \psi$ is the drift frequency and $\hat{b}=B/B$. Note that, here, μ and v_{\parallel} are treated as the independent velocity-space variables, namely, v_{\parallel} no longer depends on spatial variables. This simplification is made assuming the GAM frequency $\sim v_{\rm ti}/R_0$ is much larger than the ion transit frequency $\sim v_{\rm ti}/qR_0$ (Dorf *et al.* 2013). This assumption is justified for tokamaks with q>1, where the existing GAM theories have been developed and tested. For QS stellarators, this criterion will be replaced by $q_N/\sqrt{C}>1$, as discussed below. For vacuum fields, $\sqrt{g}=G_N/B^2$, $G_N=G_0=B_0R_0$ and $B=B_0[1+\epsilon\cos\vartheta+O(\epsilon^2)]$, we have

$$v_{\parallel}\hat{\boldsymbol{b}}\cdot\nabla\approx\frac{v_{\parallel}}{R_{0}q_{N}}\partial_{\vartheta},\quad\omega_{\mathrm{d}}\approx\frac{v_{\parallel}}{R_{0}q_{N}}k_{\psi}\delta_{\psi}\sin\vartheta,$$
 (2.25*a*,*b*)

where $\delta_{\psi} = \epsilon B_0 R_0 q_N (\rho_{\parallel} + \mu/Z_i e v_{\parallel})$ represents the neoclassical finite-orbit-width effects and the toroidal derivative ∂_{φ} has been omitted for the zonal-flow dynamics. The potential Φ is solved from the long-wavelength limit of the gyrokinetic Poisson equation (quasineutrality condition)

$$\nabla_{\perp} \cdot \left(\frac{n_{i0} m_i}{e B^2} \nabla_{\perp} \Phi \right) = -(\delta \bar{n}_i - \delta n_e), \quad \delta n_e = \frac{e(\Phi - \langle \Phi \rangle)}{T_{e0}}. \tag{2.26a,b}$$

Here, $\delta \bar{n}_i$ is a gyroaveraged version of δn_i and will be approximated by the latter in the following. For concentric-circular tokamaks, one can Fourier decompose in ϑ , $\delta f = \sum_m \delta f_m e^{im\vartheta}$ and $\Phi = \sum_m \Phi_m e^{im\vartheta}$, and obtain the following results:

$$\frac{\delta n_0}{n_{i0}} = \langle (k_{\psi} \rho_{\psi})^2 \rangle \frac{e\Phi_0}{T_{i0}}, \quad \frac{\delta n_m}{n_{i0}} = \frac{e\Phi_m}{T_{e0}} \quad \text{for } m \neq 0,$$
 (2.27*a*,*b*)

where $\delta n_m = \int \mathrm{d}^3 v \, \delta f_m$ and $\rho_\psi = \rho_\mathrm{i} |\nabla \psi|$, with $\rho_\mathrm{i} = \sqrt{m_\mathrm{i} T_\mathrm{i0}}/Z_\mathrm{i} e B$ the ion gyroradius. For QS stellarators, however, $|\nabla \psi|^2/B^2$ varies significantly with ϑ and φ (2.20), so that different poloidal and toroidal Fourier harmonics are coupled. While the solution for the zonal part $\langle \Phi \rangle$ is still given by Φ_0 in (2.27a,b) with only a small $O(k_\psi^2 \rho_\psi^2)$ correction, the solution for the non-zonal part $\Phi - \langle \Phi \rangle$ can be significantly different from $\Phi_{m \neq 0}$ in (2.27a,b), and solving them correctly can be a non-trivial task. For simplicity, we assume $\Phi = \langle \Phi \rangle$ and neglect the contribution from the non-zonal potential in the following. This is also consistent with the RH analysis where $\Phi = \langle \Phi \rangle$ has been assumed for the calculation of $\mathcal{L}_{E\times B}$ (2.1a,b), and can be achieved within the adiabatic-electron model assuming $T_{e0} \ll T_{i0}$.

With the assumption that $\Phi = \langle \Phi \rangle$, the gyrokinetic equation (2.24) does not depend on φ , so that the Fourier components δf_m are well defined. To solve δf_m as a function of t, we apply Laplace transform in time, $\delta f_{m,\omega} = \int \mathrm{d}t \, \mathrm{e}^{\mathrm{i}\omega t} \delta f_m$ and $\Phi_{0,\omega} = \int \mathrm{d}t \, \mathrm{e}^{\mathrm{i}\omega t} \Phi_0$. The m=0

component of (2.24) is

$$-\mathrm{i}\omega\delta f_{0,\omega} - \delta f_0(t=0) = \frac{\mathrm{i}k_{\psi}\delta_{\psi}}{2R_0q_N}v_{\parallel}(\delta f_{-1,\omega} - \delta f_{1,\omega}). \tag{2.28}$$

To obtain $\delta f_{\pm 1,\omega}$ as a function of $\Phi_{0,\omega}$, we write (2.24) as

$$\left(\frac{\partial}{\partial t} + \frac{v_{\parallel}}{R_{0}q_{N}} \frac{\partial}{\partial \vartheta}\right) \left(\exp(ik_{\psi}\delta_{\psi}\cos\vartheta)\delta f\right) = -\frac{v_{\parallel}}{R_{0}q_{N}} \frac{\partial}{\partial \vartheta} \left(\exp(ik_{\psi}\delta_{\psi}\cos\vartheta) \frac{ef_{i0}}{T_{i0}}\Phi\right).$$
(2.29)

From the relation $\exp(ik_{\psi}\delta_{\psi}\cos\vartheta) = \sum_{n} i^{n}J_{n}(k_{\psi}\delta_{\psi})e^{in\vartheta}$, where J_{n} are the Bessel functions, we can solve for $\delta f_{m,\omega}$ as (Sugama & Watanabe 2006*a*)

$$\frac{\delta f_{m,\omega}}{f_{i0}} = \sum_{l,l'} \frac{i^{l'-l} J_l(k_{\psi} \delta_{\psi}) J_{l'}(k_{\psi} \delta_{\psi})}{\omega - (m+l) v_{\parallel} / R_0 q_N} \left[\frac{(m+l)}{R_0 q_N / v_{\parallel}} \frac{e \Phi_{m+l-l',\omega}}{T_{i0}} + i \frac{\delta f_{m+l-l'}(t=0)}{f_{i0}} \right]. \quad (2.30)$$

The above expression can be simplified assuming $|k_{\psi}\delta_{\psi}| \ll 1$. Since we only consider the contribution from $\Phi_{0,\omega}$, we obtain $\delta f_{1,\omega}$ as

$$\frac{\delta f_{1,\omega}}{f_{i0}} = \left(\frac{k_{\psi}\delta_{\psi}}{2}\right) \frac{v_{\parallel}/R_{0}q_{N}}{\omega - v_{\parallel}/R_{0}q_{N}} \frac{e\Phi_{0,\omega}}{T_{i0}} + \left(\frac{k_{\psi}\delta_{\psi}}{2}\right)^{3} \frac{2(v_{\parallel}/R_{0}q_{N})}{\omega - 2(v_{\parallel}/R_{0}q_{N})} \frac{e\Phi_{0,\omega}}{2T_{i0}} + \delta I_{1}, \quad (2.31)$$

and similarly for $\delta f_{-1,\omega}$. Here, higher-order (in $k_{\psi}\delta_{\psi}$) terms have been neglected, and δI_1 is from $\delta f_m(t=0)$. Note that the gyrokinetic Poisson equation (2.27*a*,*b*) shows that $\delta f_0/f_{i0}$ is smaller than $e\Phi_0/T_{i0}$ by a factor $(k_{\psi}\rho_{\psi})^2$. Therefore, δI_1 can be neglected in (2.31) when the initial condition only consists of the m=0 component $\delta f_0(t=0)$, as is the common situation for numerical simulations.

Integrating (2.28) over (μ, v_{\parallel}) , together with (2.27*a,b*) and (2.31), one obtains

$$\Phi_{0,\omega} = (R_0 q_N / v_{ti}) \Phi_0(t = 0) / K(\hat{\omega}). \tag{2.32}$$

Here, $\hat{\omega} = \omega R_0 q_N / v_{ti}$, $v_{ti} = \sqrt{2T_{i0}/m_i}$ and $K(\hat{\omega})$ is the GAM dispersion function

$$K(\hat{\omega}) = -i\hat{\omega} - i\frac{q_N^2}{2C}[2\hat{\omega}^3 + 3\hat{\omega} + (2\hat{\omega}^4 + 2\hat{\omega}^2 + 1)Z(\hat{\omega}) + J_{FOW}],$$
 (2.33)

where $Z(\hat{\omega})$ is the plasma dispersion function. Also

$$J_{\text{FOW}} = i\frac{\sqrt{\pi}}{2}(k_{\psi}\delta_{\psi})^{2} \exp(-\hat{\omega}_{\text{r}}^{2}/4) \left(\frac{\hat{\omega}_{\text{r}}^{6}}{128} + \frac{\hat{\omega}_{\text{r}}^{4}}{16} + \frac{3\hat{\omega}_{\text{r}}^{2}}{8} + \frac{3}{2} + \frac{3}{\hat{\omega}_{\text{r}}^{2}}\right), \tag{2.34}$$

is from the resonance condition at $\omega = 2v_{\parallel}/R_0q_N$, which was shown to significantly enhance the GAM damping rates. Compared with Sugama & Watanabe (2006a, 2008), the geometric factor \mathcal{C} appears in the ratio between δ_{ψ}^2 and ρ_{ψ}^2

$$\frac{\langle (k_{\psi}\delta_{\psi})^{2}\rangle}{\langle (k_{\psi}\rho_{\psi})^{2}\rangle} \sim \frac{\epsilon^{2}R_{0}^{2}q_{N}^{2}}{(\langle |\nabla\psi|/B)^{2}\rangle} = \frac{q_{N}^{2}}{\mathcal{C}}.$$
(2.35)

Therefore, compared with the tokamak results, here, for QS stellarators, we replace q with $q_N/\sqrt{\mathcal{C}}$ except for the definition of $\hat{\omega}$.

The evolution of Φ with t is obtained through $\Phi(t) = \int d\omega \exp(-i\omega t) \Phi_{0,\omega}/2\pi$, where the integration is from $-\infty + i\gamma_0$ to $+\infty + i\gamma_0$ with any positive real γ_0 . Letting $\omega = \omega_r + i\gamma$ and $\hat{\omega} = \hat{\omega}_r + i\hat{\gamma}$, the GAM frequencies are found from $K(\hat{\omega}) = 0$ in the lower complex plane. Analytic results can be obtained using the asymptotic expansion of $Z(\hat{\omega})$ assuming $|\hat{\omega}| \gg 1$ and $|\gamma| \ll |\omega_r|$, resulting in (Sugama & Watanabe 2006a, 2008)

$$\omega_{\rm r} = \frac{\sqrt{7}}{2} \frac{q_N}{\sqrt{\mathcal{C}}} \left(\frac{v_{\rm ti}}{R_0 q_N} \right) \left(1 + \frac{46}{49 q_N^2 / \mathcal{C}} \right)^{1/2},$$

$$\gamma = -\frac{\sqrt{\pi}}{2} \frac{q_N^2}{\mathcal{C}} \left(\frac{v_{\rm ti}}{R_0 |q_N|} \right) \left(1 + \frac{46}{49 q_N^2 / \mathcal{C}} \right)^{-1}$$

$$\times \left[\exp(-\hat{\omega}_{\rm r}^2)(\hat{\omega}_{\rm r}^4 + \hat{\omega}_{\rm r}^2) + \frac{1}{4} (k_\psi \delta_\psi)^2 \exp(-\hat{\omega}_{\rm r}^2 / 4) \left(\frac{\hat{\omega}_{\rm r}^6}{128} + \frac{1}{16} \hat{\omega}_{\rm r}^4 + \frac{3}{8} \hat{\omega}_{\rm r}^2 \right) \right].$$
(2.36)

Therefore, $\omega_r q_N R_0/v_{ti} \sim q_N/\sqrt{C}$ and $|\gamma/\omega_r| \sim (q_N/\sqrt{C}) \exp(-q_N^2/C)$, so that GAM oscillations are expected to be heavily damped in QH configurations with small q_N^2/C . Note, however, that the ratio between the GAM frequency and the transit frequency is q_N/\sqrt{C} , which should be larger than one in order for the above GAM theory to be valid. While such a criterion is generally satisfied for the QA configurations studied in § 3 below, it is not satisfied for QH configurations where $q_N/\sqrt{C} < 1$, so that the above GAM theory may not quantitatively describe the heavy GAM damping in QH configurations.

2.4. Application beyond the near-axis expansion

Although the NAE description allowed us to derive an analytical expression of \mathcal{C} (2.23), it is not required for the theoretical description of the RH residual and the GAM oscillations. Here, we examine the assumptions behind these theories and their validity for general QS stellarators beyond the NAE description.

The RH residual flow is a result of the toroidal angular momentum conservation, which is a general result in QS configurations, and the expressions (2.1a,b) and (2.7) for Λ_0 and Λ_1 are also general. Therefore, as long as the magnetic-field strength satisfies

$$B = B_0[1 + \epsilon \cos \vartheta + O(\epsilon^2)], \tag{2.37}$$

we will have $\Lambda_0 \propto \epsilon^2$ and $\Lambda_1 \propto 1.6 q_N^2 \epsilon^{3/2}$, and then the RH residual can still be written as $(1+1.6 q_N^2 \epsilon^{-1/2}/\mathcal{C})$ with a small parameter ϵ and a factor \mathcal{C} . While \mathcal{C} can be estimated from the axis shape using the NAE result (2.23), it can also be more accurately calculated from direct numerical evaluation of Λ_0 . Suppose the relation (2.37) holds and \mathcal{C} is obtained from either the NAE or direct numerical evaluation, the theory of GAM oscillations in § 2.3 can also be carried out without assuming the NAE.

The relation (2.37) holds for any QS stellarators near the axis where the NAE description is valid, where $\epsilon = \bar{\eta}r$ is proportional to the inverse aspect ratio and characterizes the variation of B along field lines. As shown in § 3.5, this relation also holds very well for the precise QA and precise QH configurations, even if they are not obtained from the NAE approach. In fact, a recent work has shown that a large class of QS magnetic fields can be described by the cnoidal solutions of the Korteweg–de Vries equation, which are dominated by the $\cos \vartheta$ component even far away from the axis (Sengupta *et al.* 2023). Therefore, we expect our theory of the collisionless zonal-flow dynamics to be applicable to a large class of QS stellarators beyond the NAE.

3. Numerical simulations

3.1. Simulation set-up

We use the global gyrokinetic particle-in-cell code GTC (gyrokinetic toroidal code¹) to simulate collisionless zonal-flow dynamics. The code utilizes global field-aligned mesh in Boozer coordinates and has been verified for the simulation of microturbulence and zonal flows in the stellarator geometry (Wang *et al.* 2020; Fu *et al.* 2021; Nicolau *et al.* 2021; Singh *et al.* 2023). We choose a global code because, for the non-axisymmetric stellarator geometry, different radially local flux tubes could lead to different results, whereas a global code provides a simpler and more sharply defined set-up for studying zonal flows. Note that previous studies also showed that flux-tube simulations give reasonable approximations to the global simulation results of the RH residual when the parallel extent of the flux tube is sufficiently long, but the flux-tube length required for convergence is configuration-dependent, for example, 4 poloidal turns for HSX (Smoniewski *et al.* 2021), 2 poloidal turns for LHD and at least 6 poloidal turns for W7-X (Sánchez *et al.* 2021).

We use single-species deuterium ions with $m_i = 2m_p$, $Z_i = 1$, and uniform n_{i0} and T_{i0} . At t = 0, we choose a radial location ψ_0 and apply a radially sinusoidal perturbation in the ion weights in a narrow range $\psi \in [\psi_0 - \Delta \psi/2, \psi_0 + \Delta \psi/2]$ so that

$$\frac{\delta f(t=0)}{f_{i0}} = -w \sin\left(2\pi \frac{\psi - \psi_0}{\Delta \psi}\right), \quad w \ll 1.$$
(3.1)

In other words, we apply a zonal-density perturbation with wavenumber $k_{\psi}=2\pi/\Delta\psi$ at the flux surface ψ_0 , similar to the flux-tube simulations. We can apply the perturbation at different radial locations with varying ψ_0 and study the dependence of the RH residual on $\epsilon=\bar{\eta}r$ with $r=\sqrt{2\psi_0/B_0}$. We also choose $\Delta\psi=0.2\sqrt{\psi_0\psi_a}$, where ψ_a is the value of ψ at the outermost flux surface of the equilibrium, so that the zonal-flow wavelength $\Delta r\approx 0.1a$ is always 1/10 of the minor radius at the boundary $a=\sqrt{2\psi_a/B_0}$, and $k_{\psi}\rho_{\psi}$ and $k_{\psi}\delta_{\psi}$ (and hence the GAM frequencies) become independent of ψ_0 . For each configuration, we choose 8 different values of ψ_0 corresponding to $r=0.2a,0.3a,\ldots,0.9a$, which are evenly spaced and away from the inner and outer radial boundaries $\psi_{\rm in}=0.01\psi_a$ and $\psi_{\rm out}=\psi_a$ used in the simulations. We note that, as r decreases, the zonal-flow wavelength Δr becomes comparable to r, so that ϵ becomes less well defined and the simulation results are expected to deviate from the theory. For this reason, the radial location r=0.1a is not included, even though it is still away from the inner boundary. At t>0, the ion weights are evolved from the delta-f gyrokinetic equation

$$(\hat{L}_0 + \delta \hat{L})\delta f = -\delta \hat{L}f_{i0},\tag{3.2}$$

with

$$\hat{L}_{0} = \frac{\partial}{\partial t} + (v_{\parallel}\hat{\boldsymbol{b}} + \boldsymbol{v}_{d}) \cdot \nabla - \frac{\mu \boldsymbol{B}^{*} \cdot \nabla \boldsymbol{B}}{m_{i}\boldsymbol{B}} \frac{\partial}{\partial v_{\parallel}}, \quad \delta \hat{L} = \boldsymbol{v}_{E} \cdot \nabla - \frac{Z_{i}e\boldsymbol{B}^{*} \cdot \nabla \hat{J}_{0}\boldsymbol{\Phi}}{m_{i}\boldsymbol{B}} \frac{\partial}{\partial v_{\parallel}}.$$
(3.3*a*,*b*)

Here, $\mathbf{v}_E = \hat{\mathbf{b}} \times \nabla (\hat{J}_0 \Phi) / B$ is the $\mathbf{E} \times \mathbf{B}$ -drift velocity, \hat{J}_0 denotes gyroaverage on Φ , $\mathbf{B}^* = \mathbf{B}(1 + \rho_{\parallel} \nabla \times \hat{\mathbf{b}})$ and f_{i0} is chosen to be Maxwellian. With the assumption $T_{e0} \ll T_{i0}$, the potential $\Phi = \langle \Phi \rangle$ is obtained from the gyrokinetic Poisson equation (2.26a,b).

¹https://sun.ps.uci.edu/gtc

							RH				
Configurations	$N_{\rm fp}$	N	R_0	q_N	$\bar{\eta}$	\mathcal{C}	residual	$\omega_{\mathrm{r}}^{\mathrm{ana}}$	$\omega_{\rm r}^{\rm num}$	$\gamma^{\rm ana}$	γ^{num}
1st-order QA, a	3	0	1.02	-2.92	0.60	5.11	0.11	0.82	0.79	-0.09	-0.11
1st-order QA, b	3	0	1.02	-2.56	0.70	3.15	0.09	0.96	0.96	-0.06	-0.06
1st-order QA, c	3	0	1.02	-2.44	0.80	2.18	0.07	1.09	1.10	-0.05	-0.05
2nd-order QA	2	0	1.06	2.44	0.63	4.28	0.12	0.92	0.86	-0.12	-0.12
2nd-order QH	4	4	1.20	-0.35	1.57	0.45	0.46	4.56	N/A	-2.30	N/A
Precise QA	2	0	1.07	2.36	0.68	3.54	0.11	0.96	0.94	-0.09	-0.09
Precise QH	4	-4	1.27	0.36	1.50	0.42	0.46	4.50	N/A	-2.07	N/A

TABLE 1. Summary of the configurations studied in this paper. Here, $N_{\rm fp}$ is the field period. The value of q_N is taken at the axis. The RH residuals are theoretically calculated at $\epsilon=0.1$. The GAM frequencies and damping rates are normalized to $v_{\rm ti}/R_0$ and are independent of ϵ since $k_\psi \delta_\psi$ does not depend on ϵ in our simulations. Here, $\omega_{\rm r}^{\rm ana} + {\rm i} \gamma^{\rm ana}$ is the solution of the dispersion function (2.33) and $\omega_{\rm r}^{\rm num} + {\rm i} \gamma^{\rm num}$ is obtained from numerical fitting of the simulation data for QA configurations. Numerical fitting is not applicable to QH configurations where GAM oscillations do not exist.

In the following, we present simulation results for several first-order and second-order vacuum QA and QH configurations obtained from the NAE approach (Landreman et al. 2019; Landreman & Sengupta 2019), as well as the 'precise QA' and 'precise QH' configurations obtained from global optimization (Landreman & Paul 2022). These configurations are generated by VMEC². For the NAE configurations, the VMEC input files are generated by pyQsc3, which prescribes their fixed outermost flux surfaces at $a = \sqrt{2\psi_a/B_0} = 0.1$ m with $B_0 = 1$ T. In other words, while their boundaries are described by the NAE, these VMEC equilibria are still global and are not identical to the NAE inside the boundary (Landreman & Sengupta 2019). For the precise QA and precise QH configurations, the corresponding VMEC equilibria are readily available from Landreman (2021), and the outermost flux surfaces correspond to a = 0.16 m and a = 0.11 m, respectively. With the VMEC equilibria, the geometry and the magnetic fields are then converted to Boozer coordinates using BOOZ_XFORM⁴, which coordinates are used for the GTC simulations. Several geometric parameters of these configurations are summarized in table 1, and all these configurations possess stellarator symmetry. For the numerical details, we choose $n_{i0} = 10^{19} \text{ m}^{-3}$ in our simulations, which does not enter our results on the RH residuals and GAM frequencies. The choice of T_{i0} , however, requires further justification. The RH analysis assumed a small but finite $|k_{\psi}\delta_{\psi}| \sim |k_{\psi}\rho_{\psi}q_N/\sqrt{C}|$, so that T_{i0} cannot be too large. Since the stellarator configurations presented here have relatively small radius $r \approx 0.1$ m and weak magnetic field $B_0 \approx 1$ T, we choose $T_{i0} = 1$ eV for the QA configurations and $T_{i0} = 5$ eV for the QH configurations, which correspond to $|k_{u}\delta_{u}| \approx 0.15$ for the precise QA and precise QH configurations in § 3.5 below. The mesh grids have a radial resolution of $a/200 \approx 0.5$ mm (20 grids per zonal-flow wavelength) and a poloidal resolution of 1 mm (about $5\rho_i$). In the toroidal direction, we simulate one field period of the configurations with $N_p(N_e + 1)$ planes. Here, N_p planes are used where δn_i is calculated for solving Φ , and an additional N_e planes are inserted between each neighbouring two of the N_p planes where magnetic fields are interpolated for pushing

²https://princetonuniversity.github.io/STELLOPT/VMEC.html

³https://landreman.github.io/pyQSC

⁴https://hiddensymmetries.github.io/booz_xform

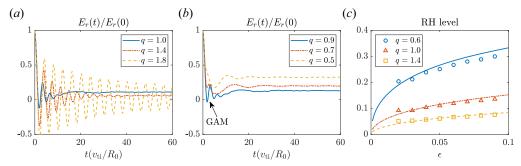


FIGURE 1. Simulation results for concentric-circular tokamaks. (a) The radial electric field $E_r(t)$ at $\epsilon = 0.05$ normalized to its initial value with increasing q. At q = 1.8, GAM oscillations become persistent and do not damp to zero. (b) Same as (a) but with decreasing q. The GAM oscillations indicated by the text arrow are heavily damped and eventually become non-existent. (c) Comparison between analytical (curves) and numerical (markers) results for the RH level.

particles (Wang *et al.* 2020). We use $N_e = 2$, and note that GTC prefers $N_p(N_e + 1) + 1$ to be even for the periodic cubic spline, so we choose $N_p = 15$ for the QA configurations, and $N_p = 31$ for the QH configurations. Approximately 100 marker particles per mesh node are used, and the simulation time step is $0.02R_0/v_{\rm ti}$. The simulation results are well converged for these choices of parameters.

3.2. Concentric-circular tokamak configurations

Before presenting the results in QS stellarators, we first show results in several concentric-circular tokamak configurations with different q. Although the theoretical and numerical results have been well established for tokamaks, the results shown here will help give an overall picture on the zonal-flow behaviours, in particular the unusual behaviours at small and large q. These tokamak configurations can be described analytically in GTC with major radius $R_0 = 1$ m and minor radius at the outer boundary a = 0.1 m. The magnetic field is given by $B = G_0 \nabla \varphi + q^{-1} \nabla \varphi \times \nabla \psi$, with $G_0 = B_0 R_0$ and $B_0 = 1$ T, and the Boozer toroidal angle φ is minus the cylindrical toroidal angle, i.e. $\varphi = -\varphi$. We simulate 1/24 of the torus with 4 planes, and the other simulation parameters are similar to those described above.

Figure 1(a) shows the results at q=1.0, 1.4 and 1.8. At q=1.4 the zonal flow behaves in the expected way, namely, damped GAM oscillations followed by the RH residual flow. At q=1.0 the GAM is quickly damped, followed by a slow relaxation to the RH residual flow. At q=1.8, however, GAM oscillations become persistent and do not damp to zero, even though the theory in § 2.3 still predicts a finite $\gamma < 0$. These undamped GAM oscillations occur around $q \approx 1.6$, and they have also been observed in GTC simulations in the past (Lin *et al.* 2000) as well as from another global gyrokinetic code COGENT (Dorf *et al.* 2013).

Figure 1(b) shows the results at q = 0.9, 0.7 and 0.5. As q decreases, the GAM oscillations are heavily damped and eventually become non-existent at q = 0.5, when the initial perturbation relaxes to the residual flow through a slower oscillation. These slower oscillations cannot be described by the GAM theory in § 2.3, since q < 1 is outside its applicable range.

Finally, figure 1(c) shows the RH residual level at different q, and theory and simulation results agree well (within a 10% difference). This is expected as the RH flow is a result of the toroidal angular momentum conservation regardless of the GAM behaviours. Also

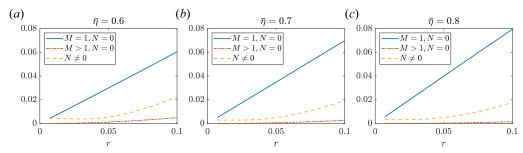


FIGURE 2. The Fourier spectrum of *B* for the first-order NAE QA configurations. Shown is $\sqrt{\sum B_{MN}^2}$, where the summation is over the range in (M, N) indicated by the legends.

note that the theory and simulation results start to deviate at the smallest ϵ , where the zonal-flow wavelength becomes comparable to the minor radius so that ϵ itself becomes less well defined.

3.3. First-order NAE configurations

For first-order NAE configurations, we follow the examples presented in Landreman *et al.* (2019). For QA configurations, the axis shape is chosen to be

$$\mathbf{r}_0(\phi) = (1 + 0.045\cos 3\phi)\mathbf{e}_R - 0.045\sin 3\phi\mathbf{e}_z,\tag{3.4}$$

where ϕ is the cylindrical (not Boozer) toroidal angle. To see the effects from $\bar{\eta}$, we compare three different configurations with $\bar{\eta} = 0.6, 0.7$ and 0.8, which are labelled by 'a', 'b', 'c' in table 1, respectively. For these configurations, the magnetic-field strength can be written as $B = \sum B_{MN} \cos(M\vartheta - N\varphi)$, where B_{MN} is the Fourier spectrum in Boozer coordinates calculated from BOOZ_XFORM, and only the cosine components are included due to stellarator symmetry. Figure 2 shows the amplitude of the N=0components, which are QS, and the amplitude of the $N \neq 0$ components, which are QS-breaking. It is seen that B is dominated by the (M, N) = (1, 0) QS component, but the $N \neq 0$ QS-breaking components are also significant; in particular, they remain finite near the axis, which seemingly contradicts the NAE description. As mentioned above, while their boundaries are prescribed by the NAE, these VMEC equilibria are global and not identical to the NAE inside the boundary. Landreman & Sengupta (2019) showed that, if we prescribe the boundary at r = a from the first-order NAE theory, the axes of the resulting VMEC equilibria will slightly differ from the original axes assumed by the NAE, resulting in a $O((a/R_0)^2)$ QS error even at the axes. Therefore, we do not expect these configurations to be close to QS even near the axes.

The GAM oscillations nevertheless behave as expected, and are insensitive to the QS property. As shown in figure 3(a,b), C decreases with increasing $\bar{\eta}$ so that the GAM frequency increases. Meanwhile, the GAM damping rate also decreases due to increasing q_N^2/C . To compare with the analytic results, the simulation results are often fitted with the following formula (Sugama & Watanabe 2006a):

$$\frac{E_r(t)}{E_r(0)} = RH + (1 - RH)\cos(\omega_r^{\text{num}}t)\exp(\gamma^{\text{num}}t), \tag{3.5}$$

where RH is the residual level. However, we found it difficult to achieve a globally good fit, because the initial GAM damping rate is much larger than the late-time damping rate

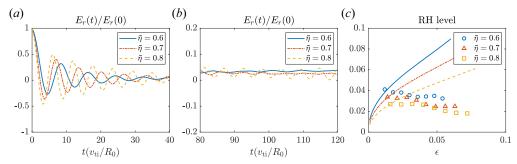


FIGURE 3. Simulation results for the first-order NAE QA configurations. (a,b) The radial electric field $E_r(t)$ at $\epsilon=0.05$ normalized to its initial value. The GAM oscillations and the RH levels are shown separately in two figures for a clearer view. (c) Comparison between analytical (curves) and numerical (markers) results for the RH level. The configurations have the same range in r but different a range in $\epsilon=\bar{\eta}r$ due to their different $\bar{\eta}$.

as E_r approaches the RH residual. The reason is that, as with the typical Landau-damping process, the initial perturbation is not a GAM eigenstate, which only emerges at large t after the initial fast damping due to phase mixing. Therefore, we ignore the initially large GAM damping rates, and numerically find $(\omega_r^{\text{num}}, \gamma^{\text{num}})$ that matches E_r as it approaches the RH level. Comparison with solutions of the dispersion function (2.33) are shown in table 1, and both ω_r and γ agree well with the theoretical prediction. Also note that the GAM oscillations do not completely damp to zero at $\bar{\eta}=0.8$ where $|q_N|/\sqrt{C}=1.65$, consistent with the observation in figure 1.

For the RH level, however, numerical results do not agree with the theoretical predictions. As shown in figure 3(c), theory and simulation results do not show any agreement. Further, as ϵ increases, the numerical RH level actually decreases, in contrast to the theory. This is not a surprise considering the large QS-breaking components shown in figure 2. In fact, Helander *et al.* (2011) studied the effects of radially unconfined trapped particles and found the long-time residual level to be

$$\frac{E_r(\infty)}{E_r(0)} = \left[1 + \frac{\alpha q^2}{\sqrt{\epsilon}} + \frac{\beta \sqrt{\epsilon}}{(k_{\psi} \rho_{\psi})^2}\right]^{-1},\tag{3.6}$$

where the factor β comes from the unconfined particles. At small $|k_{\psi}\rho_{\psi}|$, $\beta/(k_{\psi}\rho_{\psi})^2$ can be large and hence can provide a possible explanation for the observed decrease in the RH level at large ϵ .

For the first-order QH configurations, the example presented in Landreman & Sengupta (2019) has a=0.025 m, so it is 4 times thinner than the first-order QA configurations. The reason is that, due to the strongly shaped axis, the first-order QH configuration achieves the same level of QS-breaking components in B at a 4 times smaller r compared with the first-order QA configuration. Therefore, we expect even more significant QS errors for the first-order QH configuration at larger radius $a \sim 0.1$ m, so we skip this configuration and proceed to second-order NAE configurations below.

3.4. Second-order NAE configurations

We have seen that, for the first-order NAE configurations, the QS-breaking components of *B* are significant, resulting in disagreement in theory and simulation results on the RH level. To see if such deviation can be reduced with reduced QS error, we test the

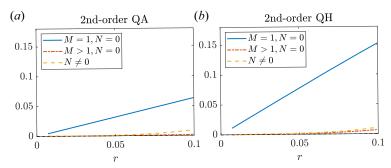


FIGURE 4. The Fourier spectrum of B in helical angle (ϑ, φ) for the second-order NAE QA and QH configurations. Shown is $\sqrt{\sum B_{MN}^2}$, where the summation is over the range in (M, N) indicated by the legends.

second-order NAE QA and QH configurations from Landreman & Sengupta (2019). For the second-order QA configuration, the axis is chosen to be

$$r_0(\phi) = (1 + 0.173\cos 2\phi + 0.0168\cos 4\phi + 0.00101\cos 6\phi)e_R + (0.159\sin 2\phi + 0.0165\sin 4\phi + 0.000985\sin 6\phi)e_z,$$
(3.7)

with $\bar{\eta} = 0.632$. For the second-order QH configuration, the axis is

$$r_0(\phi) = (1 + 0.17\cos 4\phi + 0.01804\cos 8\phi + 0.001409\cos 12\phi + 0.00005877\cos 16\phi)e_R + (0.1583\sin 4\phi + 0.0182\sin 8\phi + 0.001548\sin 12\phi + 0.00007772\sin 16\phi)e_7,$$
(3.8)

with $\bar{\eta} = 1.569$. The normal vector n rotates around the axis poloidally four times as the axis is traversed toroidally, resulting in N = 4. For these configurations, the boundary at r = a is carefully chosen so that the axes of the resulting VMEC equilibria are much closer to the original axes assumed by the NAE, which reduces the QS error at the axis to $O((a/R_0)^3)$. As shown in figure 4, the QS-breaking components of B are much smaller compared with the first-order configurations near the axis (figure 2). However, a toroidal variation in B has to be introduced in order to construct these configurations, which is zero at the axis and increases with r as $O(r/R_0)^2$. Therefore, strictly speaking, the QS-breaking components remain at $O(\epsilon^2)$ rather than $O(\epsilon^3)$ for the second-order NAE configurations.

Numerical results are shown in figure 5. For the second-order QA configuration, the GAM oscillations are very similar to the first-order QA in figure 3; the numerical fitting formula (3.5) provides a reasonable description at large t, and the numerical and theoretical frequencies also agree. Meanwhile, the RH residual agrees much better with theory at small ϵ , but still deviates from theory at large ϵ due to the increasing QS error. For the second-order QH configuration, $q_N/\sqrt{C}=0.48$ and E_r quickly drop to the RH residual without GAM oscillations, consistent with the result in tokamaks with q=0.5 (figure 1) as well as previous numerical results from simulations of zonal flows in HSX (Smoniewski et al. 2021). Since GAM oscillations do not exist, the numerical fitting (3.5) is not applicable to the QH configuration. Also, despite the small C, the RH level in the QH configuration is still much larger than the QA configuration due to the small $|q_N|$, as predicted by an earlier study (Plunk & Helander 2024). However, the simulated RH level is still much lower than the theoretical prediction, indicating that the QS-breaking components of B are still significant.

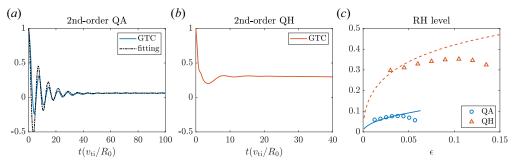


FIGURE 5. Simulation results for the second-order NAE QA and QH configurations. (a,b) Values of $E_r(t)$ at $\epsilon=0.05$ for QA and QH. The black dashed curve is from the numerical fit (3.5). (b) Comparison between analytical (curves) and numerical (markers) results for the RH level. The QH configuration has the same range in r as the QA configuration, but a larger range in $\epsilon=\bar{\eta}r$ due to its larger $\bar{\eta}$.

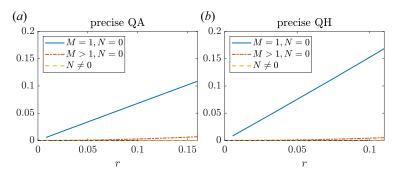


FIGURE 6. The Fourier spectrum of B in helical angle (ϑ, φ) for the precise QA and QH configurations. Shown is $\sqrt{\sum B_{MN}^2}$, where the summation is over the range in (M, N) indicated by the legends.

3.5. The precise QA and QH configurations

The precise QA and QH configurations are obtained from global optimization using the software framework SIMSOPT (Medasani *et al.* 2024). As shown in figure 6, the QS-breaking components of B are very close to zero. Also, the QS components of B are still dominated by M=1, so that $B=B_0[1+\epsilon\cos\vartheta+O(\epsilon^2)]$ holds, even though they are not generated from the NAE approach. Quantities such as $\bar{\eta}$ and σ can also be obtained near the axis and used to calculate C, which showed good agreement with direct numerical evaluation of $\langle |\nabla \psi|^2/B^2 \rangle$. As shown in figure 7, numerical results of the GAM dynamics are qualitatively similar to the NAE configurations. For the RH residual, good agreement between theory and numerical results can be achieved throughout the volume for both the QA and QH configurations, the difference being less than 10 %. Therefore, the theoretical description of the collisionless zonal-flow dynamics can be applicable to actual QS stellarator configurations when the QS-breaking components of B become small enough.

4. Conclusions

The linear collisionless plasma response to a zonal-density perturbation in QS stellarators is studied, including the GAM oscillations and the RH residual-flow level. It is

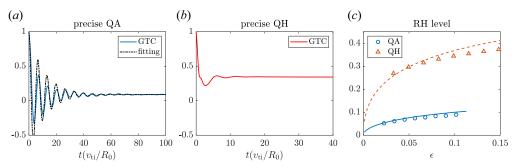


FIGURE 7. Simulation results for the precise QA and QH configurations. (a,b) Value of $E_r(t)$ at $\epsilon=0.1$. The black dashed curve is from the numerical fit (3.5). (b) Comparison between analytical (curves) and numerical (markers) results for the RH level. The precise QH configuration has a smaller range in r than the precise QA configuration, but still a larger range in $\epsilon=\bar{\eta}r$ due to its larger $\bar{\eta}$.

found that, while the GAM oscillations in QA configurations are similar to tokamaks, they become non-existent in QH configurations due to the small effective safety factor q_N in helical-angle coordinates. Compared with concentric-circular tokamaks, the RH residual is also found to be modified by a geometric factor \mathcal{C} , which we derived analytically using the NAE framework. It is found that $\mathcal{C}>1$ for the QA configurations and $\mathcal{C}<1$ for the QH configurations studied in the paper. Nevertheless, the QH configurations still have much larger RH residual due to the much smaller q_N . These analytic results are compared with numerical simulation results from GTC. While the GAM physics is reasonably predicted by the theory, we found that, for the RH residual level, good agreement between analytical and numerical results is achieved only when the amplitude of the QS-breaking magnetic-field component is small enough. Since zonal flows can be important for regulating turbulent transport, these results suggest a possible relation between the transport level and the stellarator geometric parameters via nonlinear interactions with zonal flows.

Funding

H.Z. was supported by a grant from the Simons Foundation/SFARI (Grant #560651, AB). This research used resources of the National Energy Research Scientific Computing Center, which is supported by the Office of Science of the U.S. Department of Energy under Contract No. DE-AC02-05CH11231, and the Department of Energy SciDAC HiFiStell project supported by Contract No. DE-SC0024548. H.Z. thanks W. Sengupta, R. Jorge, E. Rodríguez, E. Green, X. Wei for useful discussions.

Editor Alex Schekochihin thanks the referees for their advice in evaluating this article.

Declaration of interests

The authors report no conflict of interest.

Data availability statement

The data that supports the findings of this study are openly available at Zenodo (Zhu 2024).

REFERENCES

- BEURSKENS, M.N.A., BOZHENKOV, S.A., FORD, O., XANTHOPOULOS, P., ZOCCO, A., TURKIN, Y., ALONSO, A., BEIDLER, C., CALVO, I., CARRALERO, D., *et al.* 2021 Ion temperature clamping in Wendelstein 7-X electron cyclotron heated plasmas. *Nucl. Fusion* **61** (11), 116072.
- BOOZER, A.H. 1982 Establishment of magnetic coordinates for a given magnetic field. *Phys. Fluids* **25** (3), 520–521.
- BOOZER, A.H. 1983 Transport and isomorphic equilibria. *Phys. Fluids* **26** (2), 496–499.
- BRIZARD, A.J. & TRONKO, N. 2011 Exact momentum conservation laws for the gyrokinetic Vlasov-Poisson equations. *Phys. Plasmas* 18 (8), 082307.
- CONWAY, G.D., SMOLYAKOV, A.I. & IDO, T. 2021 Geodesic acoustic modes in magnetic confinement devices. *Nucl. Fusion* **62** (1), 013001.
- DEWAR, R.L. & HUDSON, S.R. 1998 Stellarator symmetry. Physica D 112 (1-2), 275-280.
- DIAMOND, P.H., ITOH, S.I., ITOH, K. & HAHM, T.S. 2005 Zonal flows in plasma—a review. *Plasma Phys. Control. Fusion* 47 (5), R35.
- DIMITS, A.M., BATEMAN, G., BEER, M.A., COHEN, B.I., DORLAND, W., HAMMETT, G.W., KIM, C., KINSEY, J.E., KOTSCHENREUTHER, M., KRITZ, A.H., *et al.* 2000 Comparisons and physics basis of tokamak transport models and turbulence simulations. *Phys. Plasmas* 7 (3), 969–983.
- DONG, G., BAO, J., BHATTACHARJEE, A. & LIN, Z. 2019 Nonlinear saturation of kinetic ballooning modes by zonal fields in toroidal plasmas. *Phys. Plasmas* 26 (1), 010701.
- DORF, M.A., COHEN, R.H., DORR, M., ROGNLIEN, T., HITTINGER, J., COMPTON, J., COLELLA, P., MARTIN, D. & MCCORQUODALE, P. 2013 Numerical modelling of geodesic acoustic mode relaxation in a tokamak edge. *Nucl. Fusion* **53** (6), 063015.
- Fu, J.Y., NICOLAU, J.H., LIU, P.F., WEI, X.S., XIAO, Y. & LIN, Z. 2021 Global gyrokinetic simulation of neoclassical ambipolar electric field and its effects on microturbulence in W7-X stellarator. *Phys. Plasmas* 28 (6), 062309.
- GAO, Z. 2010 Plasma shaping effects on the geodesic acoustic mode in the large orbit drift width limit. *Phys. Plasmas* 17 (9), 092503.
- GAO, Z., ITOH, K., SANUKI, H. & DONG, J.Q. 2008 Eigenmode analysis of geodesic acoustic modes. *Phys. Plasmas* 15 (7), 072511.
- GARREN, D.A. & BOOZER, A.H. 1991a Existence of quasihelically symmetric stellarators. *Phys. Fluids* B **3** (10), 2822–2834.
- GARREN, D.A. & BOOZER, A.H. 1991b Magnetic field strength of toroidal plasma equilibria. *Phys. Fluids* B **3** (10), 2805–2821.
- GUTTENFELDER, W., LORE, J., ANDERSON, D.T., ANDERSON, F.S.B., CANIK, J.M., DORLAND, W., LIKIN, K.M. & TALMADGE, J.N. 2008 Effect of quasihelical symmetry on trapped-electron mode transport in the HSX stellarator. *Phys. Rev. Lett.* **101** (21), 215002.
- HELANDER, P., MISHCHENKO, A., KLEIBER, R. & XANTHOPOULOS, P. 2011 Oscillations of zonal flows in stellarators. *Plasma Phys. Control. Fusion* **53** (5), 054006.
- HUMPHREYS, D.A., CASPER, T.A., EIDIETIS, N., FERRARA, M., GATES, D.A., HUTCHINSON, I.H., JACKSON, G.L., KOLEMEN, E., LEUER, J.A., LISTER, J., *et al.* 2009 Experimental vertical stability studies for ITER performance and design guidance. *Nucl. Fusion* 49 (11), 115003.
- JORGE, R. & LANDREMAN, M. 2021 Ion-temperature-gradient stability near the magnetic axis of quasisymmetric stellarators. *Plasma Phys. Control. Fusion* **63** (7), 074002.
- JORGE, R., SENGUPTA, W. & LANDREMAN, M. 2020 Construction of quasisymmetric stellarators using a direct coordinate approach. *Nucl. Fusion* **60** (7), 076021.
- LANDREMAN, M. 2021 Data for the paper "Magnetic fields with precise quasisymmetry" (v2.0) [Data set]. Zenodo. https://doi.org/10.5281/zenodo.5645413.
- LANDREMAN, M. & PAUL, E. 2022 Magnetic fields with precise quasisymmetry for plasma confinement. *Phys. Rev. Lett.* **128** (3), 035001.
- LANDREMAN, M. & SENGUPTA, W. 2018 Direct construction of optimized stellarator shapes. Part 1. Theory in cylindrical coordinates. *J. Plasma Phys.* **84** (6), 905840616.
- LANDREMAN, M. & SENGUPTA, W. 2019 Constructing stellarators with quasisymmetry to high order. J. Plasma Phys. 85 (6), 815850601.

- LANDREMAN, M., SENGUPTA, W. & PLUNK, G.G. 2019 Direct construction of optimized stellarator shapes. Part 2. Numerical quasisymmetric solutions. *J. Plasma Phys.* **85** (1), 905850103.
- LEE, J.P., CERFON, A., FREIDBERG, J.P. & GREENWALD, M. 2015 Tokamak elongation-how much is too much? Part 2. Numerical results. *J. Plasma Phys.* 81 (6), 515810608.
- LIN, Z., HAHM, T.S., LEE, W.W., TANG, W.M. & WHITE, R.B. 1998 Turbulent transport reduction by zonal flows: massively parallel simulations. *Science* **281** (5384), 1835–1837.
- LIN, Z., HAHM, T.S., LEE, W.W., TANG, W.M. & WHITE, R.B. 2000 Gyrokinetic simulations in general geometry and applications to collisional damping of zonal flows. *Phys. Plasmas* 7 (5), 1857–1862.
- MEDASANI, B., LANDREMAN, M., WECHSUNG, F., PAUL, E., JORGE, R., KAPTANOGLU, A., GIULIANI, A., BAILLOD, A., SMIET, C., QIAN, T., *et al.* 2024 hiddenSymmetries/simsopt: v1.6.4 (v1.6.4). Zenodo. https://doi.org/10.5281/zenodo.12794607.
- MERCIER, C. 1964 Equilibrium and stability of a toroidal magnetohydrodynamic system in the neighbourhood of a magnetic axis. *Nucl. Fusion* **4** (3), 213.
- MISHCHENKO, A., HELANDER, P. & KÖNIES, A. 2008 Collisionless dynamics of zonal flows in stellarator geometry. *Phys. Plasmas* 15 (7), 072309.
- MONREAL, P., CALVO, I., SÁNCHEZ, E., PARRA, F.I., BUSTOS, A., KÖNIES, A., KLEIBER, R. & GÖRLER, T. 2016 Residual zonal flows in tokamaks and stellarators at arbitrary wavelengths. *Plasma Phys. Control. Fusion* **58** (4), 045018.
- MONREAL, P., SÁNCHEZ, E., CALVO, I., BUSTOS, A., PARRA, F.I., MISHCHENKO, A., KÖNIES, A. & KLEIBER, R. 2017 Semianalytical calculation of the zonal-flow oscillation frequency in stellarators. *Plasma Phys. Control. Fusion* **59** (6), 065005.
- MORITAKA, T., HAGER, R., COLE, M., LAZERSON, S.L, CHANG, C.S., KU, S.-H., MATSUOKA, S., SATAKE, S. & ISHIGURO, S. 2019 Development of a gyrokinetic particle-in-cell code for whole-volume modeling of stellarators. *Plasma* 2 (2), 179–200.
- NICOLAU, J.H., CHOI, G., FU, J., LIU, P., WEI, X. & LIN, Z. 2021 Global gyrokinetic simulation with kinetic electron for collisionless damping of zonal flow in stellarators. *Nucl. Fusion* **61** (12), 126041.
- NÜHRENBERG, J. & ZILLE, R. 1988 Quasi-helically symmetric toroidal stellarators. *Phys. Lett.* A **129** (2), 113–117.
- PLUNK, G.G. & HELANDER, P. 2024 The residual flow in well-optimized stellarators. *J. Plasma Phys.* **90** (2), 905900205.
- RODRÍGUEZ, E. 2023 Magnetohydrodynamic stability and the effects of shaping: a near-axis view for tokamaks and quasisymmetric stellarators. *J. Plasma Phys.* **89** (2), 905890211.
- RODRIGUEZ, E., HELANDER, P. & BHATTACHARJEE, A. 2020 Necessary and sufficient conditions for quasisymmetry. *Phys. Plasmas* 27 (6), 062501.
- RODRIGUEZ, E., SENGUPTA, W. & BHATTACHARJEE, A. 2022 Phases and phase-transitions in quasisymmetric configuration space. *Plasma Phys. Control. Fusion* **64** (10), 105006.
- RODRÍGUEZ, E., SENGUPTA, W. & BHATTACHARJEE, A. 2023 Constructing the space of quasisymmetric stellarators through near-axis expansion. *Plasma Phys. Control. Fusion* **65** (9), 095004.
- ROSENBLUTH, M.N. & HINTON, F.L. 1998 Poloidal flow driven by ion-temperature-gradient turbulence in tokamaks. *Phys. Rev. Lett.* **80** (4), 724.
- SÁNCHEZ, E., GARCÍA-REGAÑA, J.M., BAÑÓN NAVARRO, A., PROLL, J.H.E., MORENO, C.M., GONZÁLEZ-JEREZ, A., CALVO, I., KLEIBER, R., RIEMANN, J., SMONIEWSKI, J., et al. 2021 Gyrokinetic simulations in stellarators using different computational domains. Nucl. Fusion 61 (11), 116074.
- SÁNCHEZ, E., KLEIBER, R., HATZKY, R., BORCHARDT, M., MONREAL, P., CASTEJÓN, F., LÓPEZ-FRAGUAS, A., SÁEZ, X., VELASCO, J.L., CALVO, I., *et al.* 2013 Collisionless damping of flows in the TJ-II stellarator. *Plasma Phys. Control. Fusion* **55** (1), 014015.
- SCOTT, B. & SMIRNOV, J. 2010 Energetic consistency and momentum conservation in the gyrokinetic description of tokamak plasmas. *Phys. Plasmas* 17 (11), 112302.
- SENGUPTA, W. & HASSAM, A.B. 2018 Trapped particle precession and sub-bounce zonal flow dynamics in tokamaks. *J. Plasma Phys.* **84** (1), 905840111.
- SENGUPTA, W., NIKULSIN, N., PAUL, E.J., BULLER, S., NIES, R., HUDSON, S.R. & BHATTACHARJEE, A. 2023 Periodic Korteweg-de Vries soliton potentials generate magnetic field strength with exact quasisymmetry. arXiv:2302.13924.

- SINGH, T., NICOLAU, J.H., NESPOLI, F., MOTOJIMA, G., LIN, Z., SEN, A., SHARMA, S. & KULEY, A. 2023 Global gyrokinetic simulations of electrostatic microturbulent transport in lhd stellarator with boron impurity. *Nucl. Fusion* **64** (1), 016007.
- SMONIEWSKI, J., SÁNCHEZ, E., CALVO, I., PUESCHEL, M.J. & TALMADGE, J.N. 2021 Comparison of local and global gyrokinetic calculations of collisionless zonal flow damping in quasi-symmetric stellarators. *Phys. Plasmas* 28 (4), 042503.
- STOLTZFUS-DUECK, T. & SCOTT, B. 2017 Momentum flux parasitic to free-energy transfer. *Nucl. Fusion* **57** (8), 086036.
- SUGAMA, H. & WATANABE, T.-H. 2006a Collisionless damping of geodesic acoustic modes. *J. Plasma Phys.* **72** (6), 825–828.
- SUGAMA, H. & WATANABE, T.-H. 2006b Collisionless damping of zonal flows in helical systems. *Phys. Plasmas* 13 (1), 012501.
- SUGAMA, H. & WATANABE, T.-H. 2008 Erratum: 'Collisionless damping of geodesic acoustic modes' [J. Plasma Physics (2006) 72, 825]. J. Plasma Phys. 74 (1), 139–140.
- WANG, H.Y., HOLOD, I., LIN, Z., BAO, J., FU, J.Y., LIU, P.F., NICOLAU, J.H., SPONG, D. & XIAO, Y. 2020 Global gyrokinetic particle simulations of microturbulence in W7-X and LHD stellarators. *Phys. Plasmas* 27 (8), 082305.
- WINSOR, N., JOHNSON, J.L. & DAWSON, J.M. 1968 Geodesic acoustic waves in hydromagnetic systems. *Phys. Fluids* **11** (11), 2448–2450.
- XANTHOPOULOS, P., MISCHCHENKO, A., HELANDER, P., SUGAMA, H. & WATANABE, T.-H. 2011 Zonal flow dynamics and control of turbulent transport in stellarators. *Phys. Rev. Lett.* 107 (24), 245002.
- XIAO, Y. & CATTO, P.J. 2006 Plasma shaping effects on the collisionless residual zonal flow level. *Phys. Plasmas* 13 (8), 082307.
- YE, L., XU, Y., XIAO, X., DAI, Z. & WANG, S. 2016 A gyrokinetic continuum code based on the numerical Lie transform (NLT) method. *J. Comput. Phys.* **316**, 180–192.
- ZHU, H. 2024 Data for the paper "Collisionless zonal-flow dynamics in quasisymmetric stellarators" [Data set]. Zenodo. https://doi.org/10.5281/zenodo.13218496.
- ZHU, H., STOLTZFUS-DUECK, T., HAGER, R., KU, S. & CHANG, C.S. 2024 Intrinsic toroidal rotation driven by turbulent and neoclassical processes in tokamak plasmas from global gyrokinetic simulations. *Phys. Rev. Lett.* 133 (2), 025101.
- ZOCCO, A., MISHCHENKO, A., KÖNIES, A., FALESSI, M. & ZONCA, F. 2023 Nonlinear drift-wave and energetic particle long-time behaviour in stellarators: solution of the kinetic problem. *J. Plasma Phys.* **89** (3), 905890307.
- ZONCA, F., CHEN, L., BRIGUGLIO, S., FOGACCIA, G., VLAD, G. & WANG, X. 2015 Nonlinear dynamics of phase space zonal structures and energetic particle physics in fusion plasmas. *New J. Phys.* 17 (1), 013052.