


Section 3. Global dynamo. Solar and Stellar Activity Cycles







Dynamics of Solar and Stellar Convection Zones and Atmospheres Proceedings IAU Symposium No. 365, 2024 A. V. Getling & L. L. Kitchatinov, eds. doi:10.1017/S1743921323005057

Recent Developments in the Babcock–Leighton Solar Dynamo Theory

Bidya Binay Karak®

Department of Physics, Indian Institute of Technology (Banaras Hindu University), Varanasi 221005, India email: karak.phy@iitbhu.ac.in

Abstract. Babcock—Leighton process, in which the poloidal field is generated through the decay and dispersal of tilted bipolar magnetic regions (BMRs), is observed to be the major process behind the generating poloidal field in the Sun. Based on this process, the Babcock—Leighton dynamo models have been a promising tool for explaining various aspects of solar and stellar magnetic cycles. In recent years, in the toroidal to poloidal part of this dynamo loop, various nonlinear mechanisms, namely the flux loss through the magnetic buoyancy in the formation of BMRs, latitude quenching, tilt quenching, and inflows around BMRs, have been identified. While these nonlinearities tend to produce a stable magnetic cycle, the irregular properties of BMR, mainly the scatter around Joy's law tilt, make a considerable variation in the solar cycle, including grand minima and maxima. After reviewing recent developments in these topics, I end the presentation by discussing the recent progress in making the early prediction of the solar cycle.

Keywords. Solar dynamo, solar cycle, sunspots, solar magnetic field

1. Introduction

Many solar-type stars (spectral type: F8V–K2V and effective temperature: 5100–6000 K) show cyclic variations of their magnetic fields (Baliunas et al. 1995; Garg et al. 2019). The (large-scale) magnetic field of our Sun flips every 11 years, and the strength of this field in each cycle varies cycle-to-cycle which is popularly measured by the number of sunspots (Hathaway 2015; Biswas et al. 2023b). While there are variations within the cycle, such as variable rise rate (which is related to the cycle strength and is given by Waldmeier effect; Karak and Choudhuri 2011) and Gnevyshev peaks (Karak et al. 2018), there are variations beyond 11-year periodicity such as the Gnevyshev–Ohl rule, grand minima/maxima and Gleissberg cycle (Usoskin 2023).

It is observed that the magnetic field of the Sun is produced through the dynamo process, which is a cyclic conversion between the toroidal and poloidal fields (Charbonneau 2020). A strong toroidal magnetic field is produced from the poloidal component due to the shearing by the differential rotation in the solar convection zone (SCZ). Due to magnetic buoyancy, this toroidal magnetic field gives rise to bipolar magnetic regions (BMRs) or loosely sunspots. The decay and dispersal of these BMRs give a poloidal magnetic field, which was first proposed by Babcock (1961) and Leighton (1964) and is the heart of surface flux transport (SFT) models (Karak et al. 2014a). While α effect—the lifting and twisting of toroidal field due to helical convection—is another obvious candidate for the generation of poloidal field, the Babcock–Leighton (BL) process is observationally supported and is the major process for generating the poloidal field in the Sun (Cameron and Schüssler 2023). We note that in the BL process, it is the tilt

[©] The Author(s), 2024. Published by Cambridge University Press on behalf of International Astronomical Union.

of the BMR which is crucial in generating the poloidal field in the Sun. meridional flow also helps in transporting the field from low to high latitudes (largely by dragging the trailing polarity flux of BMRs), producing the observed pole-ward migration of surface field (Baumann et al. 2004; Mordvinov et al. 2022).

In the basic BL dynamo framework, we expect that the poloidal to toroidal field conversion part is fairly understood due to the following facts. (i) The observed differential rotation in Sun is observed to vary only by a little amount (in the form of torsional oscillation). (ii) Polar field (or its proxy) is linearly correlation with the amplitude of the next cycle (Wang and Sheeley 2009; Kitchatinov & Olemskoy 2011; Muñoz-Jaramillo et al. 2013; Priyal et al. 2014; Kumar et al. 2021b, 2022). (iii) Toroidal flux produced due to shearing of the observed polar flux through the differential rotation matches well with the observation (Cameron and Schüssler 2015). However, the toroidal to poloidal part of the model was less transparent as this process involves some nonlinearity and stochasticity. In recent years, we have made some progress in understanding this part, which I shall highlight in this proceedings.

2. Nonlinearities in BL process

There are several nonlinear processes involved in the BL mechanism for the generation of the poloidal field in the Sun. To explain these, let us begin by observing the butterfly diagram (Figure 9 Hathaway 2015). We find that the strong cycles begin BMRs/sunspots at high latitudes, and thus, the average latitudes of BMR are high for strong cycles and vice versa (Mandal et al. 2017). On the other hand, we find that if a BMR appears at a high latitude, it gives less polar field than the BMR at a low latitude; see Figure 1. Hence, suppose due to fluctuations, if the Sun's magnetic field in a cycle is trying to grow, it will produce BMRs at high latitudes (as observed in the Sun). These high-latitude BMRs will give less polar field. The less polar field will consequently create a less toroidal field for the next cycle, and the indefinite growth of the magnetic field will be halted. This mechanism, so-called latitude quenching as proposed by Petrovay (2020) and Jiang (2020) is shown to be a potential mechanism for stabilizing the magnetic field in the solar dynamo as demonstrated by Karak (2020) in 3D BL dynamo model (Miesch and Dikpati 2014; Miesch and Teweldebirhan 2016; Karak and Miesch 2017).

Strong cycles produce BMRs at higher latitudes, related to a broader feature of the sunspot butterfly diagram, first highlighted by Waldmeier (1955) and recently by Cameron and Schüssler (2016). They show that a strong cycle begins BMRs at higher latitudes; its activity level (sunspot number) rises rapidly (in the activity vs central latitude of the latitudinal distribution of sunspots), and it begins to decline already when the sunspot activity belt is at high latitudes. This feature was explained by Biswas et al. (2022) by including a flux loss due to magnetic buoyancy through the formation of BMRs in their dynamo model (following the idea of Nandy and Choudhuri 2000, including the magnetic buoyancy in axisymmetric dynamo model). They showed that strong cycles produce BMRs at a high rate, and thus, they lose their toroidal flux rapidly. This rapid loss of toroidal flux causes the cycle to decline early when the toroidal belt is at high latitudes.

Another nonlinearity in the BL solar dynamo is the reduction of tilt with the magnetic field, so-called tilt quenching. In the thin flux tube theory of BMR formation, the tilt of a BMR is produced due to the torque induced by the Coriolis force on the diverging flow produced from the apex of the rising flux tube (D'Silva and Choudhuri 1993). Hence, we expect that if the BMR forming flux tube has a strong magnetic field, it will rise quickly, and the Coriolis force will take less time to develop tilt. Thus, we expect the BMR tilt to decrease with the increase of the magnetic field in BMR. Based on this idea, kinematic BL dynamo models use a magnetic field-dependent quenching in the

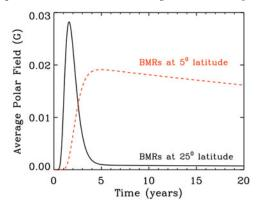


Figure 1. The dashed/red line shows the polar field produced from the decay of two BMRs deposited symmetrically at 5° north and south. Solid/black line represents the same from the same two BMRs but deposited at 5° north and south, and the tilts are assigned according to Joy's law. This plot shows the evidence of latitude quenching—BMRs appearing at high latitude generates less polar field.

tilt (Lemerle & Charbonneau 2017; Karak and Miesch 2017, 2018). However, the observational signature of this tilt quenching is fragile due to limited magnetogram data of strong cycles (Jha et al. 2020); also see Jiao et al. (2021) for the cycle averaged tilt from white-light data.

The final nonlinearity that we shall discuss here is the inflows around BMRs. Observations show converging flows around the BMRs (Gizon et al. 2001; González Hernández et al. 2008). These inflows aggregately generate mean flows around the activity belt (Jiang et al. 2010; Cameron and Schüssler 2012). Due to these flows, the cross-equatorial cancellations of the BMRs are reduced, and the effectivity of the BL process is suppressed. In a strong cycle, this effect is stronger and thus leads to a stabilizing effect in the dynamo (Martin–Belda and Cameron 2017; Nagy et al. 2020; Teweldebirhan et al. 2023).

Besides the above nonlinearities in the toroidal to poloidal part of the dynamo model, the poloidal to toroidal part and the turbulent transport coefficients are also nonlinear. However, due to the fact that the differential rotation is observed to vary only weakly with the solar cycle, and there is a strong correlation between the polar field and the next cycle amplitude, we expect that the poloidal to toroidal part is weakly nonlinear. We refer readers to Section 5 of Karak (2023) for all possible nonlinearities in the solar dynamo.

3. Stochastic effects in BL process

The nonlinearities mentioned above in the BL dynamo model have the tendency to stabilize the magnetic cycle rather than produce irregularity. However, the solar cycle is irregular. Hence, can the BL dynamo models produce the observed modulations in the solar cycle, including grand minima and maxima? The answer is again hidden in the BL process. As mentioned in the introduction, the tilt of BMR plays a vital role in generating a poloidal field in the sun. While this tilt follows Joy's law in a statistical sense, there is a huge scatter around it which can be approximated by a Gaussian of sigma about 19° (Stenflo and Kosovichev 2012; Jha et al. 2020; Sreedevi et al. 2023). Not only the BMR tilt but the BMR eruption rate and flux content also give some variations to the magnetic cycle (Karak and Miesch 2017; Kumar et al. 2023). By including the scatter around Joy's law tilt and variation in the BMR flux and eruption rates Karak and Miesch (2017) showed modulation in the solar cycle, including grand minima and maxima episodes

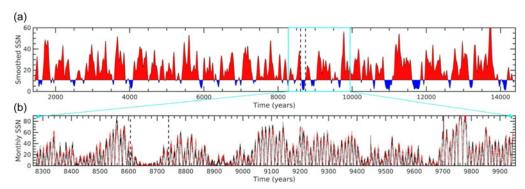


Figure 2. (a) Smoothed (10-year binned and smoothed) BMR number from 3D dynamo model of Karak and Miesch (2018). Blue regions show the locations of grand minima. (b) shows the zoomed-in view of some cycles. A Maunder-like extended grand minimum is highlighted by dashed lines. Note that the model successfully recovers from grand minima without needing any additional source for the poloidal field.

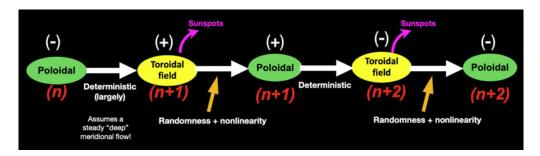


Figure 3. Dynamo chain under the BL framework.

(Figure 2); also see Lemerle & Charbonneau (2017) for a similar work. Several previous studies were also performed to model the grand minima using axisymmetric dynamo models where the BMR scatter was captured by including noise in the BL source term (e.g., Choudhuri and Karak 2009, 2012; Olemskoy and Kitchatinov 2013; Karak and Choudhuri 2013; Passos et al. 2014; Nagy et al. 2017). Double peaks (Gnevyshev peaks) were also modelled using a similar idea (Karak et al. 2018). Recently, Golubeva et al. (2023); Biswas et al. (2023) also showed that the scatter around BMRs, particularly the anti-Hale BMRs, produces considerable variation in the polar field strength and the reversal times.

Another potential source for the irregularity in the solar cycle is the variation in the meridional circulation. Surface observations show a noticeable temporal variation of it over the last few solar cycles (e.g., González Hernández et al. 2008). However, the variation in the deep meridional circulation is uncertain due to the difficulties in the measurement. Karak (2010) have shown that a weak meridional flow makes a cycle long and magnetic field weak (due to getting more time to diffuse the field) in the high diffusivity dynamo model. He showed that a large part of the amplitude is also matched by modelling the cycle period by varying the meridional flow speed. Later, Karak and Choudhuri (2011) showed that a variable meridional circulation helps in modelling the classical Waldmeier effect. A large reduction in the meridional flow also allows the model to push into a grand minimum phase (Karak 2010; Karak and Choudhuri 2012, 2013). SFT models also show that variation in the meridional flow cause variation in the polar field (Upton and Hathaway 2014; Biswas et al. 2023).

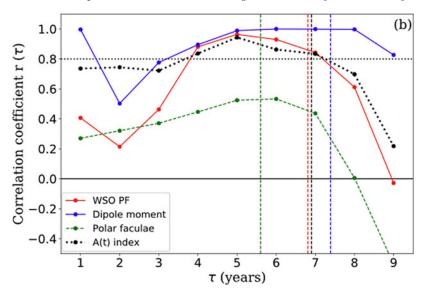


Figure 4. Linear correlation coefficient between the amplitude of the next sunspot cycle and the polar field or its proxy at different times τ measured from the times of reversals. Dashed lines show the time difference between the corresponding time of polar field reversal and the cycle minimum. Figure reproduced from Kumar et al. (2021b).

4. Early prediction of solar cycle

We have seen that the solar dynamo has a stochastic component, and it is nonlinear. So the question is, can we then make a prediction of the future cycle? To answer this question, let us recall the dynamo chain of the solar cycle as shown in Figure 3. We observe that the generation of the poloidal field involves some randomness, and thus, at the end of every cycle, the strength of the poloidal field varies from cycle to cycle. However, the poloidal to toroidal part of the dynamo is deterministic (as the differential rotation in the Sun does not change much with time). The toroidal magnetic field gives sunspots for the next cycle. In fact, this is the basis for producing the observed correlation between the poloidal field (or its proxy) and the next sunspot cycle. Hence, if we can measure the poloidal magnetic field, we can predict the amplitude of the next cycle. Indeed, a part of the poloidal field, namely the radial field on the solar surface, is observed, and it becomes maximum near the solar minimum. Prediction works use the polar field at the solar minimum to predict the amplitude of the next cycle either by using the linear correlation between these two or by feeding the polar field in the dynamo model (Choudhuri et al. 2007; Jiang et al. 2007). As the polar field peaks around the cycle minimum, most of the prediction methods use the polar field at the cycle minimum to predict the amplitude of the next cycle (Bhowmik et al. 2023). However, the question is, 'Do we really need to wait till the solar minimum or a reasonable prediction can be made sometime earlier?' Kumar et al. (2021b) have shown that the correlation between the amplitude of the next cycle and the polar field just after four years becomes strong; see Figure 4. This suggests that a reasonable prediction of the amplitude of the next solar cycle can be made just after four years of the reversal, which is about 2-3 years before the solar minimum (the usual landmark of solar cycle prediction). Later Kumar et al. (2022) have shown that instead of computing the polar field at a fixed time, if we compute the rise rate (slope) of the polar field within the first three years of the polar field after the reversal, then a better and even early prediction can be made. They further showed that the rise rate of the polar field determines its eventual peak (Figure 5a)—it is like the Waldmeier effect

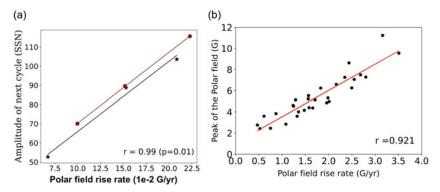


Figure 5. (a) Correlation between the observed rise rate of the polar field with the amplitude of the next sunspot cycle (Kumar et al. 2022). (b) Same as (a) but obtained from an SFT model (Biswas et al. 2023).

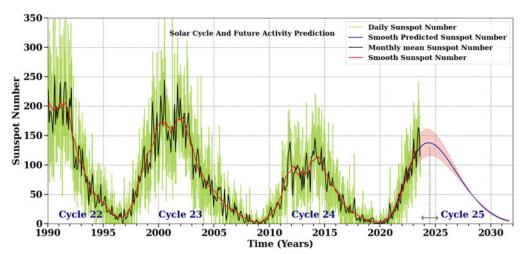


Figure 6. Prediction of the Cycle 25 using the rise rate of the polar field during three years after reversal (Kumar et al. 2022). The red-shaded region shows the prediction window, and the horizontal arrow shows the range of expected peak time.

in the polar field. While their initial inference was based on the limited observed data of the polar field, later Biswas et al. (2023) demonstrated the robustness of this feature using SFT model by feeding the synthetic solar cycle with anti-Hale and non-Joy BMRs; see Figure 5(b). Following this idea, Kumar et al. (2022) forecasted the solar cycle 25 with predicted peak sunspot number: 137 ± 23 ; see Figure 6.

Finally, the question is, if we can predict the amplitude of the next cycle, can we extend this further to multiple cycles? The simple answer is no. As seen from Figure 3, the toroidal to poloidal part of the solar dynamo diminishes the memory of the polar field due to randomness and nonlinearity involved in this step. Kumar et al. (2021a) have shown that only when the dynamo operates near the critical transition, the nonlinearity is weak, the dynamo growth rate is weak, and the memory of the polar field can be propagated to multiple following cycles. With the increase of supercriticality of the solar dynamo, the memory of the polar field reduces, and in a highly supercritical regime, the memory is completely washed out; see Figure 7 for an illustration. In conclusion, a reliable prediction of the solar cycle amplitude beyond one cycle is impossible. However, a hint of the amplitude of cycle n+2 can be obtained from the polar field of cycle n

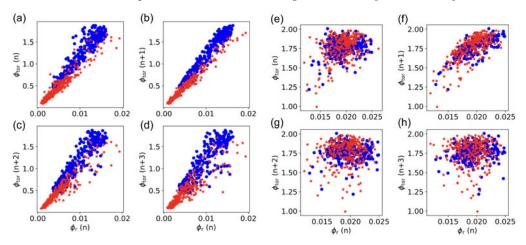


Figure 7. (a-d): Correlations between the polar field of cycle n with the toroidal flux of cycle n, n+1, n+2, and n+3, respectively, when the dynamo operates near-critical regime (two times the critical dynamo number). (e-f) Same as (a-d) but when the model operates at a highly supercritical regime (four times critical); for details, see Kumar et al. (2021a) from where this figure is adopted.

as some studies suggest the solar dynamo is operating in weakly supercritical region (Karak et al. 2015; Kitchatinov and Nepomnyashchikh 2017; Cameron and Schüssler 2017; Vashishth et al. 2021; Tripathi et al. 2021; Albert et al. 2021; Vashishth et al. 2023).

5. Concluding remarks and future outlook

In recent years, we have had a tremendous development in the BL dynamo theory for modelling the various aspects of the solar magnetic cycle. It has been shown that the toroidal to poloidal field part of the BL dynamo model includes some nonlinearities, which at least include the flux loss due to magnetic buoyancy during the formation of BMR, latitude quenching, tilt quenching, and magnetic field dependent inflows around BMRs. These nonlinearities tend to stabilize the dynamo rather than produce a considerable variation in the magnetic cycle. Stochastic properties in the BMRs, namely, the scatter in the BMR tilt around Joy's law, can produce large variations in the solar cycle, including grand minima and maxima. Despite these nonlinearities and stochasticity in the solar dynamo, a prediction of the amplitude of the next solar cycle can be made using the polar field at the solar minimum. We have shown that we indeed do not have to wait till the minimum of the cycle; we can make a prediction of the next cycle's strength just by measuring the rise rate of the polar field of the first three years' data after its reversal. This allows us to make an early prediction of the solar cycle—about three years before the solar minimum, the usual landmark of the forecast. Prediction of multiple cycles is not possible because the memory of the polar field degrades in the poloidal to toroidal part of the dynamo loop. How rapidly the memory degrades beyond one cycle is determined by the supercriticality of the dynamo.

We end the discussion by commenting on the operation of BL dynamo during Maunder-like grand minima. It has been suspected that the generation of the poloidal field through BL process during these episodes is not possible due to lack of sunspots. The obvious candidate for this is the classical α effect (Parker 1955). Some studies have included α effect in the BL dynamo models to recover the models from these quiescent episodes (Karak and Choudhuri 2013; Hazra et al. 2014; Ölçek et al. 2019). However, recent

observations show that the Maunder minimum was not as deep as it was thought earlier (e.g., Usoskin et al. 2015; Zolotova and Ponyavin 2016). Also, the small sunspots and the BMRs, which do not appear as sunspots in today's telescope (Jha et al. 2020), were not observed during Maunder minimum. These BMRs also show a systematic tilt and Joy's law (Jha et al. 2020), which can generate some poloidal field during Maunder-like grand minimum as demonstrated by Karak and Miesch (2018). The downward turbulent pumping helps in reducing the diffusion of the poloidal field (Karak and Cameron 2016), and thus, even a weak poloidal field produced through the decay of a few BMRs during the grand minimum can successfully recover the Sun to normal phase. Another comment about the operation of BL dynamo in other solar-type stars. Possibly, the BMRs are also produced in other stars, and they are tilted. With the increase of rotation rate, both the tilt and latitude of the emergence of BMR increase (Schuessler and Solanki 1992). However, the tilt cannot increase beyond 90°. This can cause saturation of magnetic field in rapidly rotating stars (Kitchatinov and Olemskov 2016). The increase in the latitude of emergence can cause a decrease in the magnetic field (latitude quenching; Jiang 2020; Karak 2020). Karak et al. (2014); Hazra et al. (2019); Karak et al. (2020); Vashishth et al. (2021); Vashishth et al. (2023) have utilized BL dynamo models to explain some aspects of the stellar magnetic cycles, including the saturation of the magnetic field in rapidly rotating stars and the variation of the number of grand minima and cycle variability with the rotation rates of stars. We hope future observations will help to validate the BL dynamo theory in other stars.

6. Acknowledgements

Author thanks the International Astronomical Union for the travel grant to attend the IAU Symposium 365 in Yerevan, Armenia. The partial support from the Ramanujan Fellowship (project no SB/S2/RJN-017/2018) is gratefully acknowledged.

References

- Albert, C., Ferriz-Mas, A., Gaia, F., & Ulzega, S. 2021, Can Stochastic Resonance Explain Recurrence of Grand Minima? *Astrophys. J*, 916(2), L9.
- Babcock, H. W. 1961, The Topology of the Sun's Magnetic Field and the 22-YEAR Cycle. Astrophys. J, 133, 572.
- Baliunas, S. L., Donahue, R. A., Soon, W. H., Horne, J. H., Frazer, J., Woodard–Eklund, L., Bradford, M., Rao, L. M., Wilson, O. C., Zhang, Q., Bennett, W., Briggs, J., Carroll, S. M., Duncan, D. K., Figueroa, D., Lanning, H. H., Misch, T., Mueller, J., Noyes, R. W., Poppe, D., Porter, A. C., Robinson, C. R., Russell, J., Shelton, J. C., Soyumer, T., Vaughan, A. H., & Whitney, J. H. 1995, Chromospheric variations in main-sequence stars. Astrophys. J, 438, 269–287.
- Baumann, I., Schmitt, D., Schüssler, M., & Solanki, S. K. 2004, Evolution of the large-scale magnetic field on the solar surface: A parameter study. *Astrophys. J*, 426, 1075–1091.
- Bhowmik, P., Jiang, J., Upton, L., Lemerle, A., & Nandy, D. 2023, Physical Models for Solar Cycle Predictions. *Space Sci. Rev.*, 219(5), 40.
- Biswas, A., Karak, B. B., & Cameron, R. 2022, Toroidal Flux Loss due to Flux Emergence Explains why Solar Cycles Rise Differently but Decay in a Similar Way. *Phys. Rev. Lett.*, 129(24), 241102.
- Biswas, A., Karak, B. B., & Kumar, P. 2023, a Exploring the reliability of polar field rise rate as a precursor for an early prediction of solar cycle. *MNRAS*, 526a(3), 3994–4003.
- Biswas, A., Karak, B. B., Usoskin, I., & Weisshaar, E. 2023,b Long-Term Modulation of Solar Cycles. Space Sci. Rev., 219b(3), 19.
- Cameron, R. & Schüssler, M. 2015, The crucial role of surface magnetic fields for the solar dynamo. Science, 347, 1333–1335.

- Cameron, R. H. & Schüssler, M. 2012, Are the strengths of solar cycles determined by converging flows towards the activity belts? Astrophys. J, 548, A57.
- Cameron, R. H. & Schüssler, M. 2016, The turbulent diffusion of toroidal magnetic flux as inferred from properties of the sunspot butterfly diagram. *Astrophys. J*, 591, A46.
- Cameron, R. H. & Schüssler, M. 2017, Understanding Solar Cycle Variability. Astrophys. J, 843(2), 111.
- Cameron, R. H. & Schüssler, M. 2023, Observationally Guided Models for the Solar Dynamo and the Role of the Surface Field. Space Sci. Rev., 219(7), 60.
- Charbonneau, P. 2020, Dynamo models of the solar cycle. Living Reviews in Solar Physics, 17(1), 4.
- Choudhuri, A. R., Chatterjee, P., & Jiang, J. 2007, Predicting Solar Cycle 24 With a Solar Dynamo Model. *Physical Review Letters*, 98(13), 131103.
- Choudhuri, A. R. & Karak, B. B. 2009, A possible explanation of the Maunder minimum from a flux transport dynamo model. *Res. Astron. Astrophys.*, 9, 953–958.
- Choudhuri, A. R. & Karak, B. B. 2012, Origin of Grand Minima in Sunspot Cycles. *Phys. Rev. Lett.*, 109(17), 171103.
- D'Silva, S. & Choudhuri, A. R. 1993, A theoretical model for tilts of bipolar magnetic regions. Astrophys. J, 272, 621.
- Garg, S., Karak, B. B., Egeland, R., Soon, W., & Baliunas, S. 2019, Waldmeier Effect in Stellar Cycles. Astrophys. J, 886(2), 132.
- Gizon, L., Duvall, T. L., J., & Larsen, R. M. Probing Surface Flows and Magnetic Activity with Time-Distance Helioseismology. In Brekke, P., Fleck, B., & Gurman, J. B., editors, Recent Insights into the Physics of the Sun and Heliosphere: Highlights from SOHO and Other Space Missions 2001., volume 203, 189.
- Golubeva, E. M., Biswas, A., Khlystova, A. I., Kumar, P., & Karak, B. B. 2023, Probing the variations in the timing of the Sun's polar magnetic field reversals through observations and surface flux transport simulations. *MNRAS*, 525(2), 1758–1768.
- González Hernández, I., Kholikov, S., Hill, F., Howe, R., & Komm, R. 2008, Subsurface Meridional Circulation in the Active Belts. Sol Phys, 252(2), 235–245.
- Hathaway, D. H. 2015, The Solar Cycle. Living Reviews in Solar Physics, 12(1), 4.
- Hazra, G., Jiang, J., Karak, B., & Kitchatinov, L. 2019, Stellar Cycles with Dynamo. Astrophys. J. submitted, 000, 00.
- Hazra, S., Passos, D., & Nandy, D. 2014, A Stochastically Forced Time Delay Solar Dynamo Model: Self-consistent Recovery from a Maunder-like Grand Minimum Necessitates a Meanfield Alpha Effect. Astrophys. J, 789, 5.
- Jha, B. K., Karak, B. B., Mandal, S., & Banerjee, D. 2020, Magnetic Field Dependence of Bipolar Magnetic Region Tilts on the Sun: Indication of Tilt Quenching. Astrophys. J, 889(1), L19.
- Jiang, J. 2020, Nonlinear Mechanisms that Regulate the Solar Cycle Amplitude. Astrophys. J, 900(1), 19.
- Jiang, J., Chatterjee, P., & Choudhuri, A. R. 2007, Solar activity forecast with a dynamo model. MNRAS, 381, 1527–1542.
- Jiang, J., Işik, E., Cameron, R. H., Schmitt, D., & Schüssler, M. 2010, The Effect of Activity-related Meridional Flow Modulation on the Strength of the Solar Polar Magnetic Field. Astrophys. J, 717(1), 597–602.
- Jiao, Q., Jiang, J., & Wang, Z.-F. 2021, Sunspot tilt angles revisited: Dependence on the solar cycle strength. Astrophys. J, 653, A27.
- Karak, B. B. 2010, Importance of Meridional Circulation in Flux Transport Dynamo: The Possibility of a Maunder-like Grand Minimum. Astrophys. J, 724, 1021–1029.
- Karak, B. B. 2020, Dynamo Saturation through the Latitudinal Variation of Bipolar Magnetic Regions in the Sun. Astrophys. J, 901(2), L35.
- Karak, B. B. 2023, Models for the long-term variations of solar activity. Living Reviews in Solar Physics, 20(1), 3.

- Karak, B. B. & Cameron, R. 2016, Babcock-Leighton Solar Dynamo: The Role of Downward Pumping and the Equatorward Propagation of Activity. Astrophys. J, 832, 94.
- Karak, B. B. & Choudhuri, A. R. 2011, The Waldmeier effect and the flux transport solar dynamo. MNRAS, 410, 1503–1512.
- Karak, B. B. & Choudhuri, A. R. 2012, Quenching of Meridional Circulation in Flux Transport Dynamo Models. Sol Phys, 278, 137–148.
- Karak, B. B. & Choudhuri, A. R. 2013, Studies of grand minima in sunspot cycles by using a flux transport solar dynamo model. Res. Astron. Astrophys., 13, 1339–1357.
- Karak, B. B., Jiang, J., Miesch, M. S., Charbonneau, P., & Choudhuri, A. R. 2014, a Flux Transport Dynamos: From Kinematics to Dynamics. Space Sci. Rev., 186a, 561–602.
- Karak, B. B., Kitchatinov, L. L., & Brandenburg, A. 2015, Hysteresis between Distinct Modes of Turbulent Dynamos. Astrophys. J, 803, 95.
- Karak, B. B., Kitchatinov, L. L., & Choudhuri, A. R. 2014,b A Dynamo Model of Magnetic Activity in Solar-like Stars with Different Rotational Velocities. Astrophys. J, 791b, 59.
- Karak, B. B., Mandal, S., & Banerjee, D. 2018, Double Peaks of the Solar Cycle: An Explanation from a Dynamo Model. *Astrophys. J*, 866(1), 17.
- Karak, B. B. & Miesch, M. 2017, Solar Cycle Variability Induced by Tilt Angle Scatter in a Babcock-Leighton Solar Dynamo Model. Astrophys. J, 847, 69.
- Karak, B. B. & Miesch, M. 2018, Recovery from Maunder-like Grand Minima in a Babcock– Leighton Solar Dynamo Model. Astrophys. J, 860, L26.
- Karak, B. B., Tomar, A., & Vashishth, V. 2020, Stellar dynamos with solar and antisolar differential rotations: Implications to magnetic cycles of slowly rotating stars. MNRAS, 491(3), 3155–3164.
- Kitchatinov, L. & Nepomnyashchikh, A. 2017, How supercritical are stellar dynamos, or why do old main-sequence dwarfs not obey gyrochronology? MNRAS, 470(3), 3124–3130.
- Kitchatinov, L. L. & Olemskoy, S. V. 2011, Does the Babcock–Leighton mechanism operate on the Sun? Astronomy Letters, 37, 656–658.
- Kitchatinov, L. L. & Olemskoy, S. V. 2016, Dynamo model for grand maxima of solar activity: can superflares occur on the Sun? MNRAS, 459(4), 4353–4359.
- Kumar, P., Biswas, A., & Karak, B. B. 2022, Physical link of the polar field buildup with the Waldmeier effect broadens the scope of early solar cycle prediction: Cycle 25 is likely to be slightly stronger than Cycle 24. MNRAS, 513(1), L112–L116.
- Kumar, P., Karak, B. B., & Sreedevi, A. 2023, . MNRAS, submitted.
- Kumar, P., Karak, B. B., & Vashishth, V. 2021, Supercriticality of the Dynamo Limits the Memory of the Polar Field to One Cycle. Astrophys. J, 913a(1), 65.
- Kumar, P., Nagy, M., Lemerle, A., Karak, B. B., & Petrovay, K. 2021,b The Polar Precursor Method for Solar Cycle Prediction: Comparison of Predictors and Their Temporal Range. Astrophys. J, 909b(1), 87.
- Leighton, R. B. 1964, Transport of Magnetic Fields on the Sun. Astrophys. J, 140, 1547.
- Lemerle, A. & Charbonneau, P. 2017, A Coupled $2 \times 2D$ Babcock–Leighton Solar Dynamo Model. II. Reference Dynamo Solutions. *Astrophys. J*, 834, 133.
- Mandal, S., Karak, B. B., & Banerjee, D. 2017, Latitude Distribution of Sunspots: Analysis Using Sunspot Data and a Dynamo Model. *Astrophys. J*, 851, 70.
- Martin–Belda, D. & Cameron, R. H. 2017, Inflows towards active regions and the modulation of the solar cycle: A parameter study. *Astrophys. J*, 597, A21.
- Miesch, M. S. & Dikpati, M. 2014, A Three-dimensional Babcock–Leighton Solar Dynamo Model. $Astrophys.\ J,\ 785,\ L8.$
- Miesch, M. S. & Teweldebirhan, K. 2016, A three-dimensional Babcock-Leighton solar dynamo model: Initial results with axisymmetric flows. Advances in Space Research, 58(8), 1571–1588.
- Mordvinov, A. V., Karak, B. B., Banerjee, D., Golubeva, E. M., Khlystova, A. I., Zhukova, A. V., & Kumar, P. 2022, Evolution of the Sun's activity and the poleward transport of remnant magnetic flux in Cycles 21-24. *MNRAS*, 510(1), 1331–1339.

- Muñoz-Jaramillo, A., Dasi-Espuig, M., Balmaceda, L. A., & DeLuca, E. E. 2013, Solar Cycle Propagation, Memory, and Prediction: Insights from a Century of Magnetic Proxies. *Astrophys. J*, 767, L25.
- Nagy, M., Lemerle, A., & Charbonneau, P. 2020, Impact of nonlinear surface inflows into activity belts on the solar dynamo. *Journal of Space Weather and Space Climate*, 10, 62.
- Nagy, M., Lemerle, A., Labonville, F., Petrovay, K., & Charbonneau, P. 2017, The Effect of "Rogue" Active Regions on the Solar Cycle. Sol Phys, 292, 167.
- Nandy, D. & Choudhuri, A. R. 2000, The Role of Magnetic Buoyancy in a Babcock-Leighton Type Solar Dynamo. Journal of Astrophysics and Astronomy, 21, 381.
- Ölçek, D., Charbonneau, P., Lemerle, A., Longpré, G., & Boileau, F. 2019, Grand Activity Minima and Maxima via Dual Dynamos. Sol Phys, 294(7), 99.
- Olemskoy, S. V. & Kitchatinov, L. L. 2013, Grand Minima and North-South Asymmetry of Solar Activity. Astrophys. J, 777, 71.
- Parker, E. N. 1955, Hydromagnetic Dynamo Models. Astrophys. J, 122, 293.
- Passos, D., Nandy, D., Hazra, S., & Lopes, I. 2014, A solar dynamo model driven by mean-field alpha and Babcock—Leighton sources: fluctuations, grand-minima-maxima, and hemispheric asymmetry in sunspot cycles. *Astrophys. J*, 563, A18.
- Petrovay, K. 2020, Solar cycle prediction. Living Reviews in Solar Physics, 17(1), 2.
- Priyal, M., Banerjee, D., Karak, B. B., Muñoz-Jaramillo, A., Ravindra, B., Choudhuri, A. R., & Singh, J. 2014, Polar Network Index as a Magnetic Proxy for the Solar Cycle Studies. Astrophys. J, 793, L4.
- Schuessler, M. & Solanki, S. K. 1992, Why rapid rotators have polar spots. Astrophys. J, 264, L13-L16.
- Sreedevi, A., Jha, B. K., Karak, B. B., & Banerjee, D. 2023, AutoTAB: Automatic Tracking Algorithm for Bipolar Magnetic Regions. *Astrophys. J Supplement Series*, 268(2), 58.
- Stenflo, J. O. & Kosovichev, A. G. 2012, Bipolar Magnetic Regions on the Sun: Global Analysis of the SOHO/MDI Data Set. Astrophys. J, 745, 129.
- Teweldebirhan, K., Miesch, M., & Gibson, S. 2023, Inflows towards Bipolar Magnetic Active Regions and Their Nonlinear Impact on a Three-Dimensional Babcock–Leighton Solar Dynamo Model. arXiv e-prints., arXiv:2310.00738.
- Tripathi, B., Nandy, D., & Banerjee, S. 2021, Stellar mid-life crisis: subcritical magnetic dynamos of solar-like stars and the breakdown of gyrochronology. MNRAS, 506(1), L50–L54.
- Upton, L. & Hathaway, D. H. 2014, Effects of Meridional Flow Variations on Solar Cycles 23 and 24. Astrophys. J, 792(2), 142.
- Usoskin, I. G. 2023, A history of solar activity over millennia. *Living Reviews in Solar Physics*, 20(1), 2.
- Usoskin, I. G., Arlt, R., Asvestari, E., Hawkins, E., Käpylä, M., Kovaltsov, G. A., Krivova, N.,
 Lockwood, M., Mursula, K., O'Reilly, J., Owens, M., Scott, C. J., Sokoloff, D. D., Solanki,
 S. K., Soon, W., & Vaquero, J. M. 2015, The Maunder minimum (1645-1715) was indeed
 a grand minimum: A reassessment of multiple datasets. Astrophys. J, 581, A95.
- Vashishth, V., Karak, B. B., & Kitchatinov, L. 2021, Subcritical dynamo and hysteresis in a Babcock–Leighton type kinematic dynamo model. *Research in Astronomy and Astrophysics*, 21(10), 266.
- Vashishth, V., Karak, B. B., & Kitchatinov, L. 2023, Dynamo modelling for cycle variability and occurrence of grand minima in Sun-like stars: rotation rate dependence. MNRAS, 522(2), 2601–2610.
- Waldmeier, M. 1955, Ergebnisse und Probleme der Sonnenforschung. Ergebnisse und Probleme der Sonnenforschung (Leipzig: Geest & Portig),.
- Wang, Y.-M. & Sheeley, N. R. 2009, Understanding the Geomagnetic Precursor of the Solar Cycle. Astrophys. J, 694, L11–L15.
- Zolotova, N. V. & Ponyavin, D. I. 2016, How Deep Was the Maunder Minimum? Sol Phys, 291, 2869–2890.