





# Data-driven state-space and Koopman operator models of coherent state dynamics on invariant manifolds

# C. Ricardo Constante-Amores<sup>1</sup> and Michael D. Graham<sup>1</sup>,†

<sup>1</sup>Department of Chemical and Biological Engineering, University of Wisconsin-Madison, Madison, WI 53706, USA

(Received 7 December 2023; revised 25 January 2024; accepted 6 March 2024)

The accurate simulation of complex dynamics in fluid flows demands a substantial number of degrees of freedom, i.e. a high-dimensional state space. Nevertheless, the swift attenuation of small-scale perturbations due to viscous diffusion permits in principle the representation of these flows using a significantly reduced dimensionality. Over time, the dynamics of such flows evolves towards a finite-dimensional invariant manifold. Using only data from direct numerical simulations, in the present work we identify the manifold and determine evolution equations for the dynamics on it. We use an advanced autoencoder framework to automatically estimate the intrinsic dimension of the manifold and provide an orthogonal coordinate system. Then, we learn the dynamics by determining an equation on the manifold by using both a function-space approach (approximating the Koopman operator) and a state-space approach (approximating the vector field on the manifold). We apply this method to exact coherent states for Kolmogorov flow and minimal flow unit pipe flow. Fully resolved simulations for these cases require  $O(10^3)$  and  $O(10^5)$  degrees of freedom, respectively, and we build models with two or three degrees of freedom that faithfully capture the dynamics of these flows. For these examples, both the state-space and function-space time evaluations provide highly accurate predictions of the long-time dynamics in manifold coordinates.

Key words: pipe flow, low-dimensional models

#### 1. Introduction

The Navier-Stokes equations (NSE) are dissipative partial differential equations (PDE) that describe the motion of fluid flows. When they have complex dynamics, their description requires a large number of degrees of freedom – a high state-space

† Email address for correspondence: mdgraham@wisc.edu

© The Author(s), 2024. Published by Cambridge University Press. This is an Open Access article, distributed under the terms of the Creative Commons Attribution licence (https://creativecommons.org/licenses/by/4.0), which permits unrestricted re-use, distribution, and reproduction in any medium, provided the original work is properly cited.

dimension – to accurately resolve their dynamics. However, due to the fast damping of small scales by viscous diffusion, the long-time dynamics relaxes to a finite-dimensional surface in state space, an invariant manifold  $\mathcal{M}$  of embedding dimension  $d_{\mathcal{M}}$  (Foias, Manley & Temam 1988; Temam 1989; Zelik 2022). The long-time dynamics on  $\mathcal M$  follows a set of ordinary differential equations (ODE) in  $d_{\mathcal{M}}$  dimensions; since  $\mathcal{M}$  is invariant under the dynamics, the vector field defined on  $\mathcal{M}$  remains tangential to  $\mathcal{M}$ . Classical data-driven methods for dimension reduction, such as proper orthogonal decomposition (POD), approximate this manifold as a flat surface, but for complex flows, this linear approximation is severely limited (Holmes et al. 2012). Deep neural networks have been used to discover the global invariant manifold coordinates for complex chaotic systems such as the Kuramoto-Sivashinsky equation, channel flow, Kolmogorov flow or turbulent planar Couette flow (Milano & Koumoutsakos 2002; Linot & Graham 2020; Page, Brenner & Kerswell 2021; Linot & Graham 2023; Pérez De Jesús & Graham 2023; Zeng & Graham 2023). Floryan & Graham (2022) recently introduced an approach in which the global manifold is split into local charts to identify the intrinsic dimensionality of the manifold (i.e. minimal-dimensional representation of a manifold often necessitates multiple local charts). This approach is natural for dealing with discrete symmetries, as illustrated in Pérez-De-Jesús, Linot & Graham (2023). In the present work, we only consider global coordinates in the embedding dimension of the manifold.

Turbulent flows exhibit patterns that persist in space and time, often called coherent structures (Waleffe 2001; Kawahara, Uhlmann & van Veen 2012; Graham & Floryan 2021). In some cases, non-turbulent exact solutions to the NSE exist that closely resemble these structures; these have been referred to as exact coherent structures (ECS). There are several ECS types: steady or equilibrium solutions, periodic orbits, travelling waves and relative periodic orbits. The dynamical point of view of turbulence describes turbulence as a state space populated with simple invariant solutions whose stable and unstable manifolds form a framework that guides the trajectory of turbulent flow as it transitions between the neighbourhoods of different solutions. Thus, these simple invariant solutions can be used to reproduce statistical quantities of the spatio-temporally-chaotic systems. This idea has driven great scientific interest in finding ECS for Couette, pipe and Kolmogorov flows (Nagata 1990; Waleffe 2001; Wedin & Kerswell 2004; Li, Xi & Graham 2006; Page & Kerswell 2020).

Our aim in the present work is to apply data-driven modelling methods for time evolution of exact coherent states on the invariant manifolds where they lie. Consider first full-state data x that live in an N-dimensional ambient space  $\mathbb{R}^N$ , where  $\mathrm{d}x/\mathrm{d}t = f(x)$ governs the evolution of this state over time. When x is mapped into the coordinates of an invariant manifold, denoted  $h \in \mathbb{R}^{d_{\mathcal{M}}}$ , a corresponding evolution equation in these coordinates can be formulated: dh/dt = g(h). To learn this equation of evolution either a state-space or function-space approach can be applied; we introduce these here and provide further details in § 2. The learning goal of the state-space modelling focuses on finding an accurate representation of g. A popular method for low-dimensional systems when data dh/dt is available is the sparse identification of nonlinear dynamics (SINDy) (Brunton, Proctor & Kutz 2016); SINDy uses sparse regression on a dictionary of terms representing the vector field, and has been widely applied to systems where these have simple structures. A more general framework, known as neural ODE (NODE) (Chen et al. 2019), represents the vector field g as a neural network and does not require data on time derivatives. It has been applied to complex chaotic systems (Linot & Graham 2022, 2023) and will be used here. Function-space modelling is based on the Koopman operator, a linear infinite-dimensional operator that evolves observables of the state space forward in time

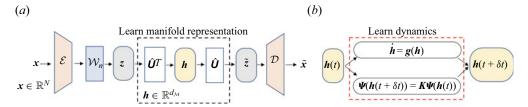


Figure 1. (a) Representation of the framework for identifying  $d_{\mathcal{M}}$  and  $\mathcal{M}$  coordinates. (b) Forecasting on the manifold coordinates using either NODE or Koopman.

(Koopman 1931; Lasota & Mackey 1994). To approximate the Koopman operator, a leading method is the dynamic mode decomposition (DMD) which considers the state as the only observable, making it essentially a linear state-space model (Rowley et al. 2009; Schmid 2010). Other methods have been proposed to lift the state into a higher-dimensional feature space, such as the extended DMD (EDMD) that uses a dictionary of observables where the dictionary is chosen to be Hermite or Legendre polynomial functions of the state (Williams, Kevrekidis & Rowley 2014). However, without knowledge of the underlying dynamics, it is difficult to choose a good set of dictionary elements, and data-driven approaches have emerged for learning Koopman embeddings (Lusch, Kutz & Brunton 2018; Kaiser, Kutz & Brunton 2021). One of these approaches is EDMD with dictionary learning (EDMD-DL), in which neural networks are trained as dictionaries to map the state to a set of observables, which are evolved forward with a linear operator (Li et al. 2017; Constante-Amores, Linot & Graham 2024). In this work we are applying the Koopman operator theory to the inertial manifold theory. Nakao & Mezic (2020) and Mezic (2020) showed that inertial manifolds correspond to joint zero-level sets of Koopman eigenfunctions. We also note that the Koopman theory has been applied to systems with continuous spectrum, see Arbabi & Mezić (2017) and Colbrook, Ayton & Szöke (2023).

In this work, we address data-driven modelling from a dynamical system perspective. We show that both state-space and function-space approaches are highly effective when coupled with dimension reduction for exact coherent states of the NSE for Kolmogorov flow and pipe flow. The rest of this article is organised as follows: § 2 presents the framework of our methodology. Section 3 provides a discussion of the results, and concluding remarks are summarised in § 4.

#### 2. Framework

Here we describe the framework to identify the intrinsic manifold dimension  $d_{\mathcal{M}}$ , the mapping between  $\mathcal{M}$  and the full state spaces, and learn the time-evolution model for the dynamics in  $\mathcal{M}$ . See figure 1 for a schematic representation. We assume that our data comes in the form of snapshots, each representing the full state from a long time series obtained through a fully resolved direct numerical simulation. With the full space, we use a recently developed IRMAE-WD (implicit rank-minimising autoencoder-weight decay) autoencoder architecture (Zeng & Graham 2023) to identify the mapping into the manifold coordinates  $h = \chi(\tilde{x})$ , along with a mapping back  $\tilde{x} = \tilde{\chi}(h)$ , so these functions can in principle reconstruct the state (i.e.  $x = \tilde{x}$ ). The autoencoder is formed by standard nonlinear encoder and decoder networks denoted  $\mathcal{E}$  and  $\mathcal{D}$ , respectively, with n additional linear layers with weight matrices  $W_1, W_2, \ldots, W_n$  (of size  $d_z \times d_z$ ) signified by  $\mathcal{W}_n$  in figure 1 between them (see table 1 for the architectures of the networks used in

Case	Function	Shape	Activation	Learning rate
Kolmogorov flow	Χ Ř Ψ	$1024/5000/1000/d_z$ $d_z/1000/5000/1024$ $d_M/100/100/\Psi + d_M$	sig/sig/lin sig/sig/lin elu/elu/elu/elu	$[10^{-3}, 10^{-4}]$ $[10^{-3}, 10^{-4}]$ $[10^{-3}, 10^{-4}]$
Pipe flow	g X X ¥	$d_{\mathcal{M}}/200/200/d_{\mathcal{M}}$ $508/2000/1000/d_z$ $d_z/1000/2000/508$ $d_{\mathcal{M}}/100/100/100/\Psi + d_{\mathcal{M}}$	sig/sig/lin sig/sig/lin sig/sig/lin elu/elu/elu	$[10^{-3}, 10^{-4}]$ $[10^{-3}, 10^{-4}]$ $[10^{-3}, 10^{-4}]$ $[10^{-3}, 10^{-4}]$
	g	$d_{\mathcal{M}}/200/200/d_{\mathcal{M}}$	sig/sig/lin	$[10^{-3}, 10^{-4}]$

Table 1. Neural networks architectures. Between the  $\mathcal{E}$  and  $\mathcal{D}$ , there are n sequential linear layers  $\mathcal{W}_i$  of shape  $d_z \times d_z$  (i.e. n=4 and  $d_z=10$ ).

this work). The encoder finds a compact representation  $z \in \mathbb{R}^{d_z}$ , and the decoder performs the inverse operation. The additional linear layers promote minimisation of the rank of the data covariance in the latent representation, precisely aligning with the dimension of the underlying manifold. Post-training, a singular value decomposition (SVD) is applied to the covariance matrix of the latent data matrix z yielding matrices of singular vectors  $\boldsymbol{U}$ , and singular values  $\boldsymbol{S}$ . Then, we can recast z in the orthogonal basis given by the columns of  $\boldsymbol{U}$  by defining  $\boldsymbol{h}^\times = \boldsymbol{U}^T z \in \mathbb{R}^{d_z}$ , in which each coordinate of  $\boldsymbol{h}^\times$  is ordered by contribution. This framework reveals the manifold dimension  $d_{\mathcal{M}}$  as the number of significant singular values, indicating that a coordinate representation exists in which the data spans  $d_{\mathcal{M}}$  directions. Thus, the encoded data avoids spanning directions associated with nearly zero singular values (i.e.  $\boldsymbol{U}\boldsymbol{U}^Tz \approx \hat{\boldsymbol{U}}\hat{\boldsymbol{U}}^Tz$ , where  $\hat{\boldsymbol{U}}$  are the singular vectors truncated corresponding to singular values that are not nearly zero). Leveraging this insight, we extract a minimal, orthogonal coordinate system by projecting z onto the range of  $\hat{\boldsymbol{U}}$ , resulting in a minimal representation  $\boldsymbol{h} = \hat{\boldsymbol{U}}^Tz \in \mathbb{R}^{d_{\mathcal{M}}}$ . In summary,  $\chi$  is defined by  $\chi(\boldsymbol{x}) = \hat{\boldsymbol{U}}^T(\mathcal{W}_n(\mathcal{E}(\boldsymbol{x})))$ , while  $\tilde{\chi}(\boldsymbol{h}) = \mathcal{D}(\hat{\boldsymbol{U}}\boldsymbol{h})$ .

In the NODE framework for modelling state-space time evolution, we represent the vector field  $\mathbf{g}$  on the manifold as a neural network with weights  $\theta_f$  (Linot & Graham 2022, 2023). For a given  $\mathbf{g}$ , we can time-integrate the dynamical system between t and  $t + \delta t$  to yield a prediction  $\tilde{\mathbf{h}}(t + \delta t)$ , i.e.  $\tilde{\mathbf{h}}(t + \delta t) = \mathbf{h}(t) + \int_t^{t+\delta t} \mathbf{g}(\mathbf{h}(t'); \theta_f) \, dt'$ . Given data for  $\mathbf{h}(t)$  and  $\mathbf{h}(t + \delta t)$  for a long time series, we can train  $\mathbf{g}$  to minimise the  $L_2$  difference between the prediction  $\tilde{\mathbf{h}}(t + \delta t)$  and the known data  $\mathbf{h}(t + \delta t)$ . We use automatic differentiation to determine the derivatives of  $\mathbf{g}$  with respect to  $\theta_f$ . In some applications of NODE to complex dynamical systems, it has been found useful to add a stabilisation term to prevent drift away from the attractor (Linot et al. 2023a). We did not find this to be necessary here.

The function-space approach to time evolution is based on the infinite-dimensional linear Koopman operator  $\mathcal{K}_{\delta t}$ , which describes the evolution of an arbitrary observable G(h) from time t to time  $t + \delta t$ :  $G(h(t + \delta t)) = \mathcal{K}_{\delta t}G(h(t))$  (Koopman 1931; Lasota & Mackey 1994; Mezic 2023). The tradeoff for gaining linearity is that  $\mathcal{K}_{\delta t}$  is also infinite-dimensional, requiring for implementation some finite-dimensional truncation of the space of observables. Here we use a variant of the 'extended dynamic mode decomposition-dictionary learning' approach which performs time integration of the linear system governing the evolution in the space of observables (Li *et al.* 2017; Constante-Amores *et al.* 2024). Given a vector of observables  $\Psi(h(t))$ , now there is a

matrix-valued approximate Koopman operator K such that the evolution of observables is approximated by  $\Psi(h(t+\delta t)) = K\Psi(h(t))$ . Given a matrix of observables, whose columns are the vector of observables at different times,  $\psi(t) = [\Psi(h(t_1)), \Psi(h(t_2)) \dots]$  and its corresponding matrix at  $t + \delta t$ ,  $\psi(t + \delta t) = [\Psi(h(t_1 + \delta t)), \Psi(h(t_2 + \delta t)) \dots]$ , the approximate matrix-valued Koopman operator is defined as the least-squares solution  $K = \psi(t + \delta t)\psi(t)^{\dagger}$ , where  $\dagger$  superscript denotes the Moore–Penrose pseudoinverse. We aim to minimise  $\mathcal{L}(h, \theta) = ||\psi(h, t + \delta t; \theta)(\mathcal{I} - (\psi(h, t; \theta)^{\dagger}\psi(h, t; \theta))||_F$ , where  $\mathcal{I}$  and  $\theta$  stand for the identity matrix and the weights of the neural networks, respectively. Due to advancements in automatic differentiation, we can now compute the gradient of  $\partial \mathcal{L}/\partial \theta$  directly, enabling us to find K and the set of observables  $\Psi(h)$  simultaneously using the Adam optimiser (Kingma & Ba 2014). For more details, we refer to Constante-Amores  $et\ al.\ (2024)$ , in which this Koopman methodology is extensively explained.

#### 3. Results

# 3.1. Kolmogorov flow

We consider monochromatically forced, two-dimensional turbulence in a doubly periodic domain ('Kolmogorov' flow), for which the governing equations are solved in a domain of size  $(x, y) = [0, 2\pi] \times [0, 2\pi]$ . The governing equations are

$$\nabla \cdot \boldsymbol{u} = 0, \quad \frac{\partial \boldsymbol{u}}{\partial t} + \boldsymbol{u} \cdot \nabla \boldsymbol{u} + \nabla p = \frac{1}{Re} \nabla^2 \boldsymbol{u} + \sin(n_f y) \boldsymbol{e}_x,$$
 (3.1*a*,*b*)

where Re and  $n_f$  are the Reynolds number  $Re = \sqrt{\chi_f} (L_y/2\pi)^{3/2}/\nu$  (here  $\chi_f, L_y$  and  $\nu$  stand for the forcing amplitude, the height of the computational domain and kinematic viscosity, respectively), and the forcing wavelength, respectively. We assume a forcing wavelength  $n_f = 2$ , as done previously by Pérez De Jesús & Graham (2023). The dissipation rate and power input for this system are given, respectively, by  $(D = \langle |\nabla u^2| \rangle_V / Re)$ , and  $(I = \langle u \sin(n_f y) \rangle_V)$ , where the volume average is defined as  $\langle v_V = 1/(4\pi^2) \int_0^{2\pi} \int_0^{2\pi} dx \, dy$ .

We consider cases with Re = 10 and Re = 12, where a stable travelling wave (TW) and a stable relative periodic orbit (RPO) exist, respectively. Data was generated using the vorticity representation with  $\Delta t = 0.005$  on a grid of  $[N_x, N_y] = [32, 32]$  (e.g.  $\omega \in \mathbb{R}^{1024}$ ) following the pseudospectral scheme described by Chandler & Kerswell (2013). Simulations were initialised from random divergence-free initial conditions, and evolved forward in time to  $10^5$  time units. We drop the early transient dynamics and select  $10^4$  snapshots of the flow field, separated by  $\delta t = 5$  and  $\delta t = 0.5$  time units for Re = 10 and Re = 12, respectively. We do an 80%/20% split for training and testing, respectively. The neural network training uses only the training data, and all comparisons use test data unless otherwise specified. Finally, we note that Kolmogorov flow has a continuous translation symmetry as well as several discrete symmetries. While we have not done so here, it is possible to exploit these to further improve the effectiveness of data-driven models (Linot & Graham 2020, 2023; Pérez-De-Jesús et al. 2023).

#### 3.1.1. A TW at Re = 10

Figure 2(a) shows the singular values  $\sigma_i$  resulting from performing the SVD on the covariance matrix of the latent data matrix z generated with IRMAE-WD for a TW with period T=161.45. The singular values for i>2 drop to  $\approx 10^{-6}$  indicating that  $d_{\mathcal{M}}=2$ . This is the right embedding dimension for a TW, as the embedding dimension for a limit cycle is two.

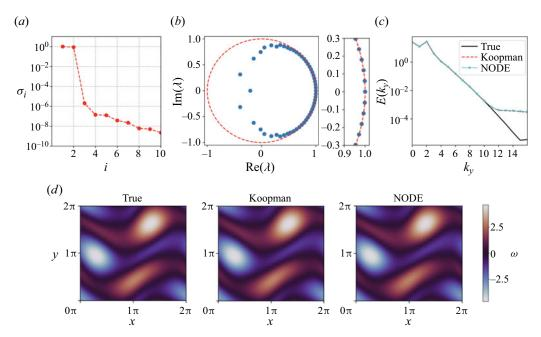


Figure 2. Kolmogorov flow with Re = 10: travelling wave regime. (a) Identification of  $\mathcal{M}$ : normalised singular values of the latent space data with a drop at  $d_{\mathcal{M}} = 2$ . (b) Eigenvalues of the approximate Koopman operator (the right panel shows a magnified view of the eigenvalues). (c) Energy spectrum. (d) Snapshots of the vorticity field for the ground truth and models after 5000 time units evolved with the same initial condition.

Once we have found the mapping to the manifold coordinates, we apply both the function and state approaches, evolving the same initial condition forward in time out to 5000 time units (e.g. 30.96 periods). Figure 2(b) shows the eigenvalues,  $\lambda_k$ , of the approximated Koopman operator (with 50 dictionary elements), and some of them are located on the unit circle, i.e.  $|\lambda_k| = 1$ , implying that the dynamics will not decay. Any contributions from an eigenfunction with  $|\lambda_k| < 1$  decay as  $t \to \infty$ , and the fact that the dynamics lives on an attractor prohibits any  $\lambda_k$  from having  $|\lambda_k| > 1$ . As shown in the magnified view of figure 2(b), the eigenvalues of the Koopman operator yields eigenvalues that are multiples of its fundamental frequency (in agreement with Mezić 2005). We also observe eigenvalues within the unit circle, a phenomenon that seems counterintuitive given that the dynamics is on-attractor, after transients have decayed; thus, all eigenvalues should inherently be on the unit circle. We attribute this characteristic to be an artefact of EDMD-DL as it has also been observed by Constante-Amores *et al.* (2024). Several approaches have been proposed to address this issue by explicitly constraining the eigenvalues to unity, as explored by Baddoo *et al.* (2023) and Colbrook (2023).

Figure 2(c) displays the spatial energy spectrum of the dynamics from the data and both data-driven time-evolution methods, demonstrating that both approaches capture faithfully the largest scales (with a peak in y-wavenumber  $k_y = 2$  corresponding to the forcing) up to a drop of three orders of magnitude that reaffirms the accuracy of both the NODE and the Koopman predictions. However, the models cannot capture the highest wavenumbers (smallest scales),  $k \ge 11$ , of the system (e.g. the discrepancies observed in the highest wavenumbers are a consequence of the dimension reduction performed through IRMAE-WD). To further evaluate the accuracy of our method to capture the long-time dynamics, we compare the average rate of dissipation and input between the true data

# Koopman and NODE in invariant manifolds

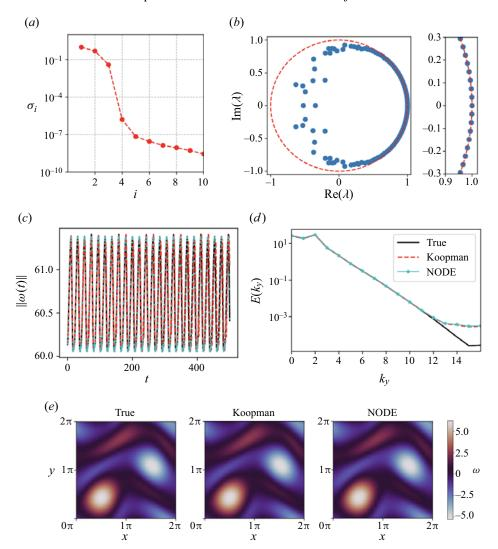


Figure 3. Kolmogorov flow with Re=12: RPO regime. (a) Identification of  $\mathcal{M}$ : normalised singular values of the latent space data with a drop at  $d_{\mathcal{M}}=3$ . (b) Eigenvalues of the Koopman operator (the right panel shows a magnified view of the eigenvalues). (c) Comparison of  $||\omega(t)||$ . (d) Energy spectrum. (e) Snapshots of  $\omega$  for the ground truth and models, after 500 time units evolved with the same initial condition.

and the models. For the true data, D = I = 0.267350, and both the NODE and Koopman approaches reproduce these with relative errors of  $<10^{-4}$ . Finally, figure 2(d) shows vorticity field snapshots of the system data and predictions after 5000 time units. Both the Koopman and NODE approaches are capable of capturing accurately the dynamics of the system in  $\mathcal{M}$ , enabling accurate predictions over extended time periods.

### 3.1.2. *The RPO at Re* = 12

Next, we consider Kolmogorov flow at Re = 12, where a stable RPO appears (with period T = 21.29). Figure 3(a) shows the singular values  $\sigma_i$  resulting from the SVD of the covariance latent data matrix. The singular values for i > 3 drop to  $\approx 10^{-6}$ , suggesting that the intrinsic dimension of the invariant manifold is  $d_{\mathcal{M}} = 3$ . This is the correct embedding

#### C.R. Constante-Amores and M.D. Graham

dimension for an RPO, as a dimension of two corresponds to the phase-aligned reference frame for a periodic orbit, and one dimension corresponds to the phase.

Now we apply the function and state approaches for the dynamics on  $\mathcal{M}$ , evolving the same initial condition in time for 500 time units (e.g. 23.48 periods). Figure 3(b) shows the eigenvalues of the Koopman operator (with 100 dictionary elements), and, identically to the previous case, some of them have unit magnitude  $|\lambda_k| = 1$ ; thus, the dynamics will neither grow nor decay as time evolves. Figures 3(c) and 3(d) displays the norm of the vorticity  $||\omega(t)||$  and the energy spectrum, respectively. For the energy spectrum, both models can capture faithfully the largest scales (with a peak in  $k_y = 2$  corresponding to the forcing) up to a drop of three orders of magnitude that reaffirms the accuracy of both NODE and Koopman predictions.

To further evaluate the accuracy of our method to capture the long-time dynamics, we compare the average rate of dissipation and input between the true data and the models. For the true data, the time averages D = I = 0.29921, while for the NODE and Koopman approaches, the predictions again differ with relative errors under  $10^{-4}$ . Finally, figure 3(d) shows a vorticity snapshot of the system after 500 time units. Our analysis reveals that both the Koopman and NODE approaches are capable of capturing accurately the dynamics of the system in  $\mathcal{M}$ , enabling accurate predictions over extended time periods as their snapshots closely matches the ground truth.

# 3.2. The RPO in minimal pipe flow

We turn our attention to an RPO with period T=26.64 in pipe flow, whose ECS have been found to closely resemble the near-wall quasistreamwise vortices that characterise wall turbulence (Willis, Cvitanović & Avila 2013). Pipe flow exhibits inherent periodicity in the azimuthal direction and maintains a consistent mean streamwise velocity. Here, the fixed-flux Reynolds number is  $Re = DU/\nu = 2500$ , where length and velocity scales are non-dimensionless by the diameter (D) and velocity (U), respectively. We consider the minimal flow unit in the m=4 rotational space ('shift-and-reflect' invariant space); thus, the computational domain  $\Omega = [1/2, 2\pi/m, \pi/\alpha] \equiv (r, \theta, z) \in [0, 1/2] \times [0, 2\pi/m] \times [0, \pi/\alpha]$ , where  $L = \pi/\alpha$  stands for the length of the pipe and  $\alpha = 1.7$  (as in previous work from Willis *et al.* 2013; Budanur *et al.* 2017). In wall units, this domain is  $\Omega^+ \approx [100, 160, 370]$ , which compares well with the minimal flow units for Couette flow and channel flow.

Data was generated with the pseudospectral code Openpipeflow with  $\Delta t = 0.01$  on a grid  $(N_r, M_\theta, K) = (64, 12, 18)$ , then, following the 3/2 rule, variables are evaluated on  $64 \times 36 \times 54$  grid points; thus,  $u \in \mathbb{R}^{124,416}$  (Willis 2017) (where  $N_r$ ,  $M_\theta$  and K correspond to the non-uniform spaced points in the radius, and the total Fourier modes in  $\theta$  and z, respectively). We ran simulations forward on time, and stored  $10^3$  time units at intervals of 0.1 time units. Pipe flow is characterised by the presence of continuous symmetries, including translation in the streamwise direction and azimuthal rotation about the pipe axis. We phase-align the data for both continuous symmetries using the first Fourier mode method of slices to improve the effectiveness of the dimension reduction process (Budanur, Borrero-Echeverry & Cvitanović 2015).

To find the manifold dimension and its coordinates, we first perform a linear dimension reduction from  $O(10^5)$  to  $O(10^2)$  with POD. Figure 4(a) displays the eigenvalues,  $\mu_i$ , of POD modes sorted in descending order. We select the leading 256 modes that capture the 99.99% of the total energy of the system. Most of these modes are characterised by being complex (i.e. two degrees of freedom), so projecting onto these modes results in a 508-dimensional POD coefficient. Next, we perform nonlinear dimension reduction

# Koopman and NODE in invariant manifolds

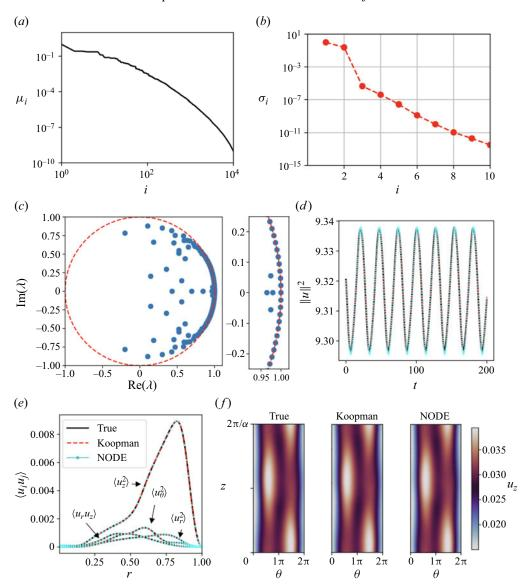


Figure 4. Pipe flow with Re = 2500: periodic orbit regime. (a) Eigenvalues of POD modes sorted in descending order. (b) Identification of  $\mathcal{M}$ : normalised singular values of the latent space data with a drop at  $d_{\mathcal{M}} = 2$ . (c) Eigenvalues of the Koopman operator (the right panel shows a magnified view of the eigenvalues). (d) Comparison of the norms of the velocity field between the models and the true data. (e) Reynolds stresses varying with the radial position from the ground truth, Koopman and NODE predictions; the labels are on the plot. (f) Two-dimensional representation of the dynamics in a z- $\theta$  plane (r = 0.496) with  $u_z$  for the true and predicted dynamics at t = 200.

in the POD coordinates using IRMAE-WD. Figure 4(b) shows the singular values  $\sigma_i$  resulting from performing SVD on the covariance matrix of the latent data matrix from the autoencoder. The singular values for i > 2 drop to  $\approx 10^{-6}$ , indicating that the dimension of the manifold is  $d_{\mathcal{M}} = 2$  which is the correct embedding dimension for an RPO, given that we have factored out the continuous symmetries as noted above. We reiterate that we have elucidated the precise embedding dimension of the manifold, commencing from an initial state dimension of  $O(10^5)$ .

Having found the mapping to  $\mathcal{M}$ , we apply both the function and state approaches on  $\mathcal{M}$ , and evolve the same initial condition forward on time out to 200 time units (e.g. 7.5 periods). Figure 4(c) shows the eigenvalues of the Koopman operator (with 100 dictionary elements), and, identically to the previous cases, some of them have unit magnitude  $|\lambda_k|=1$ ; thus, the long-time dynamics will not decay. Figure 4(d) displays time evolution of the norm of the velocity field in which the NODE and Koopman predictions can capture the true dynamics (here the norm is defined to be the  $L_2$  norm  $\|\mathbf{u}\|_2^2=(1/V)\int\mathbf{u}\cdot\mathbf{u}\,\mathrm{d}\mathbf{r}$ ), where V is the volume of the domain. To further demonstrate that the evolution of the dynamics on  $d_{\mathcal{M}}$  is sufficient to represent the state in this case, we examine the reconstruction of statistics. In figure 4(e), we show the reconstruction of four components of the Reynolds stress  $\langle u_z^2 \rangle$ ,  $\langle u_\theta^2 \rangle$ ,  $\langle u_r u_z \rangle$  and  $\langle u_r^2 \rangle$  (the remaining two components are relatively small). The Reynolds stresses evolved on  $d_{\mathcal{M}}$  closely match the ground truth. Lastly, figure 4(f) displays field snapshots in the z- $\theta$  plane (r=0.496) at t=200, respectively showing qualitatively that the models can capture perfectly the dynamics of the true system.

#### 4. Conclusion

In this study, we have presented a framework that leverages data-driven approximation of the Koopman operator, and NODE to construct minimal-dimensional models for exact coherent states to the NSE within manifold coordinates. Our approach integrates an advanced autoencoder-based method to discern the manifold dimension and coordinates describing the dynamics. Subsequently, we learn the dynamics using both function-space-based and state-space-based approaches within the invariant manifold coordinates. We have successfully applied this framework to construct models for exact coherent states found in Kolmogorov flow and minimal flow unit pipe flow. In these situations, performing fully resolved simulations would necessitate a vast number of degrees of freedom. However, through our methodology, we have effectively reduced the system's complexity from approximately  $O(10^5)$  degrees of freedom to a concise representation comprising fewer than three dimensions, which is capable of faithfully capturing the dynamics of the flow such as the Reynolds stresses for pipe flow, and the average rate of dissipation and power input for Kolmogorov flow. These results illustrate the capability of nonlinear dimension reduction with autoencoders to identify dimensions and coordinates for invariant manifolds from data in complex flows as well as the capabilities of both state-space and function-space methods for accurately predicting time evolution of the dynamics on these manifolds.

By accurately modelling coherent state dynamics with far fewer degrees of freedom than required for direct numerical simulation, manifold dynamics models like those reported here open the possibility for dynamical-systems-type analyses such as calculation of Floquet multipliers or local Lyapunov exponents in a computationally highly efficient way. These models also facilitate the application of control strategies with minimal degrees of freedom. An illustrative example is the application of reinforcement learning techniques in controlling planar minimal flow unit (MFU) Couette flow (see Linot, Zeng & Graham 2023b). The linear representation of the dynamics via the Koopman operator facilitates control using well-established techniques, such as the linear quadratic regulator (LQR), resulting in efficacious optimal control for nonlinear systems (Otto & Rowley 2021).

Finally, we have also successfully showcased the efficacy of both the function and the state-space approaches in handling coherent state dynamics. When implementing the function-space approach, we underscored the critical significance of dimension reduction for the construction of the observable space. When applying EDMD-DL on

#### Koopman and NODE in invariant manifolds

the full-state data for pipe flow, the computational challenges escalate significantly when attempting to handle an observable space dimensionality exceeding  $O(10^5)$ . Therefore, dimension reduction techniques are pivotal in making both the function and the state-space approaches feasible and computationally efficient, ensuring practical applicability to real-world scenarios.

Acknowledgements. We wish to thank Dr Ashley. P. Willis for making the 'openpipeflow' code open source, and his help to setup the simulations.

Funding. This work was supported by ONR N00014-18-1-2865 (Vannevar Bush Faculty Fellowship).

**Declaration of interests.** The authors report no conflict of interest.

#### Author ORCIDs.

- © C. Ricardo Constante-Amores https://orcid.org/0000-0003-2476-5633;
- Michael D. Graham https://orcid.org/0000-0003-4983-4949.

#### REFERENCES

- Arbabi, H. & Mezić, I. 2017 Study of dynamics in post-transient flows using Koopman mode decomposition. *Phys. Rev. Fluids* 2, 124402.
- BADDOO, P.J., HERRMANN, B., MCKEON, B.J., KUTZ, J.N. & BRUNTON, S.L. 2023 Physics-informed dynamic mode decomposition. Proc. Math. Phys. Engng Sci. 479 (2271), 20220576.
- BRUNTON, S.L., PROCTOR, J.L. & KUTZ, J.N. 2016 Discovering governing equations from data by sparse identification of nonlinear dynamical systems. *Proc. Natl Acad. Sci. USA* 113 (15), 3932–3937.
- BUDANUR, N.B., BORRERO-ECHEVERRY, D. & CVITANOVIĆ, P. 2015 Periodic orbit analysis of a system with continuous symmetry—a tutorial. *Chaos* 25 (7), 073112.
- BUDANUR, N.B., SHORT, K.Y., FARAZMAND, M., WILLIS, A.P. & CVITANOVIĆ, P. 2017 Relative periodic orbits form the backbone of turbulent pipe flow. *J. Fluid Mech.* 833, 274–301.
- CHANDLER, G.J. & KERSWELL, R.R. 2013 Invariant recurrent solutions embedded in a turbulent two-dimensional Kolmogorov flow. *J. Fluid Mech.* **722**, 554–595.
- CHEN, R.T.Q., RUBANOVA, Y., BETTENCOURT, J. & DUVENAUD, D. 2019 Neural ordinary differential equations. arXiv:1806.07366.
- COLBROOK, M.J. 2023 The mpEDMD algorithm for data-driven computations of measure-preserving dynamical systems. SIAM J. Numer. Anal. 61 (3), 1585–1608.
- COLBROOK, M.J., AYTON, L.J. & SZÖKE, M. 2023 Residual dynamic mode decomposition: robust and verified Koopmanism. J. Fluid Mech. 955, A21.
- CONSTANTE-AMORES, C.R., LINOT, A.J. & GRAHAM, M.D. 2024 Enhancing predictive capabilities in data-driven dynamical modeling with automatic differentiation: Koopman and neural ODE approaches. *Chaos* (in press) arXiv:2310.06790.
- FLORYAN, D. & GRAHAM, M. 2022 Data-driven discovery of intrinsic dynamics. Nat. Mach. Intell. 4 (12), 1113–1120.
- FOIAS, C., MANLEY, O. & TEMAM, R. 1988 Modelling of the interaction of small and large eddies in two dimensional turbulent flows. *ESAIM*: *M2AN* 22 (1), 93–118.
- GRAHAM, M.D. & FLORYAN, D. 2021 Exact coherent states and the nonlinear dynamics of wall-bounded turbulent flows. *Annu. Rev. Fluid Mech.* 53 (1), 227–253.
- HOLMES, P., LUMLEY, J.L., BERKOOZ, G. & ROWLEY, C.W. 2012 Turbulence, Coherent Structures, Dynamical Systems and Symmetry, 2nd edn. Cambridge University Press.
- KAISER, R., KUTZ, J.N. & BRUNTON, S.L. 2021 Data-driven discovery of Koopman eigenfunctions for control. *Mach. Learn. Sci. Technol.* 2 (3), 035023.
- KAWAHARA, G., UHLMANN, M. & VAN VEEN, L. 2012 The significance of simple invariant solutions in turbulent flows. *Annu. Rev. Fluid Mech.* 44 (1), 203–225.
- KINGMA, D. & BA, J. 2014 Adam: a method for stochastic optimization. In 3rd International Conference on Learning Representations, ICLR 2015, pp. 1–15.
- KOOPMAN, B.O. 1931 Hamiltonian systems and transformation in Hilbert space. *Proc. Natl Acad. Sci. USA* 17 (5), 315–318.
- LASOTA, A. & MACKEY, M.C. 1994 Chaos, Fractals and Noise: Stochastic Aspects of Dynamics, 2nd edn. Springer.

#### C.R. Constante-Amores and M.D. Graham

- LI, Q., DIETRICH, F., BOLLT, E.M. & KEVREKIDIS, I.G. 2017 Extended dynamic mode decomposition with dictionary learning: a data-driven adaptive spectral decomposition of the Koopman operator. *Chaos* 27 (10), 103111.
- LI, W., XI, L. & GRAHAM, M. 2006 Nonlinear traveling waves as a framework for understanding turbulent drag reduction. J. Fluid Mech. 565, 353–652.
- LINOT, A.J., BURBY, J.W., TANG, Q., BALAPRAKASH, P., GRAHAM, M.D. & MAULIK, R. 2023a Stabilized neural ordinary differential equations for long-time forecasting of dynamical systems. J. Comput. Phys. 474, 111838.
- LINOT, A.J. & GRAHAM, M.D. 2020 Deep learning to discover and predict dynamics on an inertial manifold. *Phys. Rev.* E **101**, 062209.
- LINOT, A.J. & GRAHAM, M.D. 2022 Data-driven reduced-order modeling of spatiotemporal chaos with neural ordinary differential equations. Chaos 32 (7), 073110.
- LINOT, A.J. & GRAHAM, M.D. 2023 Dynamics of a data-driven low-dimensional model of turbulent minimal Couette flow. *J. Fluid Mech.* **973**, A42.
- LINOT, A.J., ZENG, K. & GRAHAM, M.D. 2023b Turbulence control in plane Couette flow using low-dimensional neural ODE-based models and deep reinforcement learning. Intl J. Heat Fluid Flow 101, 109139.
- LUSCH, B., KUTZ, J.N. & BRUNTON, S.L. 2018 Deep learning for universal linear embeddings of nonlinear dynamics. *Nat. Commun.* 9 (1), 4950.
- MEZIĆ, I. 2005 Spectral properties of dynamical systems, model reduction and decompositions. *Nonlinear Dyn.* 41, 309–325.
- MEZIC, I. 2020 Koopman operator, geometry, and learning. arXiv:2010.05377.
- MEZIC, I. 2023 Operator is the model. arXiv:2310.18516.
- MILANO, M. & KOUMOUTSAKOS, P. 2002 Neural network modeling for near wall turbulent flow. *J. Comput. Phys.* **182** (1), 1–26.
- NAGATA, M. 1990 Three-dimensional finite-amplitude solutions in plane Couette flow: bifurcation from infinity. J. Fluid Mech. 217, 519–527.
- NAKAO, H. & MEZIC, I. 2020 Spectral analysis of the Koopman operator for partial differential equations. *Chaos* **30** (11), 113131.
- OTTO, S.E. & ROWLEY, C.W. 2021 Koopman operators for estimation and control of dynamical systems. *Annu. Rev. Control Robot. Auton. Syst.* 4 (1), 59–87.
- PAGE, J., BRENNER, M.P. & KERSWELL, R.R. 2021 Revealing the state space of turbulence using machine learning. *Phys. Rev. Fluids* **6**, 034402.
- PAGE, J. & KERSWELL, R.R. 2020 Searching turbulence for periodic orbits with dynamic mode decomposition. J. Fluid Mech. 886, A28.
- PÉREZ DE JESÚS, C.E & GRAHAM, M.D. 2023 Data-driven low-dimensional dynamic model of Kolmogorov flow. *Phys. Rev. Fluids* **8**, 044402.
- PÉREZ-DE-JESÚS, C.E., LINOT, A.J. & GRAHAM, M.D. 2023 Building symmetries into data-driven manifold dynamics models for complex flows. arXiv:2312.10235.
- ROWLEY, C.W., MEZIC, I., BAGHERI, S., SCHLATTER, P. & HENNINGSON, D.S. 2009 Spectral analysis of nonlinear flows. *J. Fluid Mech.* **641**, 115–127.
- SCHMID, P.J. 2010 Dynamic mode decomposition of numerical and experimental data. J. Fluid Mech. 656, 5–28.
- TEMAM, R. 1989 Do inertial manifolds apply to turbulence? Physica D 37 (1), 146-152.
- WALEFFE, F. 2001 Exact coherent structures in channel flow. J. Fluid Mech. 435, 93-102.
- WEDIN, H. & KERSWELL, R.R. 2004 Exact coherent structures in pipe flow: travelling wave solutions. J. Fluid Mech. 508, 333–371.
- WILLIAMS, M., KEVREKIDIS, I. & ROWLEY, C. 2014 A data-driven approximation of the Koopman operator: extending dynamic mode decomposition. *J. Nonlinear Sci.* 25, 1307–1346.
- WILLIS, A.P. 2017 The openpipeflow Navier–Stokes solver. *SoftwareX* 6, 124–127.
- WILLIS, A.P., CVITANOVIĆ, P. & AVILA, M. 2013 Revealing the state space of turbulent pipe flow by symmetry reduction. *J. Fluid Mech.* **721**, 514–540.
- ZELIK, S. 2022 Attractors. then and now. arXiv:2208.12101.
- ZENG, K. & GRAHAM, M.D. 2023 Autoencoders for discovering manifold dimension and coordinates in data from complex dynamical systems. arXiv:2305.01090.