

Nonlinear waves in a sheared liquid film on a horizontal plane at small Reynolds numbers

Kai-Xin Hu^{1,2,†}, Kang Du^{1,2} and Qi-Sheng Chen^{3,4}

(Received 24 February 2024; revised 6 August 2024; accepted 5 September 2024)

The nonlinear waves in a sheared liquid film on a horizontal plate at small Reynolds numbers are examined by theoretical and numerical approaches. The analysis employs the long-wave approximation along with finite difference schemes. The results show that the surface tension can suppress disturbances and prevent the occurrence of singularities. While the film flow is driven by the shear stress on the interface, its instability highly depends on the magnitude and direction of gravity. Specifically, when the direction of gravity is opposite to the wall-normal direction, perturbations are stabilized by gravity. In contrast, when these two directions are the same, the gravitational force is destabilizing, and stationary travelling waves can exist if a balance is reached between the effects of gravity and surface tension. For the steady solitary waves, there are quasi-periodic oscillations occurring between two stationary points, indicating the presence of heteroclinic trajectories. For periodic waves, the evolutions are sensitive to several parameters and initial disturbances, while one steady-state wave exhibits a sine function-like behaviour.

Key words: nonlinear instability, thin films, lubrication theory

1. Introduction

The dynamics and stability of liquid film flow have always received much attention as they directly affect the heat and mass transfer characteristics in industrial applications, especially under phase change conditions, such as water-cooled walls (Zhang *et al.* 2024),

† Email address for correspondence: hjhhkx@126.com

¹Zhejiang Provincial Engineering Research Center for the Safety of Pressure Vessel and Pipeline, Ningbo University, Ningbo, Zhejiang 315211, PR China

²Key Laboratory of Impact and Safety Engineering (Ningbo University), Ministry of Education, Ningbo, Zhejiang 315211, PR China

³School of Engineering Science, University of Chinese Academy of Sciences, Beijing 100190, PR China

⁴Key Laboratory of Microgravity, Institute of Mechanics, Chinese Academy of Sciences, Beijing 100190, PR China

condensers (Zhang *et al.* 2022), evaporators (Wang *et al.* 2020), absorbers (Jenks & Narayanan 2008) and heat pipes (Zhang & Nikolayev 2023). Consequently, throughout several decades, a large amount of theoretical and experimental work on liquid films has been conducted, which has been reviewed by Oron, Davis & Bankoff (1997), Craster & Matar (2009) and Blossey (2012).

The driving forces of liquid film flow primarily consist of gravity and shear stress on the surface. Since the groundbreaking experiment by the Kapitza family in 1949, the gravity-driven film has intrigued many researchers due to its wide range of spatial and temporal structures (Chang 1994; Zheng & Stone 2022). For small Reynolds numbers (Re = O(1)), where the flow is predominantly influenced by surface tension and the inertial force is much smaller, the Kuramoto-Sivashinsky (KS) equation can be obtained through weakly nonlinear theory (Chang, Demekhin & Kopelevich 1993). For moderate Reynolds numbers $(\varpi \cdot Re = O(1))$, where $\varpi = d/l$, l is the wavelength of the disturbance and d is the average thickness of the thin film), where the surface tension is comparable to the inertial force, a commonly employed approach involves using the integral boundary layer (IBL) equation along with the application of weighted-residual methods (Ruyer-Quil, & Manneville 2000; Oron, Gottlieb & Novbari 2009). These equations suggest that the falling film yields a rich spectrum of fascinating wave dynamics at different parameters, such as solitary waves, periodic waves, bifurcations and chaotic solutions (Chang & Demekhin 2002). For high Reynolds numbers, $\varpi \cdot Re \gg 1$, the inertial force becomes predominant while the surface tension plays a secondary role, the transition to turbulence may occur and full-scale Navier-Stokes equations must be considered in numerical simulations (Kalliadasis et al. 2011).

The film flow driven by shear stress on the surface has also been examined extensively. Smith & Davis (1982, 1983*a,b*) performed linear stability analysis on such flows and have identified two types of instabilities in thin films. The first type is the surface-wave instability, which can be induced by either wind stress or Marangoni forces. When considering two-dimensional traveling waves, a critical Reynolds number is detected in a linear velocity profile, whereas a long-wave instability arises in a parabolic velocity profile. Recently, Patne, Agnon & Oron (2021) extended these findings to three-dimensional waves in a liquid film with an oblique temperature gradient. Jurman & McCready (1989) examined the linear and weakly nonlinear stability of a thin, horizontal liquid film sheared by a concurrent turbulent gas flow. In another study, Frank (2006, 2008) numerically investigated long nonlinear two-dimensional traveling waves on a liquid film driven by laminar flow of a gas, showing the waves with equal amplitudes but different phase speeds. The second type is the convective instability appearing in thermocapillary liquid layers, which is driven by mechanisms within the bulk of the layer. The critical mode includes the stationary rolls and travelling waves.

In many practical problems of liquid film, the driving force comprises gravity as well as surface shear stress. The instability of this flow has also received much attention. Miesen & Boersma (1995) studied the linear stability of a vertically falling film sheared by a concurrent gas flow, showing the dependence of the critical Reynolds number on the Weber number, on the curvature of the liquid velocity profile and on the properties of the gas. Miladinova *et al.* (2002) examined the long-wave instabilities occurring in non-uniformly heated falling films, where the flow is influenced by both gravity and thermocapillary forces. Building upon this research, Mukhopadhyay & Mukhopadhyay (2021) extended the investigation by incorporating the impact of odd viscosity. Tseluiko & Kalliadasis (2011) conducted a study on the dynamics of a thin laminar liquid film flowing down an inclined plane when turbulent gas flows above it. Later, this work was generalized

by Vellingiri, Tseluiko & Kalliadasis (2015) to the absolute and convective instabilities. In addition, the effects of condensation (Aktershev & Alekseenko 2005), evaporation (Mohamed, Dallaston & Biancofiore 2021), a vibrating inclined plane (Samanta 2021), surfactants (Hossain, Ghosh & Behera 2022) and thermocapillary instabilities (Choudhury & Samanta 2023) have been considered by several authors.

Unlike the three situations mentioned above, the liquid film on a horizontal plate in a gravitational field can flow under the action of surface shear forces. This scenario is common in film cooling, where a thin liquid film on a solid surface can move under friction of a forced gas and cool down the surface. Film cooling has important applications in the fields of electronic devices (Kabov, Kuznetsov & Legros 2004) and aero-engines (Acharya & Kanani 2017). The stability of the liquid film directly relates to its cooling effect. Numerous studies have been carried out to explore the linear stability of these flows, including the two-fluid boundary layer stability (Özgen, Degrez & Sarma 1998), the convective/absolute instability in laminar and turbulent gas-liquid two-layer channel flow (Naraigh, Spelt & Shaw 2013), and the role of water layer depth on the growth rate of the Miles and rippling instabilities (Kadam, Patibandla & Roy 2023). Gravity is not the primary driving force; however, it remains a vital factor contributing to the flow instability. However, as far as we know, there has been little investigation on the nonlinear instability of this problem. Although large-amplitude disturbances and instances of film rupture in sheared liquid layers have been observed in experiments (Hirokawa, Ohta & Kabov 2015; Wang et al. 2017), the evolution of nonlinear waves in liquid films under the influences of surface tension and gravity is still unclear, and this is the central objective of the current study. Here, we use theoretical and numerical approaches to examine the nonlinear dynamics of perturbation waves in shear flows of thin films. Given that most instances of rupture and instability phenomena in thin films typically occur on longer scales (Oron et al. 1997; Craster & Matar 2009), the long-wave theory (lubrication theory) is applied in our analysis. By examining various parameters and conditions, we illustrate the diverse and complex dynamical behaviours exhibited by liquid films. Notably, our findings highlight the significant influences of gravity, in terms of both magnitude and direction, on the evolution of disturbance waves.

Due to the widespread presence of wave steepening and film rupture in shear liquid films, which exhibit significant deformation, linear and weakly nonlinear stability analyses fall short in fully understanding these phenomena. Thus, this paper investigates finite-amplitude perturbations with strong nonlinearity. The results indicate that within certain parameter ranges (wave speed, wave number, gravity, etc.), the liquid film can still sustain steady traveling wave solutions, while the relative variation of the film thickness reaches O(1). For instance, we present the relevant parameters for solitary waves in figure 10 and two wave patterns for steady-state periodic waves in figures 12 and 14. In contrast, beyond these ranges, the perturbations cannot stably exist and are likely to continuously grow, eventually leading to film rupture. Additionally, we demonstrate examples of highly nonlinear waves through our experiment in figure 2 and the numerical simulation in figure 15. Therefore, our findings contribute to the understanding of deformation and rupture in shear liquid films.

The paper is organized as follows. Section 2 presents the physical model and mathematical formulations, wherein the dimensionless governing equations and boundary conditions are derived. Section 3 is dedicated to the numerical results, wherein the solitary and periodic solutions of travelling waves are examined. The effects of gravity and surface tension are discussed. We perform an energy analysis in § 4 and conduct a numerical simulation for the gas—liquid two-phase flow in § 5. Finally, § 6 concludes the paper by summarizing the key findings.

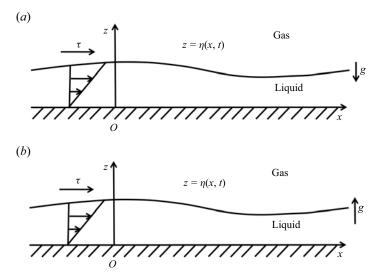


Figure 1. Schematic of the liquid film flow on a horizontal plate driven by a constant shear stress at the gas—liquid interface. Two scenarios are depicted: (a) where the direction of gravity is opposite to the wall-normal direction and (b) where they are the same.

2. Problem formulation

We consider a liquid film on an infinitely large plate placed horizontally in a gravitational field, as shown in figure 1. The gas-liquid interface experiences a constant shear stress τ , which is caused by wind shear. In this case, the fluid within the liquid film undergoes motion due to the shear force acting on the interface, while gravity is parallel to the wall-normal direction. Here, x and z represent the streamwise and normal directions, respectively. In the following, we will examine two cases: one where the direction of gravity is opposite to the normal direction (figure 1a), and the other where they are the same (figure 1b). Because the gravity direction points to the lighter fluid, the so-called Rayleigh-Taylor instability would arise in figure 1(b).

The case in figure 1(a) has been tested in the experiment of Wang *et al.* (2017). However, the case in figure 1(b) can be realized by dispensing a certain amount of liquid onto a solid plate, then using the wind to drive the liquid film lying on the underside of the horizontal plane. We perform this experiment shown in figure 2 and a supplementary movie is available at https://doi.org/10.1017/jfm.2024.895.

2.1. Governing equations

The liquid is supposed to be an incompressible Newtonian fluid with the dynamic viscosity μ and density ρ . The average thickness of the liquid film is d, then the scales of velocity and time can be defined as $\bar{U} = \tau d/\mu$ and $t_0 = \mu/\tau$, respectively. The surface tension coefficient is σ . The following dimensionless groups can be defined:

$$Re = \frac{\rho d\bar{U}}{\mu} = \frac{\rho d^2 \tau}{\mu^2}, \quad S = \frac{\rho d\sigma}{\mu^2}, \quad Ca = \frac{Re}{S}, \quad G = \frac{\rho g d^2}{\mu \bar{U}} = \frac{\rho g d}{\tau}.$$
 (2.1a-d)

Here, *Re* is the Reynolds number; *S* is the non-dimensional surface-tension number; *Ca* is the capillary number, which measures the magnitude of the surface deformation; and *G* is the Galileo number, which measures the gravity effect.



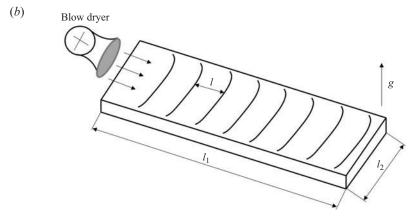


Figure 2. Disturbance waves in a sheared liquid film lying on the underside of the horizontal plane: (a) photograph and (b) schematic of the experiment.

The dimensionless governing equations are given below, which are the continuity equation and the momentum equation, respectively,

$$\nabla \cdot \boldsymbol{u} = 0, \tag{2.2a}$$

$$Re\left(\frac{\partial \mathbf{u}}{\partial t} + \mathbf{u} \cdot \nabla \mathbf{u}\right) = -\nabla p + \nabla \cdot \boldsymbol{\tau} - G\nabla z. \tag{2.2b}$$

Here, $\mathbf{u} = (u, v, w)$, p and τ stand for the velocity, pressure and stress tensor, respectively. For a Newtonian fluid,

$$\tau = S, \tag{2.2c}$$

where $\frac{1}{2}S = \frac{1}{2}(\nabla u + (\nabla u)^{T})$ is the strain-rate tensor.

To simplify the problem, we only consider two-dimensional (2-D) flows in the present work. In general, three-dimensional (3-D) long-wave dynamics is preferable to two-dimensional analysis in liquid films (Tomlin, Papageorgiou & Pavliotis 2017). For example, in falling films, 2-D waves with straight wave fronts are excited first. As the waves travel further downstream, the 2-D wave fronts begin to break and 3-D patterns arise. However, our experiment suggests that if the spanwise length of the liquid film is much smaller than its streamwise length, the disturbance waves can be considered approximately two-dimensional (figure 2 and supplementary movie). The fluid used in our experiment is corn oil, with its viscosity $\mu = 45.6 \times 10^{-3}$ kg (m·s)⁻¹, density $\rho \approx 0.92 \times 10^3$ kg m⁻³, surface tension coefficient $\sigma \sim 32 \times 10^{-3}$ kg s⁻², film thickness $d \sim 4 \times 10^{-4}$ m (measured by Keyence laser displacement sensor CL-3000), spanwise length $l_1 \sim 6 \times 10^{-3}$ m, streamwise length $l_2 \sim 10^{-1}$ m, wavelength $l \sim 1.4 \times 10^{-2}$ m

and characteristic flow velocity $\bar{U} \sim 4 \times 10^{-2} \text{ m s}^{-1}$. The dimensionless numbers are $Re \sim O(0.3)$, $G \sim O(0.8)$, $Ca \sim O(0.06)$, all conforming to the conditions set in this paper.

Thus, the governing equations of two-dimensional flows are

$$\frac{\partial u}{\partial x} + \frac{\partial w}{\partial z} = 0, (2.3a)$$

$$Re\left(\frac{\partial u}{\partial t} + u\frac{\partial u}{\partial x} + w\frac{\partial u}{\partial z}\right) = -\frac{\partial p}{\partial x} + \frac{\partial^2 u}{\partial x^2} + \frac{\partial^2 u}{\partial z^2},\tag{2.3b}$$

$$Re\left(\frac{\partial w}{\partial t} + u\frac{\partial w}{\partial x} + w\frac{\partial w}{\partial z}\right) = -\frac{\partial p}{\partial z} + \frac{\partial^2 w}{\partial x^2} + \frac{\partial^2 w}{\partial z^2} - G. \tag{2.3c}$$

The boundary condition at the wall (z = 0) is

$$u = (u, w) = 0, (2.4)$$

while the boundary conditions on the free surface $(z = \eta(x,t))$ are

$$\partial_t \eta + u \cdot \partial_x \eta = w, \tag{2.5a}$$

$$-p + \mathbf{n} \cdot \mathbf{\sigma} \cdot \mathbf{n} = -Ca^{-1}(\nabla_s \cdot \mathbf{n}), \tag{2.5b}$$

$$t \cdot \sigma \cdot n = 1, \tag{2.5c}$$

where

$$\sigma = \nabla u + (\nabla u)^{\mathrm{T}}, \quad \nabla_s = (I - nn) \cdot \nabla, \quad \nabla_s \cdot n = -\frac{1}{\sqrt{E^3}} \frac{\partial^2 \eta}{\partial x^2},$$
 (2.6a)

$$\mathbf{n} = \frac{1}{\sqrt{E}} \left(-\frac{\partial \eta}{\partial x}, 1 \right), \quad \mathbf{t} = \frac{1}{\sqrt{E}} \left(1, \frac{\partial \eta}{\partial x} \right), \quad E = 1 + \left(\frac{\partial \eta}{\partial x} \right)^2.$$
 (2.6b)

2.2. Long-wave approximation

To investigate the disturbance wave in a liquid film, we use the long-wave approximation in the analysis, assuming that the wavelength l of the disturbance is much greater than the average thickness d of the thin film, i.e. $\varpi = d/l \ll 1$. We choose l and d as the length scales in the x and z directions, respectively, and perform the following scale transformation on the parameters in the governing equation,

$$x = \varpi^{-1}X, z = Z, \quad u = U, w = \varpi W, \quad p = P, t = \varpi^{-1}\tilde{t}.$$
 (2.7a-c)

Thus, (2.3)–(2.6) can be written as

$$\frac{\partial U}{\partial X} + \frac{\partial W}{\partial Z} = 0, (2.8a)$$

$$\varpi Re\left(\frac{\partial U}{\partial \tilde{t}} + U\frac{\partial U}{\partial X} + W\frac{\partial U}{\partial Z}\right) = -\varpi\frac{\partial P}{\partial X} + \varpi^2\frac{\partial^2 U}{\partial X^2} + \frac{\partial^2 U}{\partial Z^2},\tag{2.8b}$$

$$\varpi^{2}Re\left(\frac{\partial W}{\partial \tilde{t}} + U\frac{\partial W}{\partial X} + W\frac{\partial W}{\partial Z}\right) = -\frac{\partial P}{\partial Z} + \varpi^{3}\frac{\partial^{2}W}{\partial X^{2}} + \varpi\frac{\partial^{2}W}{\partial Z^{2}} - G. \tag{2.8c}$$

The boundary condition at the wall (z = 0) is

$$u = (U, W) = 0, (2.9)$$

while those on the free surface $(z = \eta(x,t))$ are

$$W = \frac{\partial \eta}{\partial \tilde{t}} + U \frac{\partial \eta}{\partial X}, \qquad (2.10a)$$

$$-\left(1 + \varpi^2 \left(\frac{\partial \eta}{\partial X}\right)^2\right) P + 2\varpi^3 \left(\frac{\partial \eta}{\partial X}\right)^2 \frac{\partial U}{\partial X} - 2\varpi \frac{\partial \eta}{\partial X} \left(\frac{\partial U}{\partial Z} + \varpi^2 \frac{\partial W}{\partial X}\right)$$

$$+ 2\varpi \frac{\partial W}{\partial Z} = Ca^{-1}\varpi^2 \frac{\partial^2 \eta}{\partial X^2} \cdot \left(1 + \varpi^2 \left(\frac{\partial \eta}{\partial X}\right)^2\right)^{-1/2}, \qquad (2.10b)$$

$$2\varpi^2 \frac{\partial \eta}{\partial X} \left(\frac{\partial W}{\partial Z} - \frac{\partial U}{\partial X}\right) + \left(1 - \varpi^2 \left(\frac{\partial \eta}{\partial X}\right)^2\right) \left(\varpi^2 \frac{\partial W}{\partial X} + \frac{\partial U}{\partial Z}\right) = \left(1 + \varpi^2 \left(\frac{\partial \eta}{\partial X}\right)^2\right). \qquad (2.10c)$$

2.2.1. Governing equation at small Reynolds numbers

Then, we consider the flow at small Reynolds numbers $Re \le O(1)$. Meanwhile, $S \gg 1$. Thus, it can be seen from (2.1) that the influence of surface tension on film flow is much greater than that of inertial force. We seek the solutions of velocity and pressure as a perturbation series in powers of the small parameter ϖ ,

$$(U, W, P) = (U_0, W_0, P_0) + \varpi(U_1, W_1, P_1) + O(\varpi^2). \tag{2.11}$$

Substituting (2.11) into (2.8)–(2.10), the approximate equations for various orders of ϖ can be obtained. The zero-order approximation is

$$\frac{\partial U_0}{\partial X} + \frac{\partial W_0}{\partial Z} = 0, \quad \frac{\partial^2 U_0}{\partial Z^2} = 0, \quad \frac{\partial P_0}{\partial Z} = -G. \tag{2.12a-c}$$

The boundary condition at z = 0 is

$$\mathbf{u} = (U_0, W_0) = 0, (2.13)$$

while those at $z = \eta(x,t)$ are

$$P_0 = -\overline{Ca}^{-1} \frac{\partial^2 \eta}{\partial X^2}, \quad \frac{\partial U_0}{\partial Z} = 1. \tag{2.14a,b}$$

Considering the dominant role of surface tension in the hydrodynamics of film flow, we introduce $\overline{Ca}^{-1} = \varpi^2 Ca^{-1}$ in the above equation. So the solutions of (2.12)–(2.14) can be determined as follows:

$$U_0 = Z$$
, $W_0 = 0$, $P_0 = G(\eta - Z) - \overline{Ca}^{-1} \frac{\partial^2 \eta}{\partial X^2}$. (2.15*a*-*c*)

Then, we pay attention to the first-order approximation. The governing equations are

$$\frac{\partial U_1}{\partial X} + \frac{\partial W_1}{\partial Z} = 0, (2.16a)$$

$$Re\left(\frac{\partial U_0}{\partial \tilde{t}} + U_0 \frac{\partial U_0}{\partial X} + W_0 \frac{\partial U_0}{\partial Z}\right) = -\frac{\partial P_0}{\partial X} + \frac{\partial^2 U_1}{\partial Z^2},\tag{2.16b}$$

$$\frac{\partial P_1}{\partial Z} = \frac{\partial^2 W_0}{\partial Z^2}. (2.16c)$$

The boundary condition at z = 0 is

$$\mathbf{u} = (U_1, W_1) = 0, \tag{2.17}$$

while those at $z = \eta(x,t)$ are

$$P_1 = 2\left(\frac{\partial W_0}{\partial Z} - \frac{\partial U_0}{\partial Z}\frac{\partial \eta}{\partial X}\right), \quad \frac{\partial U_1}{\partial Z} = 0. \tag{2.18a,b}$$

Then, the solutions of (2.16)–(2.18) can be derived as follows:

$$U_{1} = \left(\frac{1}{2}Z^{2} - \eta Z\right) \left(G\frac{\partial \eta}{\partial X} - \overline{Ca}^{-1}\frac{\partial^{3} \eta}{\partial X^{3}}\right), \tag{2.19a}$$

$$W_{1} = \frac{1}{2} \frac{\partial \eta}{\partial X} Z^{2} \left(G \frac{\partial \eta}{\partial X} - \overline{Ca}^{-1} \frac{\partial^{3} \eta}{\partial X^{3}} \right) + \left(-\frac{1}{6} Z^{3} + \frac{1}{2} \eta Z^{2} \right) \left(G \frac{\partial^{2} \eta}{\partial X^{2}} - \overline{Ca}^{-1} \frac{\partial^{4} \eta}{\partial X^{4}} \right), \tag{2.19b}$$

$$P_1 = -2\frac{\partial \eta}{\partial X}. (2.19c)$$

Substituting (2.15) and (2.19) into (2.10a), we can obtain

$$\frac{\partial \eta}{\partial \tilde{t}} + \frac{\partial \eta}{\partial X} \eta - \varpi \frac{\partial}{\partial X} \left(\frac{1}{3} \eta^3 \left(G \frac{\partial \eta}{\partial X} - \overline{Ca}^{-1} \frac{\partial^3 \eta}{\partial X^3} \right) \right) = 0. \tag{2.20}$$

This equation is consistent with the corresponding situation of Oron et al. (1997).

2.2.2. Linear stability analysis

We conduct the linear stability analysis for (2.20). A small normal mode disturbance is introduced to the basic state as follows:

$$\eta = 1 + A \exp[i(kx - \omega t)], \tag{2.21}$$

where A is the amplitude, ω is the frequency and k is the wavenumber. The following dispersion relation can be derived:

$$\omega = k - i \cdot \frac{1}{3}k^2(G + k^2\overline{Ca}^{-1}). \tag{2.22}$$

When G > 0 (corresponding to figure 1a), $Im(\omega) < 0$, meaning that the flow is linearly stable. When G < 0 (corresponding to figure 1b), the flow is linearly unstable if

$$k^2 < k_c^2 = |G| \cdot \overline{Ca} = \rho |g| d^2 / \sigma. \tag{2.23}$$

This agrees with the result of Oron et al. (1997).

2.2.3. Weakly nonlinear stability

If we perform a weak nonlinear expansion on (2.20), the famous KS equation can be determined as follows: let $\eta = 1 + \varpi \eta'$, $t' = \varpi \tilde{t}$, $\xi = X - \tilde{t}$, we can obtain

$$\frac{\partial \eta}{\partial \tilde{t}} = \frac{\partial \eta}{\partial \xi} \cdot \frac{\partial \xi}{\partial \tilde{t}} + \frac{\partial \eta}{\partial t'} \cdot \frac{\partial t'}{\partial \tilde{t}} = -\varpi \frac{\partial \eta'}{\partial \xi} + \varpi^2 \frac{\partial \eta'}{\partial t'},
\frac{\partial \eta}{\partial X} = \frac{\partial \eta}{\partial \xi} \cdot \frac{\partial \xi}{\partial X} = \varpi \frac{\partial \eta'}{\partial \xi}, \quad \frac{\partial^2 \eta}{\partial X^2} = \varpi \frac{\partial^2 \eta'}{\partial \xi^2}.$$
(2.24*a*,*b*)

By substituting (2.24) into (2.20) and neglecting the third-order term, we can derive

$$\frac{\partial \eta'}{\partial t'} + \eta' \frac{\partial \eta'}{\partial \xi} - \frac{1}{3} \left(G \frac{\partial^2 \eta'}{\partial \xi^2} - \overline{Ca}^{-1} \frac{\partial^4 \eta'}{\partial \xi^4} \right) = 0. \tag{2.25}$$

If the direction of gravity is the same as the wall-normal direction (figure 1b), then G < 0, and the following substitution is made:

$$\xi = \sqrt{-\frac{1}{\overline{Ca} \cdot G}} \chi, \quad \eta' = \frac{-4G}{3} \sqrt{-\overline{Ca} \cdot G} H, \quad t' = \frac{3}{\overline{Ca} G^2} T.$$
 (2.26*a-c*)

Thus, the KS equation can be obtained as follows:

$$\frac{\partial H}{\partial T} + 4H \frac{\partial H}{\partial \chi} + \frac{\partial^2 H}{\partial \chi^2} + \frac{\partial^4 H}{\partial \chi^4} = 0. \tag{2.27}$$

Since there has been extensive research on this equation (Chang *et al.* 1993; Chang & Demekhin 2002), we will no longer discuss it separately. Instead, our primary focus will be on the solutions of (2.20) that exhibit nonlinearity of significant magnitude.

2.2.4. Traveling wave

When there is a traveling wave solution of (2.20), we can perform Galilean transformation on the equation and introduce a new coordinate system $x' = X - C\tilde{t}$, $t' = \tilde{t}$, so $\partial/\partial \tilde{t} = -C(\partial/\partial x') + \partial/\partial t'$, $\partial/\partial X = \partial/\partial x'$. Let

$$\frac{1}{3}\varpi G = \hat{G}, \quad \frac{1}{3}\varpi \overline{Ca}^{-1} = Q, \tag{2.28a,b}$$

then the following equation can be obtained:

$$\frac{\partial \eta}{\partial t'} + (\eta - C)\frac{\partial \eta}{\partial x'} - \hat{G}\frac{\partial}{\partial x'}\left(\eta^3 \frac{\partial \eta}{\partial x'}\right) + Q\frac{\partial}{\partial x'}\left(\eta^3 \frac{\partial^3 \eta}{\partial x'^3}\right) = 0. \tag{2.29}$$

It can be seen from (2.28b) that $Q \ge 0$. Thus, we consider two cases. When Q = 0, (2.29) can be simplified as follows:

$$\frac{\partial \eta}{\partial t'} + (\eta - C)\frac{\partial \eta}{\partial x'} - \hat{G}\frac{\partial}{\partial x'}\left(\eta^3 \frac{\partial \eta}{\partial x'}\right) = 0. \tag{2.30a}$$

When Q > 0, let $x' = a\varsigma$, $t' = a\tilde{\varsigma}$, where $a = Q^{1/3}$, then (2.26) can be simplified as follows:

$$\frac{\partial \eta}{\partial \tilde{\tau}} + (\eta - C) \frac{\partial \eta}{\partial \varsigma} - \tilde{G} \frac{\partial}{\partial \varsigma} \left(\eta^3 \frac{\partial \eta}{\partial \varsigma} \right) + \frac{\partial}{\partial \varsigma} \left(\eta^3 \frac{\partial^3 \eta}{\partial \varsigma^3} \right) = 0, \tag{2.30b}$$

where $\tilde{G} = \hat{G}/a$.

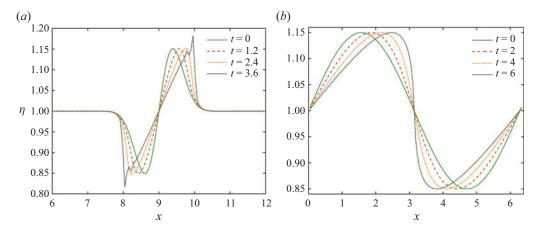


Figure 3. Evolution of η at Q = 0, C = 1 and $\tilde{G} = 0$: (a) the solitary wave; (b) the periodic wave.

For the sake of writing convenience, we will unify (2.30a) and (2.30b) in the following form:

$$\frac{\partial \eta}{\partial t} + (\eta - C)\frac{\partial \eta}{\partial x} - \tilde{G}\frac{\partial}{\partial x}\left(\eta^3 \frac{\partial \eta}{\partial x}\right) + Q\frac{\partial}{\partial x}\left(\eta^3 \frac{\partial^3 \eta}{\partial x^3}\right) = 0,$$
(2.31)

where Q = 0.1.

We restrict our attention to two types of travelling waves: the first one is the solitary wave, which has

$$x \to \pm \infty, \quad \frac{\partial \eta}{\partial x} \to 0.$$
 (2.32)

The second one is the periodic wave, which has

$$\frac{\partial^n \eta}{\partial x^n}\Big|_{x=0} = \frac{\partial^n \eta}{\partial x^n}\Big|_{x=\widehat{T}}, \quad n = 0, 1, 2 \dots$$
 (2.33)

Here, T represents the period in the spatial direction.

The finite difference method is used in our numerical simulation. In Appendices A and B, we show the finite difference schemes for two types of waves. The validation of grid convergence is presented in Appendix C.

3. Numerical results

3.1.
$$\tilde{G} = 0$$

First, we consider the case at G = 0. When Q = 0, (2.31) becomes the Burgers equation. Although its properties are well known, to make comparisons with other situations, we present the evolution of η for the Burgers equation in figure 3. The initial conditions are $\eta|_{t=0} = 1 + 0.315 \exp(-2.5 \cdot (x-9)^2) \cdot \sin[2(x-9)]$ for figure 3(a) and $\eta|_{t=0} = 1 + 0.15 \sin x$ for figure 3(b). It can be seen that $|\partial \eta/\partial x|$ increases rapidly and tends to infinity within a finite time in some places. Then the equation will become singular.

For Q = 1, we can see in figure 4 that the surface tension effectively suppresses the disturbance. Here, the initial conditions of figure 4(a,b) are identical to those of figures 3(a) and 3(b), respectively. For figures 4(c) and 4(d), their

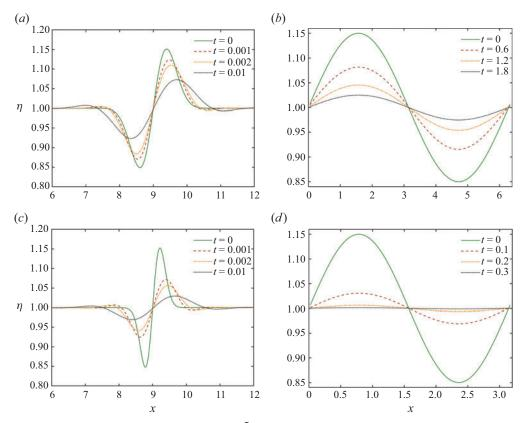


Figure 4. Evolution of η at Q=1, C=1 and $\tilde{G}=0$: (a,c) the solitary wave; (b,d) the periodic wave.

initial conditions are $\eta|_{t=0} = 1 + 0.58 \exp(-10(x-9)^2) \cdot \sin[2(x-9)]$ and $\eta|_{t=0} = 1 + 0.15 \sin(2x)$, respectively. These results indicate that as the wavenumber increases, the disturbance decays more rapidly.

This can be attributed to the additional pressure exerted on liquids due to surface tension, which is described by the Young–Laplace equation: $\Delta p = \sigma(k_1 + k_2)$. Here, k_1 and k_2 are two principal curvatures of the surface. This pressure can push the liquid at the wave crest towards its equilibrium position, preventing the generation of singularities. As the wavenumber increases, the principal curvature at the wave crest also increases, leading to a faster decay of perturbations. The same trend holds true for disturbances with larger amplitudes (max $|\eta - 1| = 0.3$).

3.2.
$$\tilde{G} > 0$$
, $Q = 0$

Then, we examine the effect of gravity at Q=0 and $\tilde{G}>0$, meaning that the direction of gravity is opposite to the wall-normal direction. Figure 5 shows the evolution of η at Q=0, C=1 and $\tilde{G}=1$. The initial conditions of figures S(a) and S(b) are identical to those of figures S(a) and S(b), respectively. It can be found that the perturbation is stabilized by the gravity at $\tilde{G}>0$. This result agrees with the experiment reported by Wang *et al.* (2017), where a thin liquid film is sheared by the co-flowing air from above and heated from below in a horizontal aluminium channel.

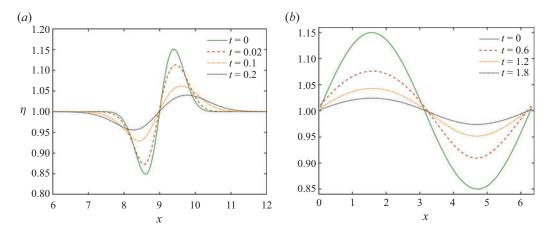


Figure 5. Evolution of η at Q = 0, C = 1 and $\tilde{G} = 1$: (a) the solitary wave; (b) the periodic wave.

Further research indicates that the greater the gravity, the stronger the suppressive effect on disturbances. In addition, an increase in wavenumber results in a faster decay of disturbances, a trend similar to that observed in figure 4.

To a certain extent, the problem we examined is similar to the cases of Kelvin–Helmholtz instability and Rayleigh–Taylor instability. In these scenarios, two uniform fluids are separated by a horizontal boundary at $\eta = 1$. The lower fluid has a density of ρ_1 , while the upper fluid has a density of ρ_2 . Gravity acts vertically downwards in this setup. The two fluids are streaming with the constant velocities U_1 and U_2 .

In the linear stability analysis (2.21), the result of interfacial instability for two inviscid fluids is (Chandrasekhar 2013)

$$\omega = \frac{k}{\rho_1 + \rho_2} \left[(\rho_1 U_1 + \rho_2 U_2) \pm \sqrt{\frac{\rho_1 + \rho_2}{k} [\sigma k^2 + (\rho_1 - \rho_2)g] - \rho_1 \rho_2 (U_1 - U_2)^2} \right].$$
(3.1)

Thus, instabilities appear when

$$\frac{\rho_1 + \rho_2}{k} [\sigma k^2 + (\rho_1 - \rho_2)g] - \rho_1 \rho_2 (U_1 - U_2)^2 < 0.$$
 (3.2)

The instability arising from differences in velocity $(U_1 - U_2)$ is known as the Kelvin–Helmholtz instability, while that resulting from differences in density is called the Rayleigh–Taylor instability. It is evident that surface tension always serves to stabilize, whereas gravity acts as a destabilizing force only when the density of the upper fluid exceeds the density of the lower fluid: $(\rho_1 - \rho_2) < 0$.

Since these conclusions are derived from linear stability analysis for inviscid fluids, they may not be directly applicable to nonlinear waves in a sheared liquid film for viscous fluids. Nonetheless, the aforementioned outcomes suggest that the influence of Q, \tilde{G} on the instability bears similarities.

3.3.
$$\tilde{G} < 0$$

The results above indicate that disturbances are suppressed by the surface tension (Q = 1), whereas the gravity at $\tilde{G} < 0$ is destabilizing. Therefore, we can speculate that if a balance

is reached between these two factors, the disturbance waves may persist. Further analysis confirms this possibility.

Suppose (2.31) has a steady-state solution, meaning $\partial \eta / \partial t = 0$, then the equation becomes

$$(\eta - C)\frac{\partial \eta}{\partial x} - \tilde{G}\frac{\partial}{\partial x}\left(\eta^3 \frac{\partial \eta}{\partial x}\right) + \frac{\partial}{\partial x}\left(\eta^3 \frac{\partial^3 \eta}{\partial x^3}\right) = 0. \tag{3.3}$$

Integrating (3.3) yields

$$\frac{1}{2}(\eta - C)^2 - \tilde{G}\eta^3 \frac{\partial \eta}{\partial x} + \eta^3 \frac{\partial^3 \eta}{\partial x^3} = C_1, \tag{3.4}$$

where C_1 is a constant.

3.3.1. Solitary waves

First, we consider solitary waves. Let

$$\eta' = \frac{\partial \eta}{\partial x}, \quad \eta'' = \frac{\partial^2 \eta}{\partial x^2}, \quad \eta''' = \frac{\partial^3 \eta}{\partial x^3}.$$
 (3.5*a-c*)

When $x \to -\infty$, $\eta \to \eta_{\infty}$, η' , $\eta''' \to 0$, then

$$\eta^{3}(-\tilde{G}\eta' + \eta''') = \frac{1}{2}[(\eta_{\infty} - C)^{2} - (\eta - C)^{2}]. \tag{3.6}$$

There are two stationary points in (3.6), which are

$$\kappa_1 = \eta_{\infty}, \quad \kappa_2 = 2C - \eta_{\infty}. \tag{3.7a,b}$$

Now we discuss the stability of these stationary points. By introducing the phase space coordinates (η_1, η_2, η_3) , where $\eta_1 = \eta$, $\eta_2 = \eta'$, $\eta_3 = \eta''$, we can derive

$$\eta_1' = \eta_2, \quad \eta_2' = \eta_3, \quad \eta_3' = \frac{[(\eta_\infty - C)^2 - (\eta_1 - C)^2]}{2\eta_1^3} + \tilde{G}\eta_2.$$
 (3.8)

We regard $\eta'_i(i = 1, 2, 3)$ as a velocity field in the phase space, then the incompressibility condition is satisfied,

$$\nabla \cdot \eta' = \frac{\partial \eta_1'}{\partial \eta_1} + \frac{\partial \eta_2'}{\partial \eta_2} + \frac{\partial \eta_3'}{\partial \eta_3} = 0. \tag{3.9}$$

The two stationary points in the phase space are $O_1(\kappa_1, 0, 0)$ and $O_2(\kappa_2, 0, 0)$. Then, we consider an asymptotic solution near a stationary point as follows:

$$\eta = \bar{\eta} + \tilde{\eta},\tag{3.10}$$

where $\bar{\eta} = \kappa_1, \kappa_2, \ \tilde{\eta} = A \exp(\lambda x), A$ is a small amplitude and λ is an eigenvalue. Substituting (3.10) into (3.8) and retaining the first-order small quantity, the eigenvalue equation can be derived.

For $O_1(\kappa_1, 0, 0)$, its eigenvalue equation is

$$\lambda^3 - \tilde{G}\lambda + \frac{\eta_\infty - C}{\eta_\infty^3} = 0. \tag{3.11}$$

The roots of (3.11) are

$$\lambda_1 = m + n, \quad \lambda_2 = -\frac{1}{2}(m+n) + \frac{\sqrt{3}}{2}i(m-n), \quad \lambda_3 = -\frac{1}{2}(m+n) + \frac{\sqrt{3}}{2}i(n-m),$$
(3.12a-c)

where

$$m = \sqrt[3]{ -\frac{\eta_{\infty} - C}{2\eta_{\infty}^3} + \sqrt{\left(\frac{\eta_{\infty} - C}{2\eta_{\infty}^3}\right)^2 - \left(\frac{\tilde{G}}{3}\right)^3}},$$
 (3.13a)

$$n = \sqrt[3]{-\frac{\eta_{\infty} - C}{2\eta_{\infty}^3} - \sqrt{\left(\frac{\eta_{\infty} - C}{2\eta_{\infty}^3}\right)^2 - \left(\frac{\tilde{G}}{3}\right)^3}}.$$
 (3.13b)

As $\tilde{G} < 0$, we can derive that m > 0, n < 0, $\operatorname{Im}(\lambda_2) > 0$ and $\operatorname{Im}(\lambda_3) < 0$. When $\eta_{\infty} - C > 0$, we have $\lambda_1 < 0$ and $\operatorname{Re}(\lambda_2) = \operatorname{Re}(\lambda_3) > 0$; while $\eta_{\infty} - C < 0$, we have $\lambda_1 > 0$ and $\operatorname{Re}(\lambda_2) = \operatorname{Re}(\lambda_3) < 0$.

For $O_2(\kappa_2, 0, 0)$, its eigenvalue equation is

$$\lambda^3 - \tilde{G}\lambda + \frac{\eta_\infty - C}{(\eta_\infty - 2C)^3} = 0. \tag{3.14}$$

The roots of (3.14) are

$$\mu_1 = a + b, \quad \mu_2 = -\frac{1}{2}(a+b) + \frac{\sqrt{3}}{2}i(a-b), \quad \mu_3 = -\frac{1}{2}(a+b) + \frac{\sqrt{3}}{2}i(b-a),$$
(3.15*a-c*)

where

$$a = \sqrt[3]{\frac{C - \eta_{\infty}}{2(\eta_{\infty} - 2C)^3}} + \sqrt{\left(\frac{\eta_{\infty} - C}{2(\eta_{\infty} - 2C)^3}\right)^2 - \left(\frac{\tilde{G}}{3}\right)^3},$$
 (3.16a)

$$b = \sqrt[3]{\frac{C - \eta_{\infty}}{2(\eta_{\infty} - 2C)^3}} - \sqrt{\left(\frac{\eta_{\infty} - C}{2(\eta_{\infty} - 2C)^3}\right)^2 - \left(\frac{\tilde{G}}{3}\right)^3}.$$
 (3.16b)

The existence of O_2 requires that $2C - \eta_{\infty} > 0$. Using the condition G < 0, we can derive that a > 0, b < 0, $Im(\mu_2) > 0$ and $Im(\mu_3) < 0$. When $\eta_{\infty} - C > 0$, we have $\mu_1 > 0$ and $Re(\mu_2) = Re(\mu_3) < 0$; while when $\eta_{\infty} - C < 0$, we have $\mu_1 < 0$ and $Re(\mu_2) = Re(\mu_3) > 0$.

When $\eta_{\infty} = C$, $\lambda_1 = Re(\lambda_2) = Re(\lambda_3) = 0$, and two stationary points overlap. The trajectory near the stationary point will not be attracted or repelled. Therefore, we will

not consider this case. In addition, when $2C - \eta_{\infty} \le 0$, there is only one stationary point. However, solitary waves are not found in this condition. Therefore, we restrict our attention to the region $C > \frac{1}{2}\eta_{\infty}$, $C \ne \eta_{\infty}$ in the following. In this case, both stationary points have eigenvalues with positive real parts, indicating their absolute instability.

We provide an example at $C = \frac{5}{6}\eta_{\infty}$, $\eta_{\infty} = 1$ to illustrate the behaviour of trajectories near stable points, while the case at $C > \eta_{\infty}$ is similar. In the vicinity of the stationary point O_1 , the disturbance exhibits exponential convergence,

$$\eta = \bar{\eta} + A_1 \exp(\lambda_1 x), \tag{3.17}$$

where $\lambda_1 < 0$. However, the manner in which the disturbance diverges exhibits oscillatory behaviour,

$$\eta = \bar{\eta} + A_2 \exp(Re(\lambda_2)x) \cos(\operatorname{Im}(\lambda_2)x + \varphi), \tag{3.18}$$

where $Re\lambda_2 > 0$ and φ is the phase angle. In contrast, in the vicinity of the stationary point O_2 , the disturbance exhibits oscillatory convergence,

$$\eta = \bar{\eta} + A_3 \exp(Re(\mu_2)x) \cos(\operatorname{Im}(\mu_2)x + \varphi), \tag{3.19}$$

where $Re(\mu_2) < 0$, while it diverges exponentially,

$$\eta = \bar{\eta} + A_4 \exp(\mu_1 x), \tag{3.20}$$

where $\mu_1 > 0$. It should be noted that $A_i (i = 1 \sim 4)$ are real numbers.

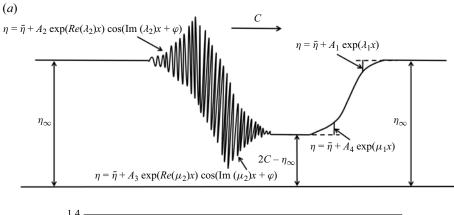
We select points near the stationary point O_1 as initial points and employ numerical integration methods (refer to Appendix D) to investigate the phase trajectory of (3.9). The results indicate that the evolution of η shows a quasi-periodic oscillation pattern between O_1 and O_2 . The specific process is displayed in figure 6.

Initially, η oscillates near O_1 with an increasing amplitude, demonstrating the presence of the unstable two-dimensional manifold W_1^u of O_1 . Subsequently, it oscillates towards O_2 with a decreasing amplitude, representing the stable two-dimensional manifold W_2^s of O_2 . After reaching a certain distance, η exponentially deviates upwards from O_2 , corresponding to the unstable one-dimensional manifold W_2^u of O_2 . Later, it exponentially converges towards O_1 from below, signifying the stable one-dimensional manifold W_1^s of O_1 , and after a certain distance, this pattern repeats itself as the system oscillates away from O_1 again. Consequently, the aforementioned situation suggests the existence of heteroclinic trajectories between the two stationary points O_1 and O_2 , as illustrated in figure 7.

In the following, we discuss the impact of \tilde{G} on the evolution of η . The computation reveals that there are quasi-periodic solutions (see figure 8) when \tilde{G} falls within a suitable region. However, once \tilde{G} surpasses the allowable range, the liquid film will break $(\eta \to 0)$, as shown in figure 9. The approximate range of \tilde{G} at $C = \frac{5}{6}$, $\eta_{\infty} = 1$ is [-10, -3], while the specific region is contingent upon the initial disturbance.

The allowable range of \tilde{G} at different C is displayed in figure 10 where $\eta_{\infty} = 1$. As $2C - \eta_{\infty} > 0$, we have C > 0.5. For fixed C, stationary solitary waves could only appear when $(-\tilde{G}) \in [Mi, Mx]$. Once $\tilde{G} < 0$, we can find an allowable range of wave speed C.

To examine the properties of quasi-periodic solutions, we compute 3000 cycles at $\tilde{G} = -5$ for different η_{∞} . The results in figure 11 indicate that the cycle length (*Cl*) steadily decreases and converges to a constant value, while the maximum value of η within one cycle (η_{max}) remains nearly constant.



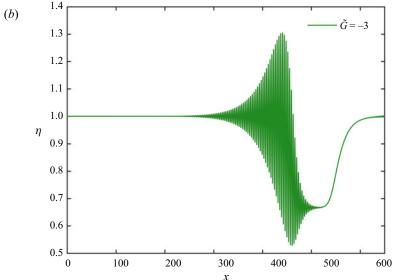


Figure 6. Evolution of η , suggesting heteroclinic trajectories between two stationary points O_1 and O_2 : (a) the sketch; (b) the numerical result at $\tilde{G}=-3$, Q=1, $\eta_{\infty}=1$ and $C=\frac{5}{6}\eta_{\infty}$.

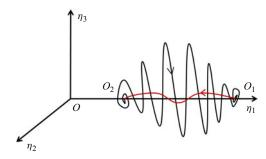


Figure 7. Heteroclinic contour of the stationary points O_1 and O_2 .

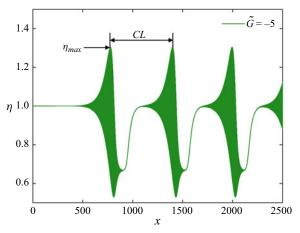


Figure 8. Quasi-periodic solution of η at $\tilde{G}=-5$, Q=1, $\eta_{\infty}=1$ and $C=\frac{5}{6}$.

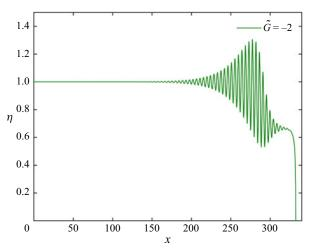


Figure 9. Evolution of η at $\tilde{G} = -2$, Q = 1, $\eta_{\infty} = 1$ and $C = \frac{5}{6}$.

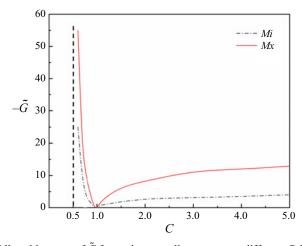


Figure 10. Allowable range of \tilde{G} for stationary solitary waves at different C. Here, $\eta_{\infty}=1$.

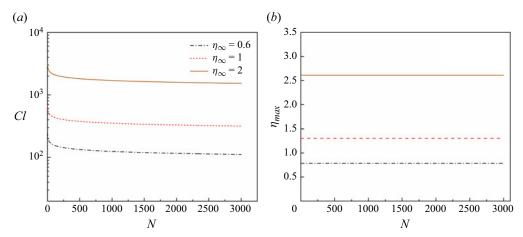


Figure 11. Variations of (a) cycle length and (b) η_{max} in 3000 cycles at $\tilde{G} = -5$, Q = 1, $\eta_{\infty} = 1$ and $C = \frac{5}{2} \eta_{\infty}$.

However, we do not find any other structures of solitary waves that appeared in the KS equation, such as the homoclinic trajectory and the heteroclinic trajectory between a stationary point and a limit cycle (Chang & Demekhin 2002). The reason may be related to the nonlinearity of the disturbance. The KS equation describes the weak nonlinear instability near the equilibrium position $\eta=1$ with a disturbance amplitude of $|\varpi\eta'|\ll 1$. However, the amplitude of the disturbance reaches O(1) in this paper. The strong nonlinearity may lead to rapid and sustained growth of disturbances. In our computation, disturbances that continuously grow near an equilibrium point, if not promptly attracted by another equilibrium point, are prone to persistent divergence, ultimately leading to film rupture. Therefore, steady-state solitary waves are most likely to be found in the heteroclinic orbits between two equilibrium points.

3.3.2. Periodic waves

For periodic waves, we begin by conducting a linear stability analysis as (3.1). Substituting (3.1) into (2.31) and considering $|A| \ll 1$, we can determine that a steady-state solution exists at

$$C = 1, \quad k^2 = -\tilde{G}.$$
 (3.22*a,b*)

Despite the linear nature of the aforementioned analysis, numerical simulations demonstrate that these results remain qualitatively valid even at |A| = 0.5.

We examine the evolution of a periodic wave with the initial condition $\eta|_{t=0} = 1 + A \sin x$. The results show that although nonlinearity is significant when A is large, the distributions of η still resemble the sine function (see figure 12).

However, the amplitude A varies with time t. Figure 13 illustrates that the amplitude increases at $\tilde{G} = -1.1$, but decreases at $\tilde{G} = -1.0005$. Therefore, a steady-state solution may exist when \tilde{G} falls between these two values.

Additionally, we find other wave patterns for steady-state periodic waves. Figure 14 illustrates one such pattern, where the curves are observed in a stationary coordinate system. The wave speed of these periodic waves is C = 0.76 and the period is T = 8.56.

Further calculations indicate that the evolutions of periodic waves are sensitive to the initial conditions (including wave number, amplitude, superposition of multiple waves,

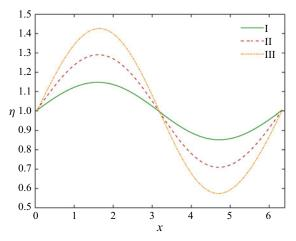


Figure 12. Distributions of η for periodic waves at t = 30: (I) $\tilde{G} = -1$, C = 1.009; (II) $\tilde{G} = -1.001$, C = 1.033; (III) $\tilde{G} = -1$, C = 1.085. At initial time, $\eta|_{t=0} = 1 + A \sin x$, while A = 0.15, 0.3 and 0.5 for the three respective cases.

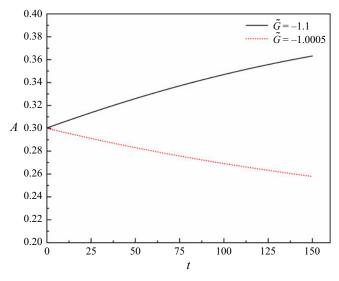


Figure 13. Variation of amplitude A with time t. The initial condition is $\eta|_{t=0} = 1 + 0.3 \sin x$.

etc.) as well as the parameter \tilde{G} . In some cases, the amplitude of the disturbance may continue to increase, thus the film thickness becomes very thin in some places, tending towards film rupture (for example, when $\tilde{G}=-10$ and $\eta|_{t=0}=1+0.3\sin x$). We will conduct a detailed study on this in our subsequent work to determine the parameter ranges for the existence of various patterns of steady-state periodic waves, and further assess the parameter conditions for film rupture.

4. Energy analysis

To analyse the evolution of disturbances from an energy perspective, we use $h = \eta - 1$ to represent the deviation of the liquid surface from its equilibrium position, and perform a

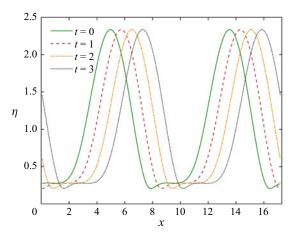


Figure 14. Another pattern of steady-state periodic wave at $\tilde{G} = -2$.

Fourier expansion on it,

$$h = \sum_{n=1}^{\infty} \left[A_n(t) \cos(nkx) + B_n(t) \sin(nkx) \right]. \tag{4.1}$$

We set C = 1 in (2.31), meaning that we observe in a reference frame moving at a speed of 1, then (2.31) can be rewritten as

$$\frac{\partial h}{\partial t} + h \frac{\partial h}{\partial x} - \tilde{G} \frac{\partial}{\partial x} \left((1+h)^3 \frac{\partial h}{\partial x} \right) + Q \frac{\partial}{\partial x} \left((1+h)^3 \frac{\partial^3 h}{\partial x^3} \right) = 0. \tag{4.2}$$

Multiplying (4.2) by h and integrating over a wavelength range yields

$$\frac{\partial}{\partial t} \int_{-\pi/k}^{\pi/k} \left(\frac{1}{2} h^2 \right) \cdot dx = -\int_{-\pi/k}^{\pi/k} \left(h^2 \frac{\partial h}{\partial x} + h \frac{\partial}{\partial x} \left((1+h)^3 \left(Q \frac{\partial^3 h}{\partial x^3} - \tilde{G} \frac{\partial h}{\partial x} \right) \right) \right) \cdot dx. \tag{4.3}$$

By performing integration by parts and using the periodic conditions, we can obtain

$$\frac{\partial}{\partial t} \int_{-\pi/k}^{\pi/k} \left(\frac{1}{2}h^2\right) \cdot dx = \int_{-\pi/k}^{\pi/k} (1+h)^3 \left(Q \frac{\partial h}{\partial x} \frac{\partial^3 h}{\partial x^3} - \tilde{G} \left(\frac{\partial h}{\partial x}\right)^2\right) \cdot dx = P_1 + P_2,$$
(4.4)

where

$$P_1 = Q \int_{-\pi/k}^{\pi/k} (1+h)^3 \left(\frac{\partial h}{\partial x} \frac{\partial^3 h}{\partial x^3}\right) \cdot dx_2, \tag{4.5}$$

$$P_2 = -\tilde{G} \int_{-\pi/k}^{\pi/k} (1+h)^3 \left(\frac{\partial h}{\partial x}\right)^2 \cdot dx, \tag{4.6}$$

representing the contributions of surface tension and gravity to the energy of the disturbance, respectively. We only consider the case $1 + h = \eta > 0$, where the liquid film does not rupture.

For P_2 , as $(\partial h/\partial x)^2 \ge 0$, the sign of P_2 is entirely dependent on \tilde{G} . Thus, when $\tilde{G} > 0(\tilde{G} < 0)$, gravity causes the disturbance to decay (grow).

For P_1 , if $|h| \ll 1$, meaning in the case of small disturbances, then

$$P_1 \approx Q \int_{-\pi/k}^{\pi/k} \left(\frac{\partial h}{\partial x} \frac{\partial^3 h}{\partial x^3} \right) \cdot \mathrm{d}x_2 = -Q \int_{-\pi/k}^{\pi/k} \left(\frac{\partial^2 h}{\partial x^2} \right)^2 \cdot \mathrm{d}x_2 < 0. \tag{4.7}$$

If the disturbance is a monochromatic wave $h = A_1(t) \cos(kx)$, then

$$P_1 = -QA_1^2 k^4 \int_{-\pi/k}^{\pi/k} (1+h)^3 \sin^2 kx \cdot dx_2 < 0.$$
 (4.8)

Therefore, in both of these scenarios, surface tension must cause the disturbance to decay. For more general cases, it is not possible to directly determine the sign of P_1 . Our calculations do not find situations where the surface tension causes the disturbance to grow.

In summary, in the small-Reynolds-number regime studied in this paper, the only source of energy that can contribute to the growth of disturbances is gravity, and in this case, the liquid film must be positioned below a horizontal plate.

5. Numerical simulation

To compare with our findings, we perform a numerical simulation for the gas-liquid two-phase flow using the software Fluent, as presented in figure 15. The liquid (corn oil) film is sheared by an incompressible gas (air) flow. The system is assumed to be two-dimensional. All parameters are listed in table 1. We employ the PISO (pressure-implicit with splitting of operators) scheme to solve the flow equations, and use the VoF (volume of fluid) method for tracking moving interfaces. In figure 15(a), the top and bottom boundaries are solid walls, while the left and right sides employ periodic boundary conditions. In the horizontal direction, 3000 grids are used, while in the vertical direction, we set 38 grids for the gas section and 20 grids for the liquid section.

The simulation results show that the evolution process of the liquid film is sensitive to initial disturbances and the flow is unsteady. In figure 15(b-d), we display the evolution within a certain region at three different times. We can see a small disturbance at t=1.13 s. The amplitude increases at t=2.79 s and the long-wave approximation is satisfied. Additionally, the relative variation of the film thickness exceeds 30% when t=3.79 s. These results are qualitatively consistent with the theoretical analysis in figures 12 and 14, as well as the experimental finding presented in figure 2.

6. Conclusion

The current study focuses on investigating the nonlinear dynamics of a sheared liquid film on a horizontal plate using theoretical and numerical methods. Due to the low Reynolds number, the flow is primarily governed by surface tension while inertial forces playing a much smaller role. By applying the long-wave theory, we derive the governing equation for film thickness, and we employ finite difference schemes in our numerical simulations. The effects of gravity and surface tension on disturbances are examined, measured by two dimensionless parameters \tilde{G} and Q, respectively. The evolutions of solitary and periodic waves are presented. While the shear stress on the surface drives the film flow, the magnitude and direction of gravity are still crucial for the instability.

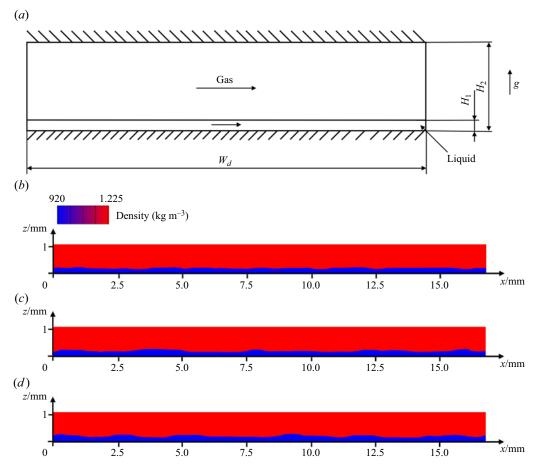


Figure 15. Numerical simulation of the gas–liquid two-phase flow: (a) the schematic and the evolution of the liquid film at (b) t = 1.13 s, (c) t = 2.79 s and (d) t = 3.79 s.

	Dimensional parameter			Dimensionless parameter	
H_1	$2 \times 10^{-4} \text{ m}$ $3 \times 10^{-2} \text{ m}$	$\frac{g}{\sigma}$	$\begin{array}{c} 3\times10^{-2}~\text{m s}^{-1} \\ 9.81~\text{m s}^{-2} \\ 3.2\times10^{-2}~\text{N m}^{-1} \\ 1.225~\text{kg m}^{-2} \end{array}$	S Ca	0.121 2.832 0.043 -0.264

Table 1. Parameters in the numerical simulation for the gas-liquid two-phase flow.

When effects of gravity and surface tension are neglected ($\tilde{G}=Q=0$), the governing equation simplifies to the Burgers equation. In this case, singularities may occur at certain points within a finite time. However, by increasing the surface tension, disturbances can be suppressed, preventing the occurrence of singularities. Additionally, disturbances decay more rapidly at higher wavenumbers. When the direction of gravity is opposite to the wall-normal direction ($\tilde{G}>0$), the perturbation is stabilized by gravity.

In contrast, when the direction of gravity aligns with the wall-normal direction ($\tilde{G} < 0$), gravity becomes destabilizing. Therefore, stationary travelling waves can exist when the effects of gravity and surface tension reach equilibrium. In the case of weakly nonlinearity, the Kuramoto-Sivashinsky equation is derived. For the steady-state solution of solitary waves, we find two stationary points, both of which are unstable. When \tilde{G} falls within an appropriate range, quasi-periodic oscillations occur between these two points, suggesting the presence of heteroclinic trajectories. However, if \tilde{G} exceeds the permissible range, the liquid film will break in some places. The precise boundaries of \tilde{G} depend on the initial disturbance. The evolutions of periodic waves are sensitive to \tilde{G} and initial disturbances, including wave number, amplitude, superposition of multiple waves, etc. Two patterns of the steady-state periodic waves are presented, one of which resembles a sine function even when nonlinearity is significant.

Supplementary movie. Supplementary movie is available at https://doi.org/10.1017/jfm.2024.895.

Funding. This work has been supported by the National Natural Science Foundation of China (No. 12372247) and Ningbo Municipality Key Research and Development Program (No. 2022Z213).

Declaration of interests. The authors report no conflict of interest.

Author ORCIDs.

Kai-Xin Hu https://orcid.org/0000-0001-7877-3386.

Author contributions. K.-X.H. made substantial contributions to the conception of the work, wrote the paper for important intellectual content and approved the final version to be published. He is accountable for all aspects of the work in ensuring that questions related to the accuracy or integrity of any part of the work are appropriately investigated and resolved. K.D. made contributions to the numerical computation and validation. Q.-S.C. provided editing and writing assistance.

Appendix A. Finite difference schemes for solitary waves

In the finite difference calculation of (2.31), the temporal direction only has a first-order derivative, so we adopt a simple first-order accuracy scheme. In the calculation, reducing the time step can improve the time accuracy without affecting the computational stability. However, in the spatial direction, there are derivatives from first to fourth orders. Meanwhile, reducing the space step may lead to divergence in the calculation, thus a higher-order accuracy scheme is used. We adopt the following central difference schemes that are fourth-order accurate in the spatial direction:

$$\left(\frac{\partial \eta}{\partial x}\right)_{j}^{n} = \frac{-\eta_{j+2}^{n} + 8\eta_{j+1}^{n} - 8\eta_{j-1}^{n} + \eta_{j-2}^{n}}{12\Delta x} + O(\Delta x^{4}),\tag{A1}$$

$$\left(\frac{\partial^2 \eta}{\partial x^2}\right)_j^n = \frac{-\eta_{j+2}^n + 16\eta_{j+1}^n - 30\eta_j^n + 16\eta_{j-1}^n - \eta_{j-2}^n}{12(\Delta x)^2} + O(\Delta x^4),\tag{A2}$$

$$\left(\frac{\partial^3 \eta}{\partial x^3}\right)_j^n = \frac{-\eta_{j+3}^n + 8\eta_{j+2}^n - 13\eta_{j+1}^n + 13\eta_{j-1}^n - 8\eta_{j-2}^n + \eta_{j-3}^n}{8(\Delta x)^3} + O(\Delta x^4),$$
(A3)

$$\left(\frac{\partial^{3} \eta}{\partial x^{3}}\right)_{j}^{n} = \frac{-\eta_{j+3}^{n} + 8\eta_{j+2}^{n} - 13\eta_{j+1}^{n} + 13\eta_{j-1}^{n} - 8\eta_{j-2}^{n} + \eta_{j-3}^{n}}{8(\Delta x)^{3}} + O(\Delta x^{4}), \quad (A3)$$

$$\left(\frac{\partial^{4} \eta}{\partial x^{4}}\right)_{j}^{n} = \frac{-\eta_{j+3}^{n} + 12\eta_{j+2}^{n} - 39\eta_{j+1}^{n} + 56\eta_{j}^{n} - 39\eta_{j-1}^{n} + 12\eta_{j-2}^{n} - \eta_{j-3}^{n}}{6(\Delta x)^{4}} + O(\Delta x^{4}). \quad (A4)$$

The superscript n = 1-M and subscript j = 1-N represent the grid numbers in the temporal and spatial directions, respectively. Meanwhile, we employ the following first-order accurate explicit difference scheme in the temporal direction:

$$\eta_{j}^{n+1} = \eta_{j}^{n} - \Delta t \begin{bmatrix} (\eta_{j}^{n} - C) \left(\frac{\partial \eta}{\partial x}\right)_{j}^{n} - \tilde{G} \left((\eta_{j}^{n})^{3} \left(\frac{\partial^{2} \eta}{\partial x^{2}}\right)_{j}^{n} + 3(\eta_{j}^{n})^{2} \left(\left(\frac{\partial \eta}{\partial x}\right)_{j}^{n}\right)^{2} \right) \\ + Q \left((\eta_{j}^{n})^{3} \left(\frac{\partial^{4} \eta}{\partial x^{4}}\right)_{j}^{n} + 3(\eta_{j}^{n})^{2} \left(\frac{\partial \eta}{\partial x}\right)_{j}^{n} \left(\frac{\partial^{3} \eta}{\partial x^{3}}\right)_{j}^{n} \right) \end{bmatrix}. \tag{A5}$$

The difference schemes for boundary conditions are given as follows.

At the left boundary, it can be seen from (A1)–(A4) that we need to provide the schemes at j=1,2 for $(\partial \eta/\partial x)^n_j$ and $(\partial^2 \eta/\partial x^2)^n_j$, and the schemes at j=1-3 for $(\partial^3 \eta/\partial x^3)^n_j$ and $(\partial^4 \eta/\partial x^4)^n_j$. Therefore, we adopt the following second-order accurate difference schemes for $(\partial \eta/\partial x)^n_j$ and $(\partial^2 \eta/\partial x^2)^n_j$:

$$\left(\frac{\partial \eta}{\partial x}\right)_1^n = \frac{-3\eta_1^n + 4\eta_2^n - \eta_3^n}{2\Delta x} + O(\Delta x^2),\tag{A6a}$$

$$\left(\frac{\partial \eta}{\partial x}\right)_2^n = \frac{\eta_3^n - \eta_1^n}{2\Delta x} + O(\Delta x^2),\tag{A6b}$$

$$\left(\frac{\partial^2 \eta}{\partial x^2}\right)_1^n = \frac{2\eta_1^n - 5\eta_2^n + 4\eta_3^n - \eta_4^n}{(\Delta x)^2} + O(\Delta x^2),\tag{A7a}$$

$$\left(\frac{\partial^2 \eta}{\partial x^2}\right)_2^n = \frac{\eta_3^n - 2\eta_2^n + \eta_1^n}{(\Delta x)^2} + O(\Delta x^2). \tag{A7b}$$

For $(\partial^3 \eta/\partial x^3)_i^n$ and $(\partial^4 \eta/\partial x^4)_i^n$, the second-order accurate difference schemes are given as

$$\left(\frac{\partial^3 \eta}{\partial x^3}\right)_1^n = \frac{-2.5\eta_1^n + 9\eta_2^n - 12\eta_3^n + 7\eta_4^n - 1.5\eta_5^n}{(\Delta x)^3} + O(\Delta x^2),\tag{A8a}$$

$$\left(\frac{\partial^3 \eta}{\partial x^3}\right)_2^n = \frac{-1.5\eta_1^n + 5\eta_2^n - 6\eta_3^n + 3\eta_4^n - 0.5\eta_5^n}{(\Delta x)^3} + O(\Delta x^2),\tag{A8b}$$

$$\left(\frac{\partial^3 \eta}{\partial x^3}\right)_3^n = \frac{-0.5\eta_1^n + \eta_2^n - \eta_4^n + 0.5\eta_5^n}{(\Delta x)^3} + O(\Delta x^2),\tag{A8c}$$

$$\left(\frac{\partial^4 \eta}{\partial x^4}\right)_1^n = \frac{3\eta_1^n - 14\eta_2^n + 26\eta_3^n - 24\eta_4^n + 11\eta_5^n - 2\eta_6^n}{(\Delta x)^4} + O(\Delta x^2),\tag{A9a}$$

$$\left(\frac{\partial^4 \eta}{\partial x^4}\right)_2^n = \frac{2\eta_1^n - 9\eta_2^n + 16\eta_3^n - 14\eta_4^n + 6\eta_5^n - \eta_6^n}{(\Delta x)^4} + O(\Delta x^2),\tag{A9b}$$

$$\left(\frac{\partial^4 \eta}{\partial x^4}\right)_3^n = \frac{\eta_1^n - 4\eta_2^n + 6\eta_3^n - 4\eta_4^n + \eta_5^n}{(\Delta x)^4} + O(\Delta x^2). \tag{A9c}$$

$$\left(\frac{\partial \eta}{\partial x}\right)^n = \frac{3\eta_N^n - 4\eta_{N-1}^n + \eta_{N-2}^n}{2\Delta x} + O(\Delta x^2),\tag{A10a}$$

$$\left(\frac{\partial \eta}{\partial x}\right)_{N=1}^{n} = \frac{\eta_{N}^{n} - \eta_{N-2}^{n}}{2\Delta x} + O(\Delta x^{2}),\tag{A10b}$$

$$\left(\frac{\partial^2 \eta}{\partial x^2}\right)_N^n = \frac{2\eta_N^n - 5\eta_{N-1}^n + 4\eta_{N-2}^n - \eta_{N-3}^n}{(\Delta x)^2} + O(\Delta x^2),\tag{A11a}$$

$$\left(\frac{\partial^2 \eta}{\partial x^2}\right)_{N-1}^n = \frac{\eta_N^n - 2\eta_{N-1}^n + \eta_{N-2}^n}{(\Delta x)^2} + O(\Delta x^2),\tag{A11b}$$

$$\left(\frac{\partial^3 \eta}{\partial x^3}\right)_N^n = -\frac{-2.5\eta_N^n + 9\eta_{N-1}^n - 12\eta_{N-2}^n + 7\eta_{N-3}^n - 1.5\eta_{N-4}^n}{\left(\Delta x\right)^3} + O(\Delta x^2), \quad (A12a)$$

$$\left(\frac{\partial^3 \eta}{\partial x^3}\right)_{N-1}^n = -\frac{-1.5\eta_N^n + 5\eta_{N-1}^n - 6\eta_{N-2}^n + 3\eta_{N-3}^n - 0.5\eta_{N-4}^n}{(\Delta x)^3} + O(\Delta x^2), \quad (A12b)$$

$$\left(\frac{\partial^3 \eta}{\partial x^3}\right)_{N-2}^n = -\frac{-0.5\eta_N^n + \eta_{N-1}^n - \eta_{N-3}^n + 0.5\eta_{N-4}^n}{(\Delta x)^3} + O(\Delta x^2),\tag{A12c}$$

$$\left(\frac{\partial^4 \eta}{\partial x^4}\right)_N^n = \frac{3\eta_N^n - 14\eta_{N-1}^n + 26\eta_{N-2}^n - 24\eta_{N-3}^n + 11\eta_{N-4}^n - 2\eta_{N-5}^n}{(\Delta x)^4} + O(\Delta x^2),\tag{A13a}$$

$$\left(\frac{\partial^4 \eta}{\partial x^4}\right)_{N-1}^n = \frac{2\eta_N^n - 9\eta_{N-1}^n + 16\eta_{N-2}^n - 14\eta_{N-3}^n + 6\eta_{N-4}^n - \eta_{N-5}^n}{(\Delta x)^4} + O(\Delta x^2),\tag{A13b}$$

$$\left(\frac{\partial^4 \eta}{\partial x^4}\right)_{N-2}^n = \frac{\eta_N^n - 4\eta_{N-1}^n + 6\eta_{N-2}^n - 4\eta_{N-3}^n + \eta_{N-4}^n}{(\Delta x)^4} + O(\Delta x^2). \tag{A13}c$$

Appendix B. Finite difference schemes for periodic solutions

The schemes of boundary condition for periodic solutions can be derived using a fourth-order accurate central difference scheme consistent with Appendix A. This approach takes advantage of periodicity $\eta_i = \eta_{N+i}$. The results are presented as follows:

$$\left(\frac{\partial \eta}{\partial x}\right)_{1}^{n} = \frac{-\eta_{3}^{n} + 8\eta_{2}^{n} - 8\eta_{N}^{n} + \eta_{N-1}^{n}}{12\Delta x} + O(\Delta x^{4}),\tag{B1}a$$

$$\left(\frac{\partial \eta}{\partial x}\right)_2^n = \frac{-\eta_4^n + 8\eta_3^n - 8\eta_1^n + \eta_N^n}{12\Delta x} + O(\Delta x^4),\tag{B1b}$$

$$\left(\frac{\partial^2 \eta}{\partial x^2}\right)_1^n = \frac{-\eta_3^n + 16\eta_2^n - 30\eta_1^n + 16\eta_N^n - \eta_{N-1}^n}{12(\Delta x)^2} + O(\Delta x^4),\tag{B2a}$$

$$\left(\frac{\partial^2 \eta}{\partial x^2}\right)_2^n = \frac{-\eta_4^n + 16\eta_3^n - 30\eta_2^n + 16\eta_1^n - \eta_N^n}{12(\Delta x)^2} + O(\Delta x^4),\tag{B2b}$$

K.-X. Hu, K. Du and Q.-S. Chen

$$\left(\frac{\partial^3 \eta}{\partial x^3}\right)_1^n = \frac{-\eta_4^n + 8\eta_3^n - 13\eta_2^n + 13\eta_N^n - 8\eta_{N-1}^n + \eta_{N-2}^n}{8(\Delta x)^3} + O(\Delta x^4),\tag{B3a}$$

$$\left(\frac{\partial^3 \eta}{\partial x^3}\right)_2^n = \frac{-\eta_5^n + 8\eta_4^n - 13\eta_3^n + 13\eta_1^n - 8\eta_N^n + \eta_{N-1}^n}{8(\Delta x)^3} + O(\Delta x^4),\tag{B3b}$$

$$\left(\frac{\partial^3 \eta}{\partial x^3}\right)_3^n = \frac{-\eta_6^n + 8\eta_5^n - 13\eta_4^n + 13\eta_2^n - 8\eta_1^n + \eta_N^n}{8(\Delta x)^3} + O(\Delta x^4),\tag{B3}c)$$

$$\left(\frac{\partial^4 \eta}{\partial x^4}\right)_1^n = \frac{-\eta_4^n + 12\eta_3^n - 39\eta_2^n + 56\eta_1^n - 39\eta_N^n + 12\eta_{N-1}^n - \eta_{N-2}^n}{6(\Delta x)^4} + O(\Delta x^4), \quad (B4a)$$

$$\left(\frac{\partial^4 \eta}{\partial x^4}\right)_2^n = \frac{-\eta_5^n + 12\eta_4^n - 39\eta_3^n + 56\eta_2^n - 39\eta_1^n + 12\eta_N^n - \eta_{N-1}^n}{6(\Delta x)^4} + O(\Delta x^4), \quad (B4b)$$

$$\left(\frac{\partial^4 \eta}{\partial x^4}\right)_3^n = \frac{-\eta_6^n + 12\eta_5^n - 39\eta_4^n + 56\eta_3^n - 39\eta_2^n + 12\eta_1^n - \eta_N^n}{6(\Delta x)^4} + O(\Delta x^4),$$
(B4c)

$$\left(\frac{\partial \eta}{\partial x}\right)_{N}^{n} = \frac{-\eta_{2}^{n} + 8\eta_{1}^{n} - 8\eta_{N-1}^{n} + \eta_{N-2}^{n}}{12\Delta x} + O(\Delta x^{4}),\tag{B5a}$$

$$\left(\frac{\partial \eta}{\partial x}\right)_{N-1}^{n} = \frac{-\eta_{1}^{n} + 8\eta_{N}^{n} - 8\eta_{N-2}^{n} + \eta_{N-3}^{n}}{12\Delta x} + O(\Delta x^{4}),\tag{B5b}$$

$$\left(\frac{\partial^2 \eta}{\partial x^2}\right)_N^n = \frac{-\eta_2^n + 16\eta_1^n - 30\eta_N^n + 16\eta_{N-1}^n - \eta_{N-2}^n}{12(\Delta x)^2} + O(\Delta x^4),\tag{B6a}$$

$$\left(\frac{\partial^2 \eta}{\partial x^2}\right)_{N-1}^n = \frac{-\eta_1^n + 16\eta_N^n - 30\eta_{N-1}^n + 16\eta_{N-2}^n - \eta_{N-3}^n}{12(\Delta x)^2} + O(\Delta x^4),\tag{B6b}$$

$$\left(\frac{\partial^3 \eta}{\partial x^3}\right)_N^n = \frac{-\eta_3^n + 8\eta_2^n - 13\eta_1^n + 13\eta_{N-1}^n - 8\eta_{N-2}^n + \eta_{N-3}^n}{8(\Delta x)^3} + O(\Delta x^4), \tag{B7a}$$

$$\left(\frac{\partial^3 \eta}{\partial x^3}\right)_{N-1}^n = \frac{-\eta_2^n + 8\eta_1^n - 13\eta_N^n + 13\eta_{N-2}^n - 8\eta_{N-3}^n + \eta_{N-4}^n}{8(\Delta x)^3} + O(\Delta x^4), \quad (B7b)$$

$$\left(\frac{\partial^3 \eta}{\partial x^3}\right)_{N-2}^n = \frac{-\eta_1^n + 8\eta_N^n - 13\eta_{N-1}^n + 13\eta_{N-3}^n - 8\eta_{N-4}^n + \eta_{N-5}^n}{8(\Delta x)^3} + O(\Delta x^4), \quad (B7c)$$

$$\left(\frac{\partial^4 \eta}{\partial x^4}\right)_N^n = \frac{-\eta_3^n + 12\eta_2^n - 39\eta_1^n + 56\eta_N^n - 39\eta_{N-1}^n + 12\eta_{N-2}^n - \eta_{N-3}^n}{6(\Delta x)^4} + O(\Delta x^4),\tag{B8a}$$

 $\left(\frac{\partial^4 \eta}{\partial x^4}\right)_{N-1}^n = \frac{-\eta_2^n + 12\eta_1^n - 39\eta_N^n + 56\eta_{N-1}^n - 39\eta_{N-2}^n + 12\eta_{N-3}^n - \eta_{N-4}^n}{6(\Delta x)^4} + O(\Delta x^4),\tag{B8b}$

$$\left(\frac{\partial^4 \eta}{\partial x^4}\right)_{N-2}^n = \frac{-\eta_1^n + 12\eta_N^n - 39\eta_{N-1}^n + 56\eta_{N-2}^n - 39\eta_{N-3}^n + 12\eta_{N-4}^n - \eta_{N-5}^n}{6(\Delta x)^4} + O(\Delta x^4).$$
(B8c)

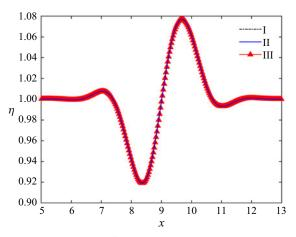


Figure 16. Distribution of η at Q=1, C=1, $\tilde{G}=-0.5$ and t=0.003 for a solitary wave: (I) the space step $\Delta x=0.06$ and the time step $\Delta t=3\times 10^{-7}$; (II) $\Delta x=0.04$ and $\Delta t=10^{-7}$; (III) $\Delta x=0.03$ and $\Delta t=10^{-8}$.

Appendix C. The validation of grid convergence

We examine the evolution of η at Q=1, C=1 and $\tilde{G}=-0.5$ for a solitary wave. The initial conditions are the same as those in figure 3(a). The distribution of η at t=0.03 is presented in figure 16. The computation results are the same for different grids.

Appendix D. Numerical integration method

The first-order accurate difference scheme is adopted for the initial position,

$$\eta_2'' = \eta_1'' + \eta_1''' \cdot \Delta x. \tag{D1}$$

For other positions, we use the following second-order accurate difference scheme:

$$\eta_i'' = \eta_{i-1}'' + \frac{(3\eta_{i-1}''' - \eta_{i-2}''')}{2} \Delta x + O(\Delta x^2), \tag{D2a}$$

$$\eta_i' = \eta_{i-1}' + \frac{(\eta_{i-1}'' + \eta_i'')}{2} \Delta x + O(\Delta x^2),$$
 (D2b)

$$\eta_i = \eta_{i-1} + \frac{(\eta'_{i-1} + \eta'_i)}{2} \Delta x + O(\Delta x^2),$$
(D2c)

$$\eta_i''' = \frac{(\eta_\infty - C)^2 - (\eta_i - C)^2}{2\eta_i^3} + \tilde{G}\eta_i' + O(\Delta x^2).$$
 (D2d)

REFERENCES

ACHARYA, S. & KANANI, Y. 2017 Advances in film cooling heat transfer. In *Advances in Heat Transfer*. Elsevier

AKTERSHEV, S.P. & ALEKSEENKO, S.V. 2005 Influence of condensation on the stability of a liquid film moving under the effect of gravity and turbulent vapor flow. *Intl J. Heat Mass Transfer* **48** (6), 1039–1052. BLOSSEY, R. 2012 *Thin Liquid Films: Dewetting and Polymer Flow.* Springer Science & Business Media. CHANDRASEKHAR, S. 2013 *Hydrodynamic and Hydromagnetic Stability*. Courier Corporation. CHANG, H.C. 1994 Wave evolution on a falling film. *Annu. Rev. Fluid Mech.* **26** (1), 103–136. CHANG, H.C. & DEMEKHIN, E.A. 2002 *Complex Wave Dynamics on Thin Films.* Springer.

K.-X. Hu, K. Du and Q.-S. Chen

- CHANG, H.C., DEMEKHIN, E.A. & KOPELEVICH, D.I. 1993 Nonlinear evolution of waves on a vertically falling film. *J. Fluid Mech.* **250**, 433–480.
- CHOUDHURY, A. & SAMANTA, A. 2023 Thermocapillary instability for a shear-imposed falling film. Phys. Rev. Fluids 8 (9), 094006.
- CRASTER, R.V. & MATAR, O.K. 2009 Dynamics and stability of thin liquid films. *Rev. Mod. Phys.* 81 (3), 1131–1198.
- FRANK, A.M. 2006 Shear driven solitary waves on a liquid film. Phys. Rev. E 74 (6), 065301.
- Frank, A.M. 2008 Numerical simulation of gas driven waves in a liquid film. Phys. Fluids 20 (12), 122102.
- HIROKAWA, T., OHTA, H. & KABOV, O.A. 2015 Experimental investigation on behaviors and heat transfer in shear-driven liquid film flow. *Interfacial Phenom.* H 3 (3), 303–317.
- HOSSAIN, M.M., GHOSH, S. & BEHERA, H. 2022 Linear instability of a surfactant-laden shear imposed falling film over an inclined porous bed. *Phys. Fluids* **34** (8), 084111.
- JENKS, J. & NARAYANAN, V. 2008 Effect of channel geometry variations on the performance of a constrained microscale-film ammonia-water bubble absorber. J. Heat Transfer 130 (11), 112402.
- JURMAN, L.A. & MCCREADY, M.J. 1989 Study of waves on thin liquid films sheared by turbulent gas flows. Phys. Fluids 1 (3), 522–536.
- KABOV, O.A., KUZNETSOV, V.V. & LEGROS, J.C. 2004 Heat transfer and film dynamic in shear-driven liquid film cooling system of microelectronic equipment. In *International Conference on Nanochannels*, *Microchannels*, and *Minichannels*, 687–694. ASME.
- KADAM, Y., PATIBANDLA, R. & ROY, A. 2023 Wind-generated waves on a water layer of finite depth. J. Fluid Mech. 967, A12.
- KALLIADASIS, S., RUYER-QUIL, C., SCHEID, B. & VELARDE, M.G. 2011 Falling Liquid Films. Springer Science & Business Media.
- MIESEN, R. & BOERSMA, B.J. 1995 Hydrodynamic stability of a sheared liquid film. *J. Fluid Mech.* **301**, 175–202.
- MILADINOVA, S., SLAVTCHEV, S., LEBON, G. & LEGROS, J.C. 2002 Long-wave instabilities of non-uniformly heated falling films. *J. Fluid Mech.* **453**, 153–175.
- MOHAMED, O.A., DALLASTON, M.C. & BIANCOFIORE, L. 2021 Spatiotemporal evolution of evaporating liquid films sheared by a gas. *Phys. Rev. Fluids* 6 (11), 114002.
- MUKHOPADHYAY, S. & MUKHOPADHYAY, A. 2021 Thermocapillary instability and wave formation on a viscous film flowing down an inclined plane with linear temperature variation: effect of odd viscosity. *Phys. Fluids* **33** (3), 034110.
- O NARAIGH, L., SPELT, P.D.M. & SHAW, S.J. 2013 Absolute linear instability in laminar and turbulent gas—liquid two-layer channel flow. *J. Fluid Mech.* **714**, 58–94.
- Oron, A., Davis, S.H. & Bankoff, S.G. 1997 Long-scale evolution of thin liquid films. *Rev. Mod. Phys.* 69 (3), 931–980.
- ORON, A., GOTTLIEB, O. & NOVBARI, E. 2009 Numerical analysis of a weighted-residual integral boundary-layer model for nonlinear dynamics of falling liquid films. Eur. J. Mech. (B/Fluids) 28 (1), 1–36.
- ÖZGEN, S., DEGREZ, G. & SARMA, G.S.R. 1998 Two-fluid boundary layer stability. *Phys. Fluids* 10 (11), 2746–2757.
- PATNE, R., AGNON, Y. & ORON, A. 2021 Thermocapillary instabilities in a liquid layer subjected to an oblique temperature gradient. *J. Fluid Mech.* **906**, A12.
- RUYER-QUIL, C. & MANNEVILLE, P. 2000 Improved modeling of flows down inclined planes. *Eur. Phys. J.* B **15**, 357–369.
- SAMANTA, A. 2021 Instability of a shear-imposed flow down a vibrating inclined plane. *J. Fluid Mech.* **915**, A93.
- SMITH, M.K. & DAVIS, S.H. 1982 The instability of sheared liquid layers. J. Fluid Mech. 121, 187–206.
- SMITH, M.K. & DAVIS, S.H. 1983a Instabilities of dynamic thermocapillary liquid layers. Part 1. Convective instabilities. J. Fluid Mech. 132, 119–144.
- SMITH, M.K. & DAVIS, S.H. 1983b Instabilities of dynamic thermocapillary liquid layers. Part 2. Surface-wave instabilities. J. Fluid Mech. 132, 145–162.
- TOMLIN, R.J., PAPAGEORGIOU, D.T. & PAVLIOTIS, G.A. 2017 Three-dimensional wave evolution on electrified falling films. *J. Fluid Mech.* **822**, 54–79.
- TSELUIKO, D. & KALLIADASIS, S. 2011 Nonlinear waves in counter-current gas-liquid film flow. *J. Fluid Mech.* 673, 19–59.
- VELLINGIRI, R., TSELUIKO, D. & KALLIADASIS, S. 2015 Absolute and convective instabilities in counter-current gas-liquid film flows. *J. Fluid Mech.* **763**, 166–201.
- WANG, K., ZHANG, Y., GONG, S., BAI, B. & MA, W. 2017 Dynamics of a thin liquid film under shearing force and thermal influences. *Exp. Therm. Fluid Sci.* **85**, 279–286.

- WANG, Q., LI, M., XU, W., YAO, L., LIU, X., SU, D. & WANG, P. 2020 Review on liquid film flow and heat transfer characteristics outside horizontal tube falling film evaporator: CFD numerical simulation. *Intl* J. Heat Mass Transfer 163, 120440.
- ZHANG, X. & NIKOLAYEV, V.S. 2023 Physics and modeling of liquid films in pulsating heat pipes. *Phys. Rev. Fluids* **8** (8), 084002.
- ZHANG, X., WANG, S., JIANG, D. & WU, Z. 2024 Optimizing heat transfer characteristics in dry centrifugal granulation: impact of particle population trajectory and cooling strategies. Appl. Therm. Engng 236, 121923.
- ZHANG, Y., JIA, L., DANG, C. & QI, Z. 2022 Measurements of the liquid film thickness for annular flow during flow condensation in a circular tube. *Intl J. Heat Mass Transfer* 187, 122552.
- ZHENG, Z. & STONE, H.A. 2022 The influence of boundaries on gravity currents and thin films: drainage, confinement, convergence, and deformation effects. *Annu. Rev. Fluid Mech.* 54, 27–56.